

OLDENDOM GAS DIV

Phillips Australian Oil Company

SELENE-1

1 1 JUL 1983

Geoservices Final Well Report

W795 FILE REPORT

CONTENTS

GENERAL

- General Well Data
- Well Summary
- Well Location Map
- Days versus Depth Plot
- Bit Record
- Mud Record
- Daily Well Diary

PHASE REPORTS

- 36" Phase
- 26" Phase
- 17½" Phase
- 12⅓" Phase
- 8½" Phase

(Including Phase Summaries, WOB/RPM/ROP Practice Hydraulics, Casing/Cementation, Cuttings Transport, Bit Data, Casing Lists)

OVERPRESSURE

- Overpressure Summary
- Dcs Plot 1/10,000
- Dcs Plot 1/2000
- Temperature Plot
- Leak Off Test Data 9 5/8" Casing

REAL TIME PLOT

 Real Time Depth Plot (reduced to A4 size)

GEOLOGY

- 1/10,000 Lithology Plot
- Masterlog

PHILLIPS Aust. Oil Co.

SELENE # 1

Location

Lat 38 37′ 25.159" Long 148 26′ 11.357"

State: VICTORIA

Country : AUSTRALIA

District: Gippsland Bassin (offshore)

Block: VIC P18

Water depth (MSL): 254 m

Rig

Diamond M Marine Co.
Diamond M Epoch
Semi-submersible type platform
Elevation KB: 23 m above MSL

Logging

GEOSERVICES TDC ON-LINE

Total Depth

3539m

Spudded on

27 th December 1982

Reached TD on

5 th February 1982

GEOSERVICES T.D.C.

SELENE # 1

WELL SUMMARY

Selene # 1 was a vertical exploration well drilled in the North-Eastern corner of Permit VIC/P18. The exact location was on shot point 180 on seismic line GP81-91.

The permit VIC/P18 is located in the highly productive Gippsland basin. Selene # 1 was programed to penetrate the large Intra-Latrobe sand body of lower Paleocene age.

The objectives of Selene # 1 were:

- Evaluate the hydrocarbon potential of top Latrobe sand reservoir.
- Determine the geometry and reservoir potential of the lower Paleocene sand body developed within the Intra-Latrobe group.
- Determine stratigraphic facies relationship and hydrocarbon potential of th Intra-Latrobe sequence to just below the Upper-Cretaceous unconformity level.

Selene # 1 was spudded on 27/12/82 and reached TD on 5/2/83,42 drilling days.A total of 15 bits(new) were used to drill the well.No overpressure was detected.

After having logged the 8 1/2" open hole and performed RFT and CST, the well was plugged and abandoned on february 1983.

PE906320

This is an enclosure indicator page. The enclosure PE906320 is enclosed within the container PE906319 at this location in this document.

The enclosure PE906320 has the following characteristics:

ITEM_BARCODE = PE906320
CONTAINER_BARCODE = PE906319

NAME = Location Map

BASIN = GIPPSLAND PERMIT = VIC/P18

TYPE = GENERAL

SUBTYPE = PROSPECT_MAP

DESCRIPTION = Location Map showing Selene-1

REMARKS =

DATE_CREATED = 28/02/83 DATE_RECEIVED = 11/07/83

 $W_NO = W795$

WELL_NAME = SELENE-1 CONTRACTOR = GEOSERVICES

CLIENT_OP_CO = PHILLIPS AUSTRALIAN OIL COMPANY

(Inserted by DNRE - Vic Govt Mines Dept)

PE906321

This is an enclosure indicator page.

The enclosure PE906321 is enclosed within the container PE906319 at this location in this document.

The enclosure PE906321 has the following characteristics:

ITEM_BARCODE = PE906321
CONTAINER_BARCODE = PE906319

NAME = Daily Metrage Chart

BASIN = GIPPSLAND PERMIT = VIC/P18 TYPE = WELL

SUBTYPE = DIAGRAM

DESCRIPTION = Daily Metrage Chart for Selene-1

REMARKS =

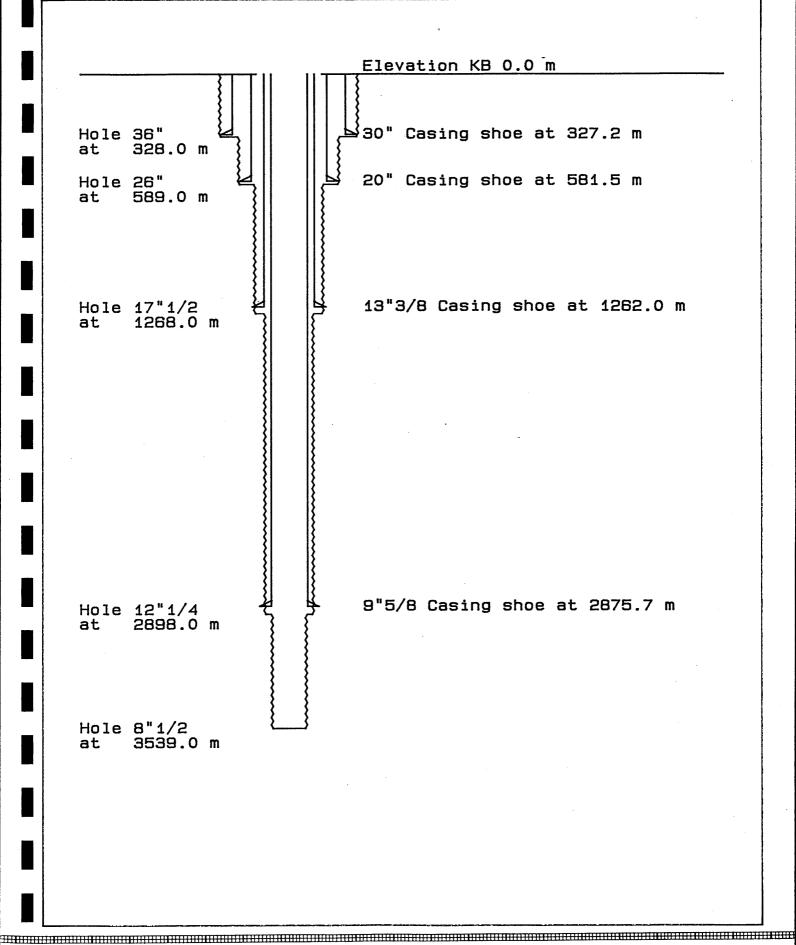
DATE_CREATED = 28/02/83 DATE_RECEIVED = 11/07/83

 $W_NO = W795$

WELL_NAME = SELENE-1
CONTRACTOR = GEOSERVICES

CLIENT_OP_CO = PHILLIPS AUSTRALIAN OIL COMPANY

(Inserted by DNRE - Vic Govt Mines Dept)



PE906322

This is an enclosure indicator page.

The enclosure PE906322 is enclosed within the container PE906319 at this location in this document.

The enclosure PE906322 has the following characteristics:

ITEM_BARCODE = PE906322
CONTAINER_BARCODE = PE906319

NAME = Bit Record BASIN = GIPPSLAND PERMIT = VIC/P18

TYPE = WELL SUBTYPE = DIAGRAM

DESCRIPTION = Bit Record Table for Selene-1

REMARKS =

DATE_CREATED = 28/02/83 DATE_RECEIVED = 11/07/83

W_NO = W795

WELL_NAME = SELENE-1
CONTRACTOR = GEOSERVICES

CLIENT_OP_CO = PHILLIPS AUSTRALIAN OIL COMPANY

(Inserted by DNRE - Vic Govt Mines Dept)

Phi:	llips A	ust	Co.				Selene									MUD REF	
*****	*****	***	* * * *	****	***	****	****	* * *	****	* * ** **	****	*****	****	*****	** ** ** **	*****	*****
							CA				INITY						
DEPTH	WEIGHT	FΥ	ΡV	ΥP	Ge	els		thk	s →pH	fil	mud	C1-	OIL	Ca++	Ttl Cos	t N	K
m	ppg							/32				\supset pp m	કૃ	ppm	dollars		
****	*****	***	****	****	* * *	****	****	* * *	****	****	****	*****	****	*****	** ** ** * *	*****	*****
					_			-				3.0000	0 0	260	40007	0 6770	0 2647
1894.0	9.30	47	15	12	2	15	7.0		10.0	8.0	2.0	13000	0.0	360	48891	0.6779	0.3647
1916.0	9.40	41	13	11	Ą	16	8.2		10.0	0.4	1.1	12000	0.0	160	54772	0.7223	0.2212
2024.0	9.40	47	14	11	4	16	7.8	-	10.0	0.4	0.9	12000	0.0	80	57752	0.7368	0.2122
2086.0	9.30	47	14	11	5	21	7.7		10.5	0.5	1.2	12000	0.0	60	62564	0.7653	0.1691
2183.0	9.40	46	11	11	4	18	8.8	1	9.5	0.1	0.4	13000	0.0	160	64662	0.6879	0.2467
2225.0	9.40	46	11	11	4	18	8.8	1	9.5	0.1	0.4	13000	0.0	160	68459	0.6879	0.2467
2403.0	9.40	47	12	11	6	22	9.1	2	9.5	0.1	0.3	15000	0.0	120	72266	0.7703	0.1394
2567.0	9.50	51	12	17	14	35	9.6	2	9.0	0.1	0.2	16000	0.0	280	72266	0.8478	0.0759
2618.0	9.40	44	11	12	8	26	9.9	2	9.0	0.1	0.3	16000	0.0	200	76847	0.7933	0.1065
2750.0	9.50	45	12	28	19	41	10.6	2	9.5	0.2	0.4	16500	0.0	160	76847	0.6519	0.3603
2886.0	9.40	38	8	14	8	20	10.0	2	9.5	0.3	0.4	16500	0.0	80	81401	0.6519	0.2402
2898.0	9.40	42	11	18	11	22	10.7	2	9.0	0.1	0.1	17000	0.0	80	81401	0.6879	0.2467
2944.0	9.00	40	10	10	2	12	7.1	1	9.0	0.1	0.6	16000	0.0	100	93801	0.6373	0.3383
3045.0	9.00	42	11	10	2	12	6.5	ī	9.0	0.1	0.7	1.7000	0.0	140	93801	0.6588	0.3123
3123.0	9.00	41	11	10	2	13	6.6	ī		0.1	0.4	18000	0.0	180	94319	0.6588	0.3123
3141.0	9.00	44	9	13	2	17	6.4	ī	9.0	0.1	0.4	17000	0.0	180	94319	0.5359	0.7073
3154.0	9.00	$\stackrel{\frown}{4}\stackrel{\frown}{4}$	11	10	2	16	6.3	ī	8.5	0.1	0.4	17000	0.0	180	95941	0.6588	0.3123
3159.0	9.00	45	11	11	2	18	6.4	1	8.5	0.1	0.7	17000	0.0	180	95941	0.6321	0.3882
	9.00	44	11	12	2	23	6.2	1	_	0.0	0.7	17000	0.0	180	98337	0.6075	0.3002
3161.0		44	12		2	23	6.3		8.5			18000		160	100514	0.6519	0.4751
3255.0	9.10			11	-			1		0.0	0.4		0.0				
3355.0	9.00	41	10	10	2	10	5.8		10.0	0.3	0.8	19000	0.0	180	100514	0.6373	0.3383
3394.0	9.00	42	14	15	2	10	5.7		10.0	0.3	0.8	19000	0.0	180	102890	0.6025	0.6303
3523.0	9.00	44	14	16	2	10	5.8	1	10.0	03	0.8	17000	0.0	1,20	102890	0.5848	0.7299

WELL DIARY

Drilling Day # 1 (27.12.82)

Spud in at 01.00hr. in 254m of seawater
Jet down to 283m with Bit # 1 SMITH DSJ 14 3/4" (3*16).

POOH with jet string.

Pick up Bit # 2 HUGHES 3AJ 26" (3*28) and 36" (3*22) Hole Opener.

RIH and jet down to 278m.

Drill ahead from 276m to 300m.

Pump 30 bbls of gel pill.

Survey at 300m,3/4 deg. deviation.

Drill ahead from 300m to 328m.

Pump 50 bbls of gel pill.

Survey at 328m,1/2 deg deviation.

Short wiper trip, no overpull.

Circulate with seawater and displace with 175 bbls of high viscous mud.

POOH and rig up to run 30" casing.

Rig up guide base plate and run in with 30" casing.

Drilling Day # 2 (28.12.82)

Continue running in 30" casing.
Fill drill pipe with seawater and circulate.
Pump 1200 bbls (capacity of casing).
Test to 3000 psi.
Cement 30" casing (shoe set at 327.2m).
Release running tool and POOH.
Wait on cement.
Pick up Bit # 3 HUGHES OSC 3J 26" (3*28) and RIH.
Drill out cement and shoe.
Drill ahead 26" hole from 328m to 464m, spotting a viscous pill every second single.
Drop survey at 464m.

Drilling Day # 3 (29.12.82)

Survey tool stuck, wire line snapped POOH to retrieve survey tool.
RIH with Bit # 3RR.
Survey at 464m,1/2 deg deviation.
Drill ahead from 464m to 589m.
Circulate to clean hole.
POOH nine stands, work on Hydril and BOP Stack.
RIH to bottom and circulate pumping sea water.
Pump high viscous slug and PCOH.
Work on BOP stack.
Rig up to run 20" casing.

Drilling Day # 4 (30.12.82)

Continue rigging up 20" casing.

Run in 20" casing (casing shoe set at 581.5m).

Land casing and test pull.

Circulate and pump 300 blls. of high viscous mud, chase with 500 blls. of sea water.

Back out running tool, POOH and land running tool.

RIH with stinger assembly.

Circulate with sea water while waiting on Solus.

Check well head with Solus camera.

Break circulation, rig up Haliburton and test lines.

Cement in 20" casing.

Flush stinger pipe with water and PCOH.

Drilling Day # 5 (31.12.82)

Work on BOP stack.

Drilling Day # 6 (1.1.83)

Work on and test BOP stack. Move stack over moonpool and latch on hydril. Pick up stack, hydril and first joint of riser. Run in with riser string.

Drilling Day # 7 (2.1.83)

Continue running in riser string.
Riser string not holding pressure, test individual joints.
Unable to hold pressure, pull out riser string and BOP stack.
Work on BOP stack.
Run back in with BOP stack and riser string.
Leak in water lines.
Pull out checking riser string and BOP stack.

Drilling Day # 8 (3.1.82)

Continue working on BOP stack.
Run in with BOP and riser string.
Unable to maintain testing pressure.
Pull out BOP stack and riser string.
Work on BOP stack.
Run in BOP stack and riser string, testing each joint to 5000 psi.
Riser leaking, pull out BOP stack and riser string.
Work on BOP stack and replace bell nipple.

Drilling Day # 9 (4.1.83)

Continue working on BOP's and bell nipple.
Run in with BOP stack and riser string testing to 5000 psi.

Drilling Day # 10 (5.1.83)

Continue to run in with BOP and riser string.

Pick up and nipple up slip joint.

Land BOP stack and inspect position with Solus camera.

Run in with HWDP and test tool.

Nipple up flowline.

Surface test BOP stack; Lower rams and Middle rams tested okay, Upper rams tested unsuccessfully.

Recheck Lower rams to check Haliburton equipment, tested okay.

"Fail Safe" valves of outer choke, inner choke and inner kill lines fail to test.

Pump high viscous pill round riser (70 bbls) and displace with seawater. Retest valves, unsuccessful.

Drilling Day # 11 (6.1.83)

POOH with test plug.

Wait on weather.

Pull up and lay down diverter.

Unlatch stack, detach tentioners and lay down slip joint.

Pull out BOP stack and riser string.

Land BOP stack on moonpool beams.

Pressure test inner kill and choke and outer kill and choke to 5000 psi. Re-position lower choke valve, modify and fabricate oil water seperators. Pressure test BOP's.

Tested upper and lower annulars to 3500 psi.

Function test BOP on both pods, good test, refill oil seperators.

Stab riser onto BOP's. Pressure test choke and kill lines.

Drilling Day # 12 (7.1.83)

Test first joint of riser, choke and kill, at 5000 psi-good test.

Run second and third joints, no test on kill line.

Tighten packing, rerun third joint, no test on kill line.

Land third joint, test first and second joints, choke okay, no test on kill.

Land second joint, test first joint to 5000 psi-good test.

Pick up second, third, forth and fifth joints-good test to 5000 psi.

Pick up sixth joint, no test on kill line.

Pull out stack.

secure stack on beams, test kill line, leak found at female stab sub between packing.

Dismantle female stab subs on choke and kill lines.

Service 17 1/2" under-reamer and surface equipment.

Rig up to run in riser.

Wait on female stab subs.

Drilling Day # 13 (8.1.83)

Install female stab in subs on upper package choke and kill lines.

Test first joint of riser.
Run in stack and riser, testing every two joints to 5000 psi.

Run in with test plug and test BOP's from surface.

Pull out test tool.

Test kelly, pump manifold, stand pipe and other surface equipment.

Drilling Day # 14 (9.18.83)

Make up BHA and RIH with Bit # 4, SMITH DSJ 14 3/4"(3*22) and 17 1/2" under-reamer.

Tag top of cement at 398m.

Drill out cement, float collar and casing shoe with seawater.

Drill into formation and perform a LOT, formation fractured at 300 psi using an EMW of 11.7 ppg.

Drill ahead from 592m reaming the hole at each connection.

Drill ahead to 747m. Drop survey 1 deg. deviation.

Drill ahead from 747m to 848m.

Drop survey at 848m, circulate for 1 hour and POOH.

Drilling Day # 15 (10.1.83)

Continue to POOH. RIH with new Bit # 5,SMITH DSJ 14 3/4" (3*22) and 17 1/2" under-reamer. Drill ahead from 848m to 1151m.

Survey at 1151m misfired.

Drill ahead from 1151m to 1179m.

Survey at 1179m,1 deg. deviation.

Drill ahead from 1179m to 1187m.

Drilling Day # 16 (11.1.83)

Continue drilling ahead to 1268.5m.

Circulate and drop survey.

POOH to 20" casing shoe.

Retrieve survey,1/4 deg. deviation.

RIH to 1268.5m and circulate for two hours prior to logging.

Pump slug and strap the pipe out of the hole.

Rig up Schlumberger.

Run Schlumberger log # GR-DIL, SLS, MSL.

Rig down Schlumberger.

RIH to recover wear bushing.

Rig up to run in 13 3/8" casing.

Drilling Day # 17 (12.1.83)

Continue running in 13 3/8" casing.

Circulate hole clean prior to cementing.

Cement 13 3/8" casing and bump plug with 1500 psi held for 10 mins.

Drilling Day # 17 (12.1.83) cont/

Back out 13 3/8" casing running tool and POOH.
RIH with 13 3/8" casing.
Lower casing hanger to the seabed.
Circulate and begin with cementation.
Displace cement and bump plug.
RIH with test plug and test BOP stack.
BOP's test successfully, POOH with test plug.
RIH with wear bushings.
Make up new BHA and RIH with Bit # 5.

Drilling Day # 18 (13.1.82)

Continue running in, tag cement at 1247m and commence with drilling out cement and float collar.

Drill formation to 1272m, make a LOT. Drill ahead from 1272m to 1478m.

Drilling Day # 19 (14.1.82)

Continue drilling ahead from 1478m to 1572m. Drop survey at 1572m,1/2 deg. deviation. Drill ahead from 1572m to 1596m. ROP slowing down, POOH at 1596m to change bit. RIH with new Bit # 6. Drill ahead from 1596m.

Drilling Day # 20 (15.1.83.)

Continue drilling ahead to 1612m, very slow ROP. POOH with Bit # 6. RIH with Bit # 7. Drill ahead from 1612m to 1758m.

Drilling Day # 21 (16.1.83.)

Continue drilling ahead to 1789m.

Pump slug,drop survey and POOH.

Retrieve survey,1/8 deg. deviation.

RIH with new Bit # 8.

On bottom and drill ahead from 1789m.

Lose mud,stop circulation and check pits.

Mud loss detected,drill ahead from 1794m.

Overpull at 1829m during connection, (375 klbs).

Circulate to free pipe.

Drill ahead from 1829m.

Overpull at 1838m during connection, (40 klbs), reamed down single.

Drill ahead from 1838m.

Overpull at 1855.5m during connection, (30 klbs).

Drill ahead to 1873m.

Drilling Day # 22 (17/1/83)

Drilling ahead from 1873m.Lost 100 psi at 1895m.Work on pump. Circulation prior to POOH.Hanging off:waiting on Union action. RIH.Drill ahead from 1907m.Lose pressure.P/up string.Lose of 35000 lbs in string weight.POOH.

Drilling Day # 23 (18/1/83)

RIH with overshot to fish BHA.POOH with fish.Lay down broken DC. Break down BHA.

RIH with bit # 9.Check each stand of DC and make up new BHA.Drilling from 1916m.

Trip gas: 0.4 % @ 1916m.

Drilling Day # 24 (19/1/83)

Drilling from 1988m.50 psi loss in pressure. Increase in torque at 2040m. Drop survey and POOH.

RIH with bit # 10.Slip and cut dead line.Resume RIH.Drilling from 2047m.Trip gas: 0.2 % @ 2047m.

Drilling Day # 25 (20/1/83)

Drilling ahead from 2055m.Loss of pressure:120 psi(total 130 psi). Decision to POOH.Check string.POOH without pumping slug.Find wash out in cracked DC.

RIH with bit # 11.Drill from 2116m. Trip gas: 0.35 % @ 2116m.

Drilling day # 26 (21/1/83)

Drilling ahead at 2137m.130 psi loss in pressure.Decision to POOH and inspect DC.

Drilling Day # 27 (22/1/83)

Make up BHA and RIH.Drilling ahead at 2215m.Trip gas: 0.4 % @ 2215m. Drilling ahead.Circulation and survey at 2367m.

Drilling Day # 28 (23/1/83)

Drilling ahead from 2370m.At 2515m, work on compensators.Drop survey at 2618m.Pump slug.POOH to change bit.

Drilling Day # 29 (25/1/83)

POOH.RIH with bit # 13.Drilling ahead at 2618m.Trip gas : 2 %. Drilling break at 2843m.Flow check.Drill last 5 feet of kelly.Circulate bottoms up from 2846m.

Drilling Day # 30 (25/1/83)

Resume drilling as cuttings showed no hydrocarbons. Drilling down to 2898m.POOH.Rig up Schlumberger.Run first log:Hanging up.POOH Schlumberger.RIH for wiper trip.Look for wash out.Start cir-culating and ream to bottom(50 ft).

Trip gas: 2 % (C1:0.85%; C2:0.03%; C3:0.005%).
Pump slug;drop survey and POOH.

Drilling Day # 31 (26/1/83)

POOH.Rig up Schlumberger.RIH Schlumberger.
Schlumberger logging consist of:DIL,SLS,GR/LDL,CNL/HDT.
Side wall coring: 51 Shots;recovered: 51(100%).
Rig down Schlumberger.Make up 9 5/8 casing hanger and running tools.
Make up BHA and RIH; visual check joints.

Drilling Day # 32 (27/1/83)

RIH; tight spot with pipe sticking.Reaming down.Circulating on bottom. Trip gas 1 % (Cl : 0.54 %; C2 : 0.024 %; C3 : Trace).POOH.Retrieve wear bushings.Rig up to run casing.
Run 9 5/8" casing.

Drilling Day # 33 (28/1/83)

Continue RIH with casing.Circulating.Cementation of 9 5/8" casing. RIH with seal assembly to test BOP's.Test BOP's.POOH seal assembly. Set wear bushings.Rig up to run CBL.Run CBL.

Drilling Day # 34 (29/1/83)

RIH with bit # 14.Slipping deadline.Drill cement at 284lm.Drill float collar.Max trip gas : 4 % (mainly H2,Cl = 0.2 %).Drilling shoe.LOT at 290lm; equivalent mud weight for fracture grd. : 13.3 ppg. Drill ahead.

Drilling Day # 35 (30/1/83)

Drilling ahead from 2930m.Drilling break from 3019m to 3022m; circulate bottom's up.Drilling break at 3027m and 3030m; Flow check ok.

Drilling Day # 36 (31/1/83)

Drilling ahead from 3104m.Drilling break from 3137.5m to 3140.5m. Circulate out.POOH for coring.Make up core barrel.RIH with core barrel. Start circulating 150 ft off bottom and ream down. Coring from 3140.5m.

Drilling Day # 37 (1/2/83)

Stop coring at 3155.6m.Pump slug and POOH.Take out core and prepare to run for core # 2.RIH with core barrel.Reaming to bottom.Start coring.

Drilling Day # 38 (2/2/83)

Coring ahead. Stop coring at 3162.4m. POOH. RIH with bit # 15. Drill ahead from 3162.5m.

Drilling Day # 39 (3/2/83)

Drill ahead from 3209m. Flow check 10 ft drilling break(3347m-3350m). Drill ahead.

Drilling Day # 40 (4/2/83)

Drill ahead from 3358m.Circulate at 3524m.POOH for short trip.Pick up stands and lay down singles.Drill ahead.

Drilling Day # 41 (5/2/83)

Drill ahead from 3524m.ROP decreased from 3528m to 3539m.Circulating off bottom; waiting on order.Pump slug and wiper trip to shoe.Circulate one bottom's up.Pump slug.POOH.Rig up Schlumberger.First run:DIL-SLS-GR. Second run: LDL-CNL-NGS.

Drilling Day # 42 (6/2/83)

Schlumberger logging:LDL-CNL-NGS.Rig up HDT;RIH and HDT logging. Rig up for Velocity Survey.RIH with Velocity survey. Rig up for RFT.Logging with RFT.

Drilling Day # 43 (7/2/83)

As Geoservices engineers were released from the rig, no records of activities from 7/2 to plug and abandon were included in this report.

SUMMARY

The well was spudded in 254m of water at 01.00 hrs. on 27.12.82 Bit # 1 SMITH DSJ,14 3/4" (3*16) was used to perform a penetration test and jetted down to 283m.

Bit # 2 HUGHES 3AJ, 26" (3*28) + 36" (3*22) N/C was then jetted down to 276m and drilled ahead to 328m. A high viscous pill of 30 bbls was pumped at 300m and a survey showed 3/4 deg deviation. At 328m a high viscous pill of 50 bbls was pumped and a survey showed 1/2 deg deviation. A short trip was made and no overpull was recorded.

The hole was then circulated with seawater and then displaced with 175 bbls of high viscous mud prior to pulling out and running the 30" casing.

WOB/RPM/ROP PRACTICES

Two bits were used in this phase.Drilling time was 3.0 hours, with an average ROP of 18 m/hr.Cn bottom time was 15.3 hours including a round trip, a wiper trip and circulation time.

Drilling practice are summarized below.

DEPTH INTERVAL	ROP	WOE	RPM	FR				
m	m/hr	klbs		gpm				
			~~~~~~~~	7,7777777				
254-283	11.0	20	0	0				
276-328	19.3	2	100	980				

#### HYDRAULICS

The flow rates and annular velocities must be kept high in this phase to remove the large quantity of cuttings generated by the drilling.

As can be seen from the cutting transport tables the parameters used during this phase were not sufficient in cleaning the hole all but the finest cuttings (below 1/4") were removed. However since this phase was very short the build up of cuttings in the hole was not serious. Gel pills were pumped during drilling aiding hole cleaning and once TD was reached the hole was flushed with sea water and displaced by 175 bbls of high viscous mud.

Bit efficiency was 28%, with a HP/sqin. value of 4.1.

#### CASING AND CEMENTATION

4 joints and a 4m well head housing of Vetco, 30" (1" wall) 310 ft/lbs casing were run in and set at (1073.53ft) 327.21m. A stinger was made up and run in.1200 bbls of sea water were then pumped.

The following were then pumped:

- 1) 1150 sacks of class "G" cement at 15.8 ppg mixed with sea water
- 2) the cement was displaced by 22 bbls of sea water.

The top of good cement was estimated to be at the sea bed.

#### CUTTING TRANSPORT TABLES

The tables provide a quick look at hole cleaning and cuttings removal. By controlling the ROP, raising or lowering the flow rate or changing the rheological properties of the mud, one can decide the action necessary to provide the most efficient hole cleaning.

In the following tables the data has been calculated between DC and OH and also between DP and OH, with the specific flowrates and mud properties used over the selected interval. Cuttings sizes are in decimal inches.

The following is a brief explanation of the terms utilised:

٧s slip velocity (ft/min)

annular velocity - slip velocity

cuttings generated at the bit Cf (gallons/gallon.of mud)

cuttings in annubus Ca (gallons/gallon of mud)

cuttings transport ratio (.decimal )percentage) Rct =

cutting velocity/annular velocity

```
ROP: 69.60 ft/hr.
Interval: 900ft. to 1074ft.
                                        Ann. Vel: 19.92 ft/min (DC/OH)
Flow rate 980.0 gpm.
                     YP 2 Gel.(10 sec) l
                                               YP/PV 1.00
MW: 8.7 ppg
              PV 2
n = 0.737
                K = 0.030
Cuttings Density: 2.50
                       (Sand)
                                                   Cf
                                                               Ca
                                        Rct
                             V.C
Cutting size
                 V.s
                          .-83.07
                102.99
   1.500
                          -65.90
   1.250
                85.82
                 68.66
                          .-48.74
   1.000
                 51.49
                          .-31.57
   0.750
   0.500
                 34.33
                          .-14.41
                            2.76
                                      0.1384
                                                  0.0626
                                                             0.4525
                 17.16
   0.250
                                      0.7288
                                                  0.0626
                                                             0.0859
                            14.52
                  5.40
   0.125
                                               POP: 69.60 ft/hr.
Interval: 900ft. to 1074ft.
                                        Ann. Vel: 19.43 ft/min (DC/OH)
Flow rate 980.0 gpm.
                                                 YP/PV 1.00
                     YP 2 Gel (10 sec) l
MW: 8.7 ppg PV 2
                K = 0.030
n = 0.737
Cuttings Density: 2.50 (Sand)
                                                    Cf
                                                               Ca
                                        Rct
                             V.C
Cutting size
                  V.s
                          .-80.66
                100.09
   1.500
                          .-63.97
                 83.41
   1.250
                 66.73
                          .-47.29
   1.000
                 50.05
                           .-30.61
   0.750
                           -13.93
   0.500
                 33.36
                                                             0.4421
                                                  0.0626
                                      0.1416
                            2.75
                 16.68
   0.250
                                                             0.0849
                                                  0.0626
                                      0.7374
                  5.10
                            14.33
   0.125
                                               ROP: 69.60 ft/hr.
Interval: 900ft. to 1074ft.
                                         Ann. Vel: 18.90 ft/min (DP/OH)
Flow rate 980.0 gpm.
                                Gel (10 sec) 1 YP/PV 1.00
                     YP 2
MW: 8.7 ppg
                PV 2
                K = 0.030
n = 0.737
Cuttings Density: 2.50 (Sand)
                                                    Cf
                                                               Сa
                                        Rct
                             V.C
Cutting size
                  V.s
                 96.26
                           .-77.37
   1.500
   1.250
                 80.22
                           -61.32
                           .-45.28
                 64.18
   1.000
                 48.13
                           .-29.23
   0.750
                           .-13.19
                 32.09
   0.500
                                      0.1510
                                                  0.0626
                                                             0.4146
                            2.85
                 16.04
   0.250
                                                  0.0626
                                                           0.0835
                                      0.7502
                            14.18
   0.125
                  4.72
```

******************************* Phillips Aust Co. Selene # 1 BIT REPORT DRLNG AVER COST/M WOB HYDRO. POWER NOZZLES DEP.IN MTRGE HOURS T/B/G M/HR US \$ KLBS RPM FLOW SPP MW TTL BIT /SI BIT No Remarks 22 22 22 276.0 2.0 100 980 1200 8.60 9772 2758 4.1 HO 36" (3*22) HUGHES 3AJ 26 52.0 2.70 0/0/0 19.3 980

## GEOSEPVICES T.D.C

Phillips Aust Co. Selene # 1

30.12.82

## CASING LIST

CASING SIZE: 30" TYPE: 1" wall WEIGHT(lbs/ft): 310

CASING LENGTH: 52.85 SHOE DEPTH: 327.20

*	* * * *	* :	k * :	* * * *	** *	**1	*****	****	* *	*****	****	***	****	*****	****
*	J.t	#	*	LEN	IGTH	*	TOTAL	LENGTH	*	Depth	From	KB	*	Remarks	*
*	***	* :	* * :	***	***	***	*****	****	* * :	****	****	* * * *	****	*****	****
*		1	*	12.	23	*	12.	.23	*	.31	4.97		*Shce	Joint	.*
*		2	*	12.	. 28	*	24.	.51	*	30	2.69		*		*
*		3	*	12.	.10	*	36.	61	*	29	0.59		*		*
*		4	*	12.	.11	*	48.	.72	*	27	8.48		*		*
*		5	*	4.	.13	*	52.	.85	*	27	4.35		*W/H 1	nousing	*
*	***	* 1	* * *	***	***	***	*****	****	**	*****	****	***	****	******	****

#### SUMMARY

The 26" hole was drilled from (1074ft) 328m to (1908ft) 589m with two bits.

Bit # 3 HUGHES OSC 3J,26" (3*28),after drilling out the cement and shoe,drilled ahead to 464m, viscous pills were spotted every second single.At 464m a survey was dropped. The wire line however snapped and Bit # 3 was pulled out to retrieve the tool.

Bit # 3RR was run in and a second survey showed 1/2 deg deviation. This bit drilled ahead to 589m, again spotting viscous pills every second single. A survey at 589m showed 3/4 deg deviation. Circulating sea water, a short wiper trip and a high viscous slug was pumped to clean the hole before the 20" casing was run in.

#### WOB/RPM/ROP PRACTICE

The two bits drilled this phase in 5.0 hours with an average ROP of 52.2 m/hr.On bottom time was 19.3 hours, which included a round trip and circulating time.

Drilling practice are summarized below:

DEPTH INTERVAL	ROP m/hr	WOB klbs	RPM	FR gpm
328-464	71.6	14.5	88	965
464-589	40.6		94	930

#### HYDRAULICS

As with the 36" phase, annular velocities must be kept high as large quantities of cuttings are generated by the drilling.

Again only the fine cuttings are moved using the drilling parameters of this phase. However pumping the high viscous slugs throughout the drilling and circulating at TD would ensure good hole cleaning.

Bit efficiency was very low 13%, with a HP/sqin value of 2.

#### CASING AND CEMENTING

26 joints of 20", Cameron X-56,133 lb/ft casing were run in and

CASING AND CEMENTING /cont.

set at (1907.7ft) 581.47m.Prior to cementing 300 bbls of high viscous mud was circulated, chased by 550 bbls of sea water.The stinger assembly was made up and run in.The hole was then circulated with sea water.

The following were then pumped:

1) 5 blls of sea water, pre flush.

- 2) 1200 sacks of class "G" cement and 10.8 gal/sack of 2.5% pre-hydrated gel.Mixed with drill water and an average density of 12.4 ppg.
- 3) 500 sacks of class "G" cement neat.Mixed with sea water and an average density of 15.6 ppg.
- 4) The cement was displaced by 34 bbls of sea water.

The top of good cement was estimated to be at the sea bed.

#### CUTTING TRANSPORT TABLES

The tables provide a guick look at hole cleaning and cuttings removal. By controlling the ROP, raising or lowering the flow rate or changing the rheological properties of the mud, one can decide the action necessary to provide the most efficient hole cleaning.

In the following tables the data has been calculated between DC and OH and also between DP and OH, with the specific flowrates and mud properties used over the selected interval. Cuttings sizes are in decimal inches.

The following is a brief explanation of the terms utilised:

Vs = slip velocity (ft/min)

Vc = annular velocity - .slip velocity

Cf = cuttings generated at the bit
 (gallons/gallon.of mud)

Rct = cuttings transport ratio (.decimal percentage)

= outting velocity/annular velocity

```
Interval: 1074ft. to 1908ft.
                                                ROP: 166.80 ft/hr.
Flow rate 955.0 gpm.
                                          Ann. Vel: 39.96 ft/min (DC/OH)
MW: 8.7 ppg PV 2
                         YP 2 Gel.(10 sec) 1
                                                  YP/PV 1.00
n = 0.737
                K = 0.030
Cuttings Density: 2.50
                        (Sand)
Cutting size
                   V.s
                              V.C
                                         Rct
                                                     Cf
                                                                 Ca
   1.500
                 134.13
                           .-9.4.17
   1.250
                 122.44
                           -82.48
   1.000
                 109.51
                           .-69.55
   0.750
                 74.44
                           -34.48
   0.500
                            .-9.67
                 49.63
   0.250
                 24.81
                             15.15
                                       0.3791
                                                   0.0803
                                                              0.2119
   0.125
                 12.41
                             27.55
                                       0.6895
                                                   0.0803
                                                              0.1165
Interval: 1074ft. to 1908ft.
                                                ROP: 166.80 ft/hr.
Flow rate 955.0 gpm.
                                          Ann. Vel: 38.00 ft/min (DC/OH)
MW: 8.7 ppg PV 2
                      YP 2 Gel.(10 sec) 1
                                                  YP/PV 1.00
n = 0.737
                K = 0.030
Cuttings Density: 2.50 (Sand)
Cutting size
                  V.s
                              V.c
                                         Rct
                                                     Cf
                                                                Ca
   1.500
                134.13
                           .-96.13
   1.250
                122.44
                           .-84.44
   1.000
                109.51
                           .-71.51
   0.750
                 71.05
                           .-33.05
   0.500
                 47.37
                            .-9.37
   0.250
                 23.68
                            14.32
                                       0.3768
                                                   0.0803
                                                              0.2132
   0.125
                 11.84
                            26.16
                                       0.6884
                                                   0.0803
                                                              0.1167
Interval: 1074ft. to 1908ft.
                                                ROP: 166.80 ft/hr.
Flow rate 955.0 gpm.
                                          Ann. Vel: 35.96 ft/min (DP/OH)
                        YP 2 Gel.(10 sec) 1
MW: 8.7 ppg PV 2
                                                 YP/PV 1.00
n = 0.737
                K = 0.030
Cuttings Density: 2.50 (Sand)
Cutting size
                  V.s
                             V.C
                                        Rct
                                                     Сf
                                                                Ca
  1.500
                134.13
                           .-98.17
   1.250
                122.44
                           .-86.49
   1.000
                 89.15
                           .-53.19
  0.750
                 66.86
                           .-30.90
  0.500
                 44.57
                            .-8.62
  0.250
                 22.29
                            13.67
                                      0.3802
                                                              0.2113
                                                   0.0803
  0.125
                 11.14
                           24.81
                                      0.6901
                                                   0.0803
                                                              0.1164
```

****	****	*****	*****	*****	*****	****	****	*****	*****	****	*****	***	*****	****	******	****	*****	*****	****
	Phil	lips Au	st Co.	•	Selene	# 1												BIT RE	POR'I'
****			*****	*****	*****	****	*****	*****	*****	*****	*****	***	*****	****	*****	****	*****	******	* ** ** **
							DRLNG		AVER	COST/M	WOB					HYDRO	. POWE	3.	
BIT N	IO !	TYPE	SIZE	NOZZLES	DEP.IN	MTRGE	HOURS	T/B/G	M/HR	US \$	KLBS	RPM	FLOW S	SPP M	ATT. W	BIT /	'SI	Remai	rks
****	****	*****	****	*****	****	****	*****	*****	*****	*****	*****	****	*****	*****	*****	****	*****	*****	*****
3	HTC	OSC 3J	26	26 26 26	328.0	136.0	1.90	0/0/0	71.6	397	14.5	88	965 13	15 8.70	0 10544	1366	2.0	•	
3RR	HTC	OSC 3J	26	26 26 26	464.0	126.0	3.10	0/0/0	40.6	503	20.0	94	930 12	40 8.7	9582	2 1222	1.8	POOH for 20	)".æg

## GEOSERVICES T.D.C

Phillips Aust Co. Selene # 1

30.12.82

## CASING LIST

CASING SIZE: 20" TYPE: Cameron JV(X-56) WEIGHT(lbs/ft): 133

CASING LENGTH: 306.00 SHOE DEPTH, : 581.47

**:	*****	**	****	*****	****	****	****
* ;	J.t # * LENGTH	* I	TOTAL LENG!	TH * De	epth From KI	B * Remar	ks *
* * :	*****	**	*****	****	****	****	*****
*	1 * 12.80	*	12.80	*	568.67	*Shoe Joint	, .*
*	2 * 11.84	*	24.64	*	556.83	*	*
*	3 * 11.91	*	36.55	*	544.92	*	*
*	4 * 11.90	*	48.45	*	533.02	*	*
*	5 * 11.91	*	60.36	*	521.11	*	*
*	6 * 11.90	*	72.26	* .	509.21	*	*
*	7 * 11.86	*	84.12	*	497.35	*	*
*	8 * 11.87	*	95.99	*	485.48	*	*
*	9 * 11.90	*	107.89	*	473.58	* .	*
*	10 * 11.90	*	119.79	*	461.68	*	*
*	11 * 11.90	*	131.69	*	449.78	*	*
*	12 * 11.89	*	143.58	*	437.89	*	*
*	13 * 11.91	*	155.49	*	425.98	*	*
*	14 * 11.92	*	167.41	*	414.06	*	*
*	15 * 11.91	*	179.32	*	402.15	*	*
*	16 * 11.91	*	191.23	*	390.24	*	*
*	17 * 11.91	*	203.14	*	378.33	*	*
*	18 * 11.84	*	214.98	*	366.49	*	*
*	19 * 11.92	*	226.90	*	354.57	*	*
*	20 * 11.88	*	238.78	*	.342.69	*	*
*	21 * 11.86	*	250.64	*	330.83	*	*
*	22 * 11.85	*	262.49	*	318.98	*	*
*	23 * 11.93	*	274.42	*	.307.05	*	*
*	24 * 11.85	*	285.27	*	295.20	*	*
*	25 * 11.80	*	298.07	*	283.40	*Crossover	.*
*	26 * 7.93	*	306.00	*	275.47	*Well Head	*
* * *	******	**	****	*****	****	*****	*****

#### SUMMARY

After extensive work on the BOP stack and the riser string the stack was eventually landed onto the well head and successfully tested to 5000 psi.

The BHA was made up with Bit # 1RR and run into the hole.Cement was tagged at 398m and the cement, float collar and casing shoe were drilled out with seawater.

After performing a LOT at 11.7 ppg, drilling comenced of the 17 1/2" hole.

Bit # 1RR,SMITH SDS 14 3/4"(3*22) and 17 1/2" under-reamer drilled from 590m to 848m. The hole was reamed at each kelly down. A survey at 747m showed 1 deg. deviation, and at 848m 3/4 deg. deviation. After circulating for 1 hour the bit was pulled out.

circulating for 1 hour the bit was pulled out.

Bit # 4,SMITH SDS 14 3/4"(3*22) and 17 1/2" under-reamer drilled from 848m to 1268.5m.A survey at 1179m showed 1 deg. deviation and at 1268.5m 1/4 deg. deviation.At 1268.5m (13 3/8" casing point) the hole was conditioned with a wiper trip to the 20" casing shoe,followed by 2 hours of circulation.

After pulling out, Schlumberger was rigged up and the open hole logged The logs run were:

GR-DIL, SLS, MSL.

#### WOB/RPM/ROP PRACTICE

The phase was completed using two bits. The total drilling time was 30.25 hours, giving an average ROP of 22.4 m/hr (73.5 ft/hr). The total bottom time was 48.3 hours, including circulation and trips. An average ROP throughout the entire phase was 14.0 m/hr (46.0 ft/hr). Drilling practice can be summarized as follows:

					_
DEPTH INTERVAL	ROP m/hr	WOB klbs	RPM	FR gpm	
		~~~~~~~~	~,,,		:-
590-848 848-1268	34.3 18.5	37 40	115 112	1120 1050	

HYDRAULICS

Both bits were run with 3*22 nozzels. The average flow rate throughout the phase was 1085 gpm, giving an average bit power ratio of 28.5% (30% for Bit # 1RR and 27% for Bit # 4.) and an average HP/sqin of 2.25. These values do not represent good bit efficiency and this reasoning could account for the apparently slow ROP values recorded in the top hole sediments of this phase.

The slower drilling rates and high flow rates however ensure good

HYDRAULICS cont/

hole cleaning, this fact can be noted by referring to the cuttings transport tables. With the resultant annular velocities in excess of 27 m/min (90 ft/min) between DP and OH, increasing to 30.5 m/min (100 ft/min) between DC and OH, cuttings upto 1" in diameter are removed from the hole.

These facts may have been assets in maintaining a clean bit, the soft marly matrix of the calcarenite sediments could have caused bit balling problems had the flow rates been lower and certainly hole cleaning and solids control would have deteriorated.

CASING AND CEMENTING

83 joints,1 shoe joint and 1 casing hanger of 13 3/8" Buttress N-80,72 lbs/ft. casing was run in the hole. The casing shoe was set at 1262m (4140.57 ft) and the casing hanger at $275.4\overline{m}$ (903.44 ft) 1.73m (5.7 ft) below the 20" casing wellhead.

Proir to cementation the hole was cleaned and conditioned by circulating for 2 hours.

The following were then pumped:

 25 bbls of drill water to pre-flush the hole.
 825 sacks of class "G" cement mixed with seawater, 10.8 gal/sack of 2.5% pre-hydrated gel and 0.5% CFR-2 (powder) was added.

The average density of the lead slurry was 12.8 ppg.
3) 500 sacks of class "G" cement mixed with drill water,5 gal/sack of 0.1% HR-6L was added. The average density of the tail slurry was 15.6 ppg.

4) The cement was displaced by 490 bbls of drill mud.

5.) The plug was bumped using a pressure of 1500 psi and held for 10 minutes (2.7 bbls bled back).

.The top of good cement was estimated to be at 405.4m (1330 ft).

CUTTING TRANSPORT TABLES

The tables provide a guick look at hole cleaning and cuttings removal. By controlling the ROP, raising or lowering the flow rate or changing the rheological properties of the mud, one can decide the action necessary to provide the most efficient hole cleaning.

In the following tables the data has been calculated between DC and OH and also between DP and OH, with the specific flowrates and mud properties used over the selected interval. Cuttings sizes are in decimal inches.

The following is a brief explanation of the terms utilised:

Vs = slip velocity (ft/min)

Vc = annular velocity - slip velocity

Cf = cuttings generated at the bit
 (gallons/gallon.of mud)

Ca = cuttings in annulus
 (gallons/gallon.of mud)

Rct = outtings transport ratio (decimal percentage)

= outting velocity/annular velocity

Interval: 2782ft. to 4140ft.

ROP: 59.69 :ft/hr.

Flow rate1050.0 gpm. Ann. Vel: 104.54 ft/min (DC/OF

MW: 9.1 ppg PV 2 YP 7 Gel (10 sec) 4 YP/PV 3.50

n = 0.485 K = 0.242

Cuttings Density: 2.45 (Calcarenite)

Cutting size	V.s	V.c	Rct	Cf	Ca
1.000	103.42	1.11	0.0107	0.0118	1.1106
0.750	68.23	36.30	0.3473	0.0118	0.0341
0.500	45.49	59.05	0.5648	0.0118	0.0210
0.250	22.74	81.79	0.7824	0.0118	0.0151
0.125	11.37	93.16	0.8912	0.0118	0.0133

Interval: 2782ft. to 4140ft. ROP: 60.36 ft/hr.

Flow rate1050.0 gpm. Ann.Vel: 91.50 ft/min (DP/OH)

MW: 9.1 ppg PV 2 YP 7 Gel:(10 sec) 4 YP/PV 3.50

n = 0.485 K = 0.242

Cuttings Density: 2.45 (Calcarenite)

Cutting size	۷s	V.c	Rct	Cf	Ca
1.000	81.29	10.21	0.1116	0.0120	0.1073
0.750	60.97	30.54	0.3337	0.0120	0.0359
0.500	40.65	50.86	0.5558	0.0120	0.0215
0.250	20.32	71.18	0.7779	0.0120	0.0154
0.125	10.16	81.34	0.8890	0.0120	0.0135

Interval: 1909ft. to 2782ft.

ROP: 116.40 :ft/hr.

Flow ratel120.0 gpm.

Ann. Vel: 111.50 ft/min (DC/OH)

MW: 9.0 ppg PV 3 YP 7 Gel.(10 sec) 5 YP/PV 2.33 n = 0.678 K = 0.073

Cuttings Density: 2.45 (Calcarenite)

Cutting size	V.s	V.c	Rct	Cf	Ca
1.000	104.45	7.05	0.0633	0.0217	0.3423
0.750	68.70	42.80	0.3839	0.0217	0.0564
0.500	45.80	65.70	0.5892	0.0217	0.0367
0.250	22.90	88.60	0.7946	0.0217	0.0272
0 125	11.45	100.05	0.8973	0.0217	0.0241

Interval: 1909ft. to 2782ft.

POP: 116.40 :ft/hr.

Flow ratel120.0 gpm. Ann. Vel: 97.60 ft/min (DP/OH) MW: 9.0 ppg PV 3 YP 7 Gel (10 sec) 5 YP/PV 2.33

n = 0.678K = 0.073

Cuttings Density: 2.45 (Calcarenite)

Cutting size	V.s	V.c	Rct	Cf	Ca
1.000	81.49	16.11	0.1651	0.0217	0.1312
0.750	61.12	36.49	0.3738	0.0217	0.0579
0.500	40.75	56.86	0.5825	0.0217	0.0372
0.250	20.37	77.23	0.7913	0.0217	0.0274
0.125	10.19	87.42	0.8956	0.0217	0.0242

GEOSERVICES T.D.C

Phillips Aust Co. Selene # 1

12.1.83

CASING LIST

CASING SIZE: 13 3/8 .TYPE: Buttress, N-80 WEIGHT(lbs/ft): 72

CASING LENGTH: 986.59 SHOE DEPTH: 1262.00

* *	****	* * :	** ** **	**	*****	****	* *	*****	***	*****	*****	****
								Depth From			Remarks	*
*	***** [†]		12.80	**	12.8		* *	********* 1249.20	***	*Shoe	_	*****
*			11.28	*	24.0		*	1237.92		*	U.OTIIC	*
*			10.57	*	34.		*	1227.35			alizer	*
*	4		11.45	*	46.		*	1215.90		*	urracı	*
*			12.01	*	58.		*	1203.89		*Centr	alizer	*
*			11.62	*	69.		*	1192.27		*		*
*	7		11.92	*	81.		*	1180.35		*Centr	alizer	*
*	8		11.56	*	93.		*	1168.79		*		*
*	9	*	11.62	*	104.8		*	1157.17		*Centr	alizer	*
*	10	*	11.70	*	116.5	53 ;	*	1145.47		*		*
*	11	*	11.59	*	128.	12	*	1133.88		*		*
*	12	*	11.88	*	140.0	00 ;	*	1122.00		*Centr	alizer	*
*	13	*	11.77	*	151.	• •	*	1110.23		*		*
*			11.78	*	163.5		k	1098.45		*		*
*			11.72	*	175.		*	1086.73		.*		*
*			11.99	*	187.		*	1074.74		*		*
*			11.67	*	198.9		*	1063.07		*		*
*			11.69	*	210.0		*	1051.38		*		*
*			11.75	*	222.3		*	1039.63	•	. *		*
*			11.93	*	234.3		* *	1027.70		*		*
*			11.76	*	246.0	• •	^ *	1015.94		*		*
*		_	11.66	*	257.		k	1004.28		*		*
*			11.83 12.04	*	269.5 281.5		*	980.41		*		*
*			11.87	*	293.4		*	968.54		*	•	*
*			11.64	*	305.		*	956.90		*		*
*			11.52	*	316.		*	945.38		*		*
*			11.81	*	328.4	· -	*	933.57		*		*
*			11.89	*	340.		*	921.68		*		*
*			11.67	*	351.		*	910.01		*		*
*			11.75	*	363.		*	898.26		*		*
*			11.43	*	375.		*	886.83		*		*
*			11.34	*	386 .!		*	875.49		*		· *
*			12.06	*	398.		*	863.43		. *		*
*			11.57	*	410.		*	851.86		*		*
*	36	*	11.95	*	422.	09	*	839.91		*		*
*	37	*	11.96	*	434.0	05 *	*	827.95		*	•	*
*	38	*	11.56	*	445.		*	816.39		*		*
*	39	*	11.50	*	457.	11 :	*	804.89		*	•	*
*	40	*	11.70	*	468.	81	*	793.19		*		*

Phillips Aust Co. Selene # 1

12.1.83

CASING LIST

CASING SIZE: 13 3/8 TYPE: Buttress, N-80 WEIGHT(lbs/ft): 72

CASING LENGTH: 986.59 SHOE DEPTH: 1262.00

* *	****	* *	*****	**:	****	* * *	*****	*****	**	** **	***	*****	****	****	****
			LENGTH										Remar		*
* *	****	* *	*****	**:	****	***	* * * * * *	****	**	** **	* ** *	* * * * * * *	****	****	****
*	41	*	11.62	*	480	43	*	7	81	.57		*			*
*	42	*	11.59	*	492	.02	*	7	69	.98		*			*
*	43	*	11.55	*	503	.57	*	7	58	.43		*			*
*	44	*	11.60	*	515	.17	*	7	46	. 83		*			*
*	45	*	11.27	*	526	44	*			. 56		*			*
*	46	*	11.64	*	538		*			.92		*			*
*	47	*	11.32	*	549		*			.60		*			*
*	48	*	11.73	*	561		*			.87		*			*
*	49	*	12.06	*	573	19	*			.81		*			*
*	50	*	11.45	*	584		*			.36		*			*
*	51	*	11.71	*	596		*			.65		*			*
*	52	*	11.79	*	608		*			. 86		*			*
*	53	*	11.87	*	620.		*			.99		*			*
*	54	*	11.54	*	631.		*			.45		*			*
*	55	*	11.89	*	643.		*			. 56		*			*
*	56	*	11.92	*	655.		*			.64		*			*
*	57	*	11.91	*	667		*			.73		*			*
*	58	*	11.70	*	678		*			.03		*			*
*	59	*	11.83	*	690.	80	*			. 20		*			*
*	60	*	11.51	*	702.		*			.69		*Centra	lizer		*
*	61	*	11.62	*	713.		*			.07		*Centra	lizer	•	*
*	62	*	11.51	*	725.	44	*			. 56		*	*		*
*	63	*	11.55	*	736		*			.01		*			*
*	64	*	11.88	*	748.	87	*			.13		*			*
*	65	*	11.75	*	760.	62	*			.38		*			*
*	66	*	12.07	*	772.		*			. 31		*			*
*	67	*	11.87	*	784.	56	*			. 4 4		*			*
*	68	*	11.69	*	796.		*			.75		*			*
*	69	*	11.90	*	808.	15	*			.85		*		•	*
*	70	*	11.76	*	819.		*			.09		*			*
*	71	*	11.94	*	831.		*			.15		*			*
*	72	*	11.27	*	843.		*			.88		*			*
*	73	*	11.70	*	854.		*			.18		*			*
*	74	*	11.79	*	866.		*			. 39		*			*
*	75		11.69	*	878		*			.70		*			*
*	76		11.65	*	889.		*			05		*			*
*	77		11.58	*	901.		*			.47		*			*
*			11.68	*	913.		*			.79		*			*
*	79	*	11.87	*	925.		*			.92		*			*
*		*	11.96	*	937.		,*			.96		*			*

Phillips Aust Co. Selene # 1

12.1.83

CASING LIST

CASING SIZE: 13 3/8 TYPE: Buttress, N-80 WEIGHT (lbs/ft): 72

CASING LENGTH: 986.59 SHOE DEPTH : 1262.00

*	Remarks	B *	From I	Depth	GTH *	LEN	TOTAL	H *	LENGTI	*	ſt#	*
****	****	* ** **	****	k****	****	***	****	***	*****	k * :	***	* *
*		*	3.74	3.	*	. 26	948	*	11.22	*	81	*
*		*	2.14			-			11.60			*
*		*	0.44	2	*	.56						*
*		*	8.43	2	· *	.57	983		12.01			*
*	ige r	*Han	5.41	2	*				3.02			*

12 1/4" PHASE

SUMMARY

After having landed the stack on the well head, the BOP's were successfully tested at 5000 psi.Bit # 5 and the 12 1/4" BHA were made up and run in the hole. The cement was tagged at 1247.2 m and drilled. After performing a LOT, drilling 12 1/4" hole started.

9 bits were used to drill from 1268 m down to 2898 m.
Bit # 5,SMITH SDS,tagged cement at 1247.2m.It drilled out cement,float collar and casing shoe, then drilled from 1268m to 1596m.A significant drop in torque occured at 1494m.ROP slowed down.A survey was dropped at 1572 m, showing 1/2 deg.

Bit # 6,REED HS51,drilled from 1596m to 1612m.ROP was high (>9/10 mn/m). The bit was unsuitable for the kind of formation encountered and was pulled out.

Bit # 7,SMITH SDS,drilled from 1612m to 1789m.Trip gas was 0.3%.At 1640m a drilling break occured.The Totco deviation survey at 1789m was 1 deg.

Bit # 8,SMITH SDT,drilled from 1789m to 1916m.Overpull of 30 to 40 klbs occured at pipe connections 1829m,1838m,1855m.Drilling was stopped 14 hours because of Union meeting.Drilling resumed but a loss of pressure was noticed.Then 35000 lbs were lost in drill string weight. The fish was picked up without problems.

Bit # 9,SMITH SDT, drilled from 1916m to 2047m. It had to be pulled out because of a pressure loss due to a wash out. Also torque increased at 2040m.

Trip gas was 0.4% and the Totco deviation survey at 2047m was 1 deg.

Bit # 10,SMITH SDGH, drilled from 2047m to 2116m. The ROP was quite slow. The bit had to be pulled out because of a wash out.

Trip gas was 0.2%.

Bit # 11,SMITH SDT,drilled from 2116m to 2215m.Again this bit had to pulled out because of a wash out. The drill collar were checked and a few had to be laid down.

Trip gas was 0.35 %

Bit # 12,SMITH SDGH,drilled from 2215m to 2618m.Trip gas of 0.4 % was recorded.A survey at 2372m showed 1/2 deg. and an other one at 2618m 1/2 deg.

Bit # 13,SMITH SDT, drilled from 2618m down to casing depth:2898m.Trip gas was 2%.A survey at 2898m gave a reading of 1/2 deg.

The casing depth was approximately 298 meters deeper than the theoritical one. This was due to the more important thickness of Gippsland limestone and Upper Lakes Entrance formation.

The hole was conditioned with a wiper trip.After pulling out,Schlumberger logs were performed.The Logs were:DIL,SLS,GR/LDL,CNL/HDT.A side wall coring was performed;On 51 shots,100% were recovered.

The 9 5/8" casing was then run and cemented. The casing shoe depth: 2875m.

WOB/RPM/ROP PRACTICE

9 bits were used to complete the 12 1/4" phase. The total drilling time was 149 hours, giving an average ROP of 11 m/h(5.45 mn/m). The total bottom time was 185 hours (without including trip time).

Drilling practice can be summarized in the two following tables. One gives the average drilling parameters versus bits. The other one, versus depth intervals.

```
VS BITS | ROP |
                  WOB | RPM | FR |
      | m/h |
                  klbs |
                             | gpm |
BIT # 5 | 4.48 |
                   44
                       1
                         119
                             | 662
                                      BIT # 6 | 11.90 |
                       1
                   43
                         108
                                 643
                                      1
BIT # 7 | 7.40 |
                   45
                         120
                                 640
                                      1
BIT # 8 | 7.00 |
                   52
                       1
                         116
                              1 627
                                      1
BIT # 9 | 6.70 |
                   60
                      1
                         108
                              1 639
                                      1
BIT # 10 | 9.40 |
                       1
                   58
                         107
                              | 651
BIT # 11| 8.00 |
                   51
                         117
                              664
                                      1
BIT # 12| 4.60 |
                   47
                              | 646
                         117
BIT # 13| 3.60 |
                   48
                         117
                                 633
```

VS D	ЕРТН :	INT	ERVALS	١	ROP		WOB	1	RPM	ı	FR	ı
	me	ete	rs	1	m/h	I	klbs	Ì		ı	gpm	1
												•
From	1268	to	1525m	1	2/5	1	40/45	ı	120	ı	662	I
From	1525	to	1629m	ı	5/10	1	40/45	1	120	1	662	1
From	1629	to	1656m	1	2/5	1	45/50	1	126	1	650	İ
From	1656	to	1788m	1	5/15	1	40/50	I	118	I	640	1
From	1788	to	1918m	l	5/10	ı	50/60	١	118	1	640	١
From	1918	to	2000m	1	3/6	1	55/60	1	110	1	640	1
From	2000	to	2167m	1	5/15	1	50/60	1	110	1	650	1
From	2167	to	2184m	1	2/5	1	55	ı	115	j	660	
From	2184	to	2392m	İ	5/10	ı	50	1	120	1	660	1
From	2392	to	2821m	1	2/5	ı	50	۱	117	-	650	i
From	2821	to	2843m	•	10/15	I	50	1	120	1	648	1
From	2843	to	2898m		.5/2	I	50	1	115	I	640	

HYDRAULICS

The mud type used during this phase was a seawater gel polymere. The mud had a weight ranging from 9.3 to 9.4 ppg, a funnel viscosity from 40 to 47,a plastic viscosity from 8 to 15, a yield point from 10 to 15.

BIT # 5 was fitted with 3*14/32 jets. The average flow was 663 gpm. The bit hydraulic horsepower ratio (HHP) resulting was 66.6%, 6.1 HP/sg.in. The flow resulting was laminar, providing a good transport of cuttings.

BIT # 6 had also 3*14/32 jets.Flow rate was 643 gpm.The hydraulic characteristics were the same as bit # 5,but this type of bit was unsuitable for the type of formation drilled.

BIT # 7 was run with 3*14/32 jets and a 640 gpm flow. The bit HHP ratio was 65 % and 5.98 HP/sq.in. The flow resulting was laminar.

BIT # 8 was run with 2*14 and 1*15/32 jets.An average flow rate of 627 gpm resulted in a bit HHP ratio of 61 % .(4.71 HP/sq.in).The flow was turbulent in the section DC 7 1/2"-Open hole.,laminar above,thus providing a good cleaning and then a good transport of the cuttings. The bit was pulled out prematurely because of a wash out.

BIT # 9 was fitted like Bit # 8.A flow of 640 gpm gave a HHP ratio of 59 % (5.0 HP/sq.in).A turbulent flow resulted in th open hole and pipe-casing annulus.As for bit # 8, this bit was pulled out because of a wash out.

BIT # 10 had 2 jets of 15/32 and one of 14/32.A flow of 665 gpm was applied. The bit HHP ratio was thus 56 % (5.1 HP/sq.in), and a turbulent flow resulted thorough the annulus. The bit was pulled out prematurely because of a wash out.

BIT # 11 was fitted like bit # 10. The average flow rate was 664 gpm.

The resulting bit HHP ratio was 57 %, lower again than the optimum. The flow in the annulus was turbulent. Again a wash out shortened the bit life.

BIT # 12 had 2*15+1*14/32 jets. The average flow was 646 gpm. The bit HHP ratio resulting was 55 % (4.7 HP/sq.in) lower than optimum. The flow was turbulent in the annulus.

BIT # 13 had also 2*15+1*14/32 jets.A 632 gpm flow was applied, giving a HHP ratio of 54 % (4.42 HP/sq.in). Same type of flow as previously: turbulent.

For bits 9 to 13,a turbulent flow type, even resulting in a lower bit efficiency was preferred to assure a botter cleaning of the bole. This was well justified as interbeds of shaly and sticky formations were drilled.

CASING

CASING

220 joints of 9 5/8" casing, type Buttress, grade L-80, were run. The casing shoe was set at 2875.7m.

24 centralizers were located at: (feet) 9493,9244,9020,8831,8642,8452 8264,8036,7810,7624,7434,7208,7017,6830,6641,6417,6226,6032,5843,5653 5460,5229,5037,4848.

CEMENTATION

1300 sacks of class G cement were used.

The pre-flush was 50 bbls of drillwater

The lead slurry was 800 sacks of class G cement at 12.8 ppg, mixed with drillwater.

Additives were: 2.5 % PREHYD. GEL @ 9.0 lbs/bbl Bentonite.

0.5% CFR-2 @ 1.8 lbs/bbl.

0.06 % HR-6L @ 0.02 gal/bbl.

The tail slurry was 500 sacks ok class G cement at 15.8 ppg, mixed with drillwater.

Additives were: 0.5 % CFR-2 @ 4.0 lbs/bbl.

0.8 % HALAD 22A @ 6.3 lbs/bbl.

0.1 % HR-6L @ 0.8 % gal/bbl.

The displacement was made with 165 bbls of drillwater and 619 bbls of mud.

A plug was bumped.

The estimated top of good cement was estimated at 3840 ft (1170m). A pressure of 3000 psi was held for 10 mn.

The procedure for the cementation was as follows:

05h40 : btm plug away.

05h45 : start mixing @ 12.8 ppg.

07h05 : finished mixing @ 15.8 ppg.

07h30 : top plug away; pressure required: 3300 psi.

07h30 : start displacement.

08h15 : bumped plug.Barrels bled back : 2 bbls.

Remarks: The last 135 bbls of displacement mud were lost.

CUTTING TRANSPORT TABLES

The tables provide a guick look at hole cleaning and cuttings removal. By controlling the ROP, raising or lowering the flow rate or changing the rheological properties of the mud, one can decide the action necessary to provide the most efficient hole cleaning.

In the following tables the data has been calculated between DC and OH and also between DP and OH, with the specific flowrates and mud properties used over the selected interval. Cuttings sizes are in decimal inches.

The following is a brief explanation of the terms utilised:

Vs = slip velocity (ft/min)

Vc = annular velocity - slip velocity

Cf = cuttings generated at the bit
 (gallons/gallon.of mud)

Ca = cuttings in annulus
 (gallons/gallon of mud)

Rct = outtings transport ratio (.decimal percentage)

= outting velocity/annular velocity

Interval: 4159ft. to 5002ft.

POP: 48.45 ft/hr.

Flow rate 662.0 gpm.

Ann. Vel: 180.28 ft/min (DC/OH)

MW: 9.1 ppg PV 9 YP 13 Gel (10 sec) 4 YP/PV 1.44

n = 0.585 K = 0.469

Cuttings Density: 2.65 (Calcarenite)

Cutting siz	e V.s	V.C	Pct	Cf	Ca
1.500	135.66	44.62	0.2475	0.0075	0.0302
1.250	123.84	56.44	0.3131	0.0075	0.0239
1.000	110.77	69.52	0.3856	0.0075	0.0194
0.750	95.93	84.36	0.4679	0.0075	0.0160
0.500	59.67	120.62	0.6690	0.0075	0.0112
0.250	29.83	150.45	0.8345	0.0075	0.0090
0.125	14.92	165.37	0.9173	0.0075	0.0081
_				DOD: 27 05	ft /hr

Interval: 5002ft. to 5343ft. ROP: 27.95 ft/hr.

Flow rate 662.0 gpm.

Ann. Vel: 180.28 ft/min (DC/OH)

MW: 9.2 ppg PV 9 YP 13 Gel (10 sec) 4 YP/PV 1.44

n = 0.585 K = 0.469

Cuttings Density: 2.65 (Calcarenite)

Cutting size	V.s	V.c	Rct	Cf	Ca
1.500	134.40	45.88	0.2545	0.0043	0.0169
1.250	122.69	57.59	0.3195	0.0043	0.0135
1.000	109.74	70.54	0.3913	0.0043	0.0110
0.750	95.04	85.25	0.4728	0.0043	0.0091
0.500	59.15	121.14	0.6719	0.0043	0.0064
0.250	29.57	150.71	0.8360	0.0043	0.0052
0.125	14.79	165.50	0.9180	0.0043	0.0047

Interval: 5431ft. to 6291ft.

ROP: 25.21 :ft/hr.

Flow rate 640.0 gpm.

Ann. Vel: 174.29 ft/min (DC/OH)

MW: 9.4 ppg

PV 10 YP 10 Gel.(10 sec) 2 YP/PV 1.00

n = 0.637 K = 0.338

Cuttings Density: 2.65 (Calcarenite)

Cutting si	ze V.s	V.c	Rct	Cf	Ca
1.500	131.93	42.36	0.2430	0.0040	0.0165
1.250	120.44	53.86	0.3090	0.0040	0.0130
1.000	107.72	66.57	0.3819	0.0040	0.0105
0.750	93.29	81.00	0.4648	0.0040	0.0087
0.500	76.17	98.12	0.5630	0.0040	0.0071
0.250	31.58	142.71	0.8188	0.0040	0.0049
0.125	15.79	158.50	0.9094	0.0040	0.0044
Interval:	7845ft. to	9252ft.	. •	ROP: 55.97	Et/hr.

Flow rate 650.0 gpm.

Ann. Vel: 177.02 ft/min (DC/OH)

MW: 9.4 ppg PV 11 YP 12 Gel (10 sec) 8 YP/PV 1.09

n = 0.794 K = 0.106

Cuttings Density: 2.67 (Sand)

Cutting size	V.s	V.c	Rct	Cf	Ca
1.500	132.79	44.22	0.2498	0.0088	0.0352
1.250	121.22	55.79	0.3152	8800.0	0.0279
1.000	108.43	68.59	0.3875	0.0088	0.0227
0.750	93.90	83.12	0.4695	0.0088	0.0187
0.500	57.42	119.60	0.6756	0.0088	0.0130
0.250	28.71	148.31	0.8378	8800.0	0.0105
0.125	14.35	162.66	0.9189	8800.0	0.0096

Interval: 7845ft. to 9252ft.

ROP: 55.97 :ft/hr.

Flow rate 650.0 gpm.

Ann. Vel: 177.02 ft/min (DC/OH)

MW: 9.4 ppg PV 11 YP 12 Gel (10 sec) 8 YP/PV 1.09

n = 0.794 K = 0.106

Cuttings Density: 2.70 (Shale)

Cutting si	ze V.s	V.c	Rct	Cf	Ca
1.500	134.08	42.94	0.2426	0.0088	0.0362
1.250	122.40	54.62	0.3086	0.0088	0.0285
1.000	109.47	67.54	0.3816	0.0088	0.0230
0.750	94.81	82.21	0.4644	0.0088	0.0189
0.500	58.16	118.85	0.6714	0.0088	0.0131
0.250	29.08	147.94	0.8357	0.0088	0.0105
0.125	14.54	162.48	0.9179	8800.0	0.0096
<pre>Interval:</pre>	9325ft. to	9505ft.		ROP: 118.42	2:ft/hr.

Interval: 9325ft. to 9505ft.

Ann. Vel: 174.29 ft/min (DC/OH)

MW: 9.4 ppg PV 8 YP 14 Gel (10 sec) 8 YP/PV 1.75

n = 0.652K = 0.240

Flow rate 640.0 gpm.

Cuttings Density: 2.67 (Sand)

Cutting size	v.s	V.c	Rct	Cf	Ca
1.500	132.79	41.50	0.2381	0.0189	0.0793
1.250	121.22	53.07	0.3045	0.0189	0.0620
1.000	108.43	65.87	0.3779	0.0189	0.0500
0.750	93.90	80.39	0.4613	0.0189	0.0410
0.500	55.74	118.55	0.6802	0.0189	0.0278
0.250	27.87	146.42	0.8401	0.0189	0.0225
0.125	13.93	160.36	0.9200	0.0189	0.0205

Interval: 9325ft. to 9505ft.

ROP: 118.42:ft/hr.

Flow rate 640.0 gpm.

Ann. Vel: 174.29 ft/min (DC/OH)

MW: 9.4 ppg PV 8 YP 14 Gel (10 sec) 8 YP/PV 1.75

n = 0.652 K = 0.240

Cuttings Density: 2.70 (Shale)

Cutting size	V.s	V.c	Rct	Cf	Ca
1.500	134.08	40.21	0.2307	0.0189	0.0819
1.250	122.40	51.90	0.2978	0.0189	0.0634
1.000	109.47	64.82	0.3719	0.0189	0.0508
0.750	94.81	79.48	0.4560	0.0189	0.0414
0.500	56.46	117.83	0.6761	0.0189	0.0279
0.250	28.23	146.06	0.8380	0.0189	0.0225
0.125	14.11	160.18	0.9190	0.0189	0.0206

PHILLIPS A. O. CO SELENE # 1

28/1/83

CASING LIST

CASING SIZE: 9 5/8 TYPE: BUTTRESS L-80 WEIGHT(lbs/ft): 47

CASING LENGTH: 8533.51 SHOE DEPTH: 9435.56

							* * * * *									* * *				***	k *
*	Jt	- #	*	LE	NGT	H *	TOTAL	LE	NGTH	*	Depth	F	rom	KB	*			nark			*
*	* * *	**	* * *				*****			* * *									***	****	
*			*		. 96			.96		*			.60		*Cas	-	-	ioe			*
*			*		.49			.45		*			.11		*Sho			1 ~ ~			*
*		7	*		.02			.20		^ *			.36 .34		*	aL	COI	. iai			*
*		1 2			.97			.19		*			.37		*				•		*
*		3			.65			.84		*			.72		*						*
*		4			.62			.46		*			.10		*						*
*		5			.93			.39		*			.17		*						*
*		6			.73			.12		*	912				*						*
*		7	*		.38					*			.06		*						*
*		8	*		.98			.48		*			.08		*						*
*		9	*		.67			.15		*			.41		*						*
*		10	*		.06			.21		*			.35		*						*
*		11	*		.64					*	893	37	.71		*						*
*		12	*	37	.71	*	535	.56	;	*	890	00	.00		*						*
*		13	*	38	.54	*	574	.10	,	*	886	51.	.46		*						*
. *	•	14	*	38	.29	*	612	.39	•	*	882	23.	.17		*						*
*		15	*	38	.60	*	650	.99	•	*	878	34	.57		*						*
*		16	*	38	.81	*	689	.80	;	*	874	45	.76		*						*
*		17	*	37	.89			. 69		*			. 87		*						*
*		18			.38			.07		*			. 49		*						*
*			*		. 26		~ -			*			.23		*						*
*		20	*		.78					*			. 45		*						*
*		21	*		.04					*			.41		*						*
*		22	*		.10			. 25		*			.31		*						*
*			*		.18					*			.13		*						*
*		24	*		.91			.34		*			. 22		*						*
*		25			. 47					*			. 75		*						*
*		26			.67					*			.08		*						*
*					.66					*			.42		*						*
*		28			.69					* ·			. 73		*						*
*					.15					*			. 58		*						*
*		30			.40					*			.18		*						*
*		31	*		.88					* *			.30		*						*
*		32			.55					*			. 75		*						*
*		33	*		. 29					*			. 46		*						*
*		34			.80					*			. 66		*					٠	*
*		35	*		.10					*			.56		*						*
*		36	*		.04					*			.52		, *						*
*		37	*	38	. 38	*	1498	.42	•	*	79:	37	.14		*						*

PHILLIPS A. O. CO SELENE # 1

28/1/83

CASING LIST

CASING SIZE: 9 5/8 TYPE: BUTTRESS L-80 WEIGHT (lbs/ft): 47

CASING LENGTH: 8533.51 SHOE DEPTH: 9435.56

```
************
* Jt # * LENGTH * TOTAL LENGTH * Depth From KB *
                                                       Remarks
***********
                               *
                                                                    *
    38 * 38.79
                   1537.21
                                    7898.35
    39 *
                   1576.26
                               *
                                                *
         39.05
                                    7859.30
                   1614.70
    40 *
         38.44
                                    7820.86
    41 *
                                    7783.18
         37.68
                   1652.38
    42 *
         39.63
                   1692.01
                                    7743.55
    43 *
                               *
                                                *
                *
                                    7705.23
         38.27
                   1730.28
                                                *
    44 *
         37.72
                   1768.00
                                    7667.56
                                                *
    45 * 38.82
                   1806.82
                                    7628.74
   46 * 38.78
                   1845.60
                                    7589.96
    47 *
         38.54
                                    7551.42
                   1884.14
    48 *
         38.49
                   1922.63
                                    7512.93
    49 *
         38.93
                                    7474.00
                   1961.56
   50 *
                                    7435.98
         38.02
                   1999.58
                                    7397.55
    51 *
         38.43
                   2038.01
                                                *
    52
      *
         38.38
                   2076.39
                                    7359.17
                                                *
    53
      *
         38.62
                *
                   2115.01
                                    7320.55
   54 *
                *
                               *
                                    7282.35
         38.20
                   2153.21
   55 *
                *
                               *
                                                *
         38.83
                   2192.04
                                    7243.52
                               *
                                    7204.74
                                                *
   56
      *
         38.78
                   2230.82
                               *
                                                *
   57 *
         38.31
                   2269.13
                                    7166.43
                                                *
    58 *
                   2307.93
                                    7127.63
         38.80
   59 *
                *
                   2345.55
                                    7090.01
         37.62
    60 *
                *
                                    7052.26
                   2383.30
         37.75
    61 *
                *
                               *
                                                *
                   2420.70
                                    7014.86
         37.40
                               *
                                                *
    62 *
                *
        37.53
                   2458.23
                                    6977.33
                               *
                                                *
    63 *
        38.55
                   2496.78
                                    6938.78
                               *
    64 * 37.22
                   2534.00
                                    6901.56
                               *
    65
      *
         37.90
                *
                   2571.90
                                    6863.66
    66
      * 37.00
                *
                   2608.90
                               *
                                    6826.66
    67 *
         39.80
                   2648.70
                                    6786.86
    68 *
         37.53
                                    6749.33
                   2686.23
    69 *
         39.29
                                    6710.04
                   2725.52
    70 *
         38.22
                   2763.74
                                    6671.82
    71 *
         37.50
                   2801.24
                                    6634.32
    72
      *
         37.48
                   2838.72
                                    6596.84
      *
                   2877.58
                               *
                                    6557.98
                                                *
    73
         38.86
                                                *
                                    6519.12
    74 *
         38.86
                   2916.44
    75 *
                *
                                    6480.43
         38.69
                   2955.13
                                    6442.63
    76 *
         37.80
                   2992.93
    77 *
        37.43
                   3030.36
                                    6405.20
```

PHILLIPS A. O. CO SELENE # 1

28/1/83

CASING LIST

CASING SIZE: 9 5/8 TYPE: BUTTRESS L-80 WEIGHT(lbs/ft): 47

CASING LENGTH: 8533.51 SHOE DEPTH: 9435.56

* *	****	**	** ** ** *	* * *	* ** * * * * * * * * *	****	*****	** ** **	** * * * * * * * * * *	****
*	Jt #	*	LENGTH	*	TOTAL LENGT	rH * D	epth From	KB *	Remarks	*
									*****	****
*			38.65	*	3069.01	*	6366.55	*		*
*	79	*	37.72	*	3106.73	*	6328.83	*		*
*	80	*		*	3145.43	*	6290.13	*		*
*	81	*	37.65	*	3183.08	*	6252.48	*		*
*	82	*	38. <u>9</u> 6	*	3222.04	*	6213.52	*		*
*	83	*	38.73	*	3260.77	*	6174.79	*		*
*	8 4	*	37.78	*	3298.55	*	6137.01	*		*
*	85	*	39.25	*	3337.80	*	6097.76	*		*
*	86	*	38.47	*	3376.27	*	6059.29	*		*
*	87	*	38.30	*	3414.57	*	6020.99	*		*
*	88	*	38.53	*	3453.10	*	5982.46	*		*
*	89	*	38.84	*	3491.94	*	5943.62	*		*
*	90	*	36.95	*	3528.89	*	5906.67	*		*
*	91	*	37.83	*	3566.72	*	5868.84	*		*
*			37.90	*	3604.62	*	5830.94	*		*
*	93	*	38.59	*	3643.21	*	5792.35	*		*
*	94		38.00	*	3681.21	*	5754.35	*		*
*	95	*	39.07	*	3720.28	*	5715.28	*		*
*			37.24	*	3757.52	*	5678.04	*		*
*	97	*	37.79	*	3795.31	*	5640.25	*		*
*			38.55	*	3833.86	*	5601.70	*		*
*			39.02	*	3872.88	*	5562.68	*		*
*	100	*	38.53	*	3911.41	*	5524.15	*Cei	ntralizer	*
*			37.90	*	3949.31	*	5486.25	*		*
*			37.63	*	3986.94	*	5448.62	*		*
*			38.60	*	4025.54	*	5410.02	*		*
*			39.64	*	4065.18	*	5370.38	*		*
*			38.68	*	4103.86	*	5331.70	*Cei	ntralizer	*
*			38.74	*	4142.60	*	5292.96	*		*
*	107	*	39.58	*	4182.18	*	5253.38	*		*
*	108	*	39.78	*	4221.96	*	5213.60	*	+	*
*			38.50	*	4260.46	*	5175.10	*		*
*			38.92	*	4299.38	*	5136.18	* Ce 1	ntralizer	*
*			39.36	*	4338.74	*	5096.82	*		*
*	112	*	38.62	*	4377.36	*	5058.20	*		*
*	113	*	39.45	*	4416.81	*	5018.75	*		*
*	114	*	38.53	*	4455.34	*	4980.22	*		*
*	115	*	39.00	*	4494.34	*	4941.22	*		*
*			38.61	*	4532.95	*	4902.61	*Ce	ntralizer	*
*	117		39.24	*	4572.19	*	4863.37	*		*

PHILLIPS A. O. CO SELENE # 1

28/1/83

CASING LIST

CASING SIZE: 9 5/8 TYPE: BUTTRESS L-80 WEIGHT (lbs/ft): 47

CASING LENGTH: 8533.51 SHOE DEPTH: 9435.56

```
**********
* Jt # * LENGTH * TOTAL LENGTH * Depth From KB *
                                                       Remarks
***********
                                                *
                                *
   118 * 38.69
                   4610.88
                                     4824.68
                                *
                                                *
                                                                     *
   119 * 39.16
                *
                   4650.04
                                     4785.52
                                                                     *
                                *
                *
                                     4745.94
   120 * 39.58
                   4689.62
                                                                     *
                                *
                                                *Centralizer
   121 *
         38.76
                   4728.38
                                     4707.18
                                                                     *
                   4766.54
                                *
                                     4669.02
   122 *
         38.16
                                *
                                     4630.46
   123 *
                   4805.10
         38.56
                                                *
                                     4591.29
                   4844.27
   124 *
         39.17
                                     4553.89
   125
         37.40
                   4881.67
                                                *Centralizer
                                *
                                     4515.54
       *
         38.35
                   4920.02
   126
                                *
                                     4477.31
   127 *
         38.23
                   4958.25
                                *
   128 *
         38.64
                   4996.89
                                     4438.67
                                                *
                                *
   129 *
         37.42
                   5034.31
                                     4401.25
                                *
   130 *
         38.07
                   5072.38
                                     4363.18
   131 *
                                *
                                     4324.41
                                                *Centralizer
                   5111.15
         38.77
   132 *
                                *
                                     4285.24
                   5150.32
         39.17
   133 *
                                *
                   5189.62
                                     4245.94
         39.30
                   5229.63
                                *
   134 * 40.01
                                     4205.93
                                *
   135 *
                *
                   5267.70
                                     4167.86
         38.07
                *
                                     4129.52
                                                *Centralizer
      *
   136
         38.34
                   5306.04
                                *
   137 *
                *
                                     4091.46
         38.06
                   5344.10
                                *
                *
                                     4053.77
   138 *
         37.69
                   5381.79
                                *
   139 *
                                     4014.41
         39.36
                   5421.15
   140 *
                   5460.59
                                *
                                     3974.97
                *
         39.44
   141 *
                                *
                                                *Centralizer
                                     3937.66
         37.31
                   5497.90
                                     3899.36
   142 *
                   5536.20
         38.30
   143 *
                                     3861.10
                                                *
                   5574.46
         38.26
   144 *
         37.75
                   5612.21
                                     3823.35
       *
                                     3785.50
   145
         37.85
                   5650.06
                                     3748.09
       *
                *
                   5687.47
   146
         37.41
                                                *Centralizer
      *
                *
                   5725.40
                                     3710.16
   147
         37.93
   148 *
                *
                                *
                                     3671.48
                   5764.08
         38.68
   149 *
                                *
                                     3633.68
         37.80
                   5801.88
                                *
                                                *
   150 *
                                     3594.38
                   5841.18
        39.30
                *
                                     3555.58
   151 *
                   5879.98
        38.80
                *
                                     3517.80
                                                *Centralizer
   152 *
         37.78
                   5917.76
                                *
   153 *
                                     3480.20
                   5955.36
         37.60
                                *
                                     3442.02
                *
                   5993.54
   154 *
         38.18
                                                *
                                     3403.20
   155 *
                    6032.36
         38.82
                                     3365.39
                *
                    6070.17
   156 *
         37.81
                                                *Centralizer
                                     3326.26
   157 *
         39.13
                    6109.30
```

PHILLIPS A. O. CO SELENE # 1

28/1/83

CASING LIST

CASING SIZE: 9 5/8 TYPE: BUTTRESS L-30 WEIGHT (lbs/ft): 47

CASING LENGTH: 0533.51 SHCE DEPTH : 9435.56

```
*********
 Jt # * LENGTH * TOTAL LENGTH * Depth From KB *
                                                    Remarks
158 * 38.45
               *
                  6147.75
                                   3287.81
  159 *
        38.56
               *
                  6186.31
                              *
                                   3249.25
  160 *
        38.19
               *
                  6224.50
                              *
                                   3211.06
  161 *
        38.13
                              *
                  6262.63
                                   3172.93
  162 *
        37.49
                  6300.12
                                   3135.44
                                              *Centralizer
        38.92
  163 *
                  6339.04
                                   3096.52
  164 *
        38.53
                  6377.57
                                   3057,99
                              *
  165 *
        38.96
                  6416.53
                                   3019.03
  166 *
        38.64
                  6455.17
                                   2980.39
  167 *
        37.76
                  6492.93
                                   2942.63
  168 * 37.82
                                              *Centralizer
                  6530.75
                                   2904.81
  169 *
        39.22
                  6569.97
                                   2865.59
  170 * 38.63
                  6608.60
                                   2826.96
  171 *
        38.49
                  6647.09
                                   2788.47
  172 *
        38.05
                  6685.14
                                   2750.42
  173 *
        37.98
                                              *Centralizer
                  6723.12
                                   2712.44
  174 *
        38.84
                  6761.96
                                   2673.60
  175 *
        38.45
                  6800.41
                                   2635.15
  176 *
        37.90
                                   2597.25
                  6838.31
  177 *
                                              *Centralizer
        36.18
                  6874.49
                                   2561.07
                  6913.17
  178 *
        38.68
                                   2522.39
                  6950.95
  179 *
        37.78
                                   2484.61
  180 *
        38.46
                  6989.41
                                   2446.15
                  7028.42
  181 *
                                   2407.14
        39.01
  182 *
        37.72
                  7066.14
                                   2369.42
  183 * 37.70
                  7103.84
                                   2331.72
  184 * 38.94
                                              *Centralizer
                  7142.78
                                   2292.78
  185 * 37.61
                  7180.39
                                   2255.17
  186 * 38.75
                  7219.14
                                   2216.42
                                   2177.42
  187 * 39.00
                  7258.14
  188 * 39.03
                  7297.17
                                   2138.39
  189 * 37.89
                  7335.06
                                   2100.50
  190 * 38.96
                  7374.02
                                              *Centralizer
                                   2061.54
  191 * 37.28
                  7411.30
                                   2024.26
  192 * 38.65
                  7449.95
                                   1985.61
  193 *
        38.73
                  7488.68
                                   1946.88
  194 * 37.93
                  7526.61
                                   1908.95
                                   1869.81
                                              *Centralizer
  195 * 39.14
                  7565.75
  196 * 38.89
                  7604.64
                                   1830.92
                                   1794.21
  197 * 36.71
                  7641.35
```

PHILLIPS A. O. CO SELENE # 1

28/1/83

CASING LIST

CASING SIZE: 9 5/8 TYPE: BUTTRESS L-80 WEIGHT (lbs/ft): 47

CASING LENGTH: 8533.51 SHOE DEPTH: 9435.56

* *	****	* * :	** ** ** *	* **	** * * * * * *	****	*****	****	** **	** ** * ** * * * * * * *	*****
*	Jt#	*	LENGTH	*	TOTAL LE	NGTH *	Depth	From	KB *	Remark	s *
* 1	****	* * :	** ** ** *	* * *	*****	****	****	****	** **	** ** * * * * * * * * *	*****
*	198	*	38.97	*	7680.32	*	175	55.24	*		*
*	199	*	39.61	*	7719.93	*	171	L5.63	*		*
*	200	*	37.20	*	7757.13	*	167	78.43	*	Centralizer	*
*	201	*	37.79	*	7794.92	*	164	40.64	*		*
*	202		39.08	*	7834.00	*	160	1.56	*		*
*	203	*	38.56	*	7872.56	*	156	53.00	*		*
*	204	*	38.99	*	7911.55	*	152	24.01	*		*
*	205	*	38.67	*	7950.22	*	148	35.34	*	Centralizer	*
*	206	*	39.17	*	7989.39	*	144	46.17	*		*
*	207	*	36.80	*	8026.19	*	140	9.37	*		*.
*	208	*	38.96	*	8065.15	*	137	70.41	*		*
*	209	*	38.58	*	8103.73	*	133	31.83	*		*
*	210	*	37.94	*	8141.67	*	129	3.89	*	Centralizer	*
*	211	*	37.84	*	8179.51	*	125	56.05	*		*
*	212	*	38.07	*	8217.58	*	121	17.98	*		*
*	213	*	38.59	*	8256.17	*	117	79.39	*		*
*	214	*	37.75	*	8293.92	*	114	11.64	*		*
*	215	*	37.74	*	8331.66	*	110	3.90	*		*
*	216	*	37.78	*	8369.44	*	106	66.12	*	Centralizer	*
*	217	*	38.19	*	8407.63	*	102	27.93	*		*
*	218	*	38.55	*	8446.18	*	98	39.38	*		*
*	219	*	38.16	*	8484.34	*		51.22	*		*
*	220	*	38.91	*	8523.25	*		12.31	*		*
*	221	*	10.26	*	8533.51	*	90	02.05	*	Csg hanger	*
*:	****	* *	*****	***	*****	****	****	* * * * *	* * * * *	** ** *** * * * *	*****

SELENE # 1

8 1/2" PHASE

SUMMARY

After running in and cementing the 9 5/8" casing, the BOP's were successfully tested. Bit # 14 was run and tagged cement at 2841m. Cement, float collar and casing shoe were drilled out then a Leak-off test was performed at 2901m. The equivalent mud weight to fracture the formation was 13.3 ppg.

BIT # 14,SMITH F2,drilled from 2898m to 3140.5m.A Drilling break occurred between 3137.5 to 3140.5m.Following the decision to take a core, the bit was pulled out.

DIAMOND CORE BIT # 1,ACC RM FLASH, core from 3140.5m to 3155.6m. The recovery was 90%. Sand at the bottom lead to the decision to carry on coring.

DIAMOND CORE BIT # 2,ACC STAR FD, core from 3155.6m to 3162.5m. The recovery was 82 %.

BIT # 15, SMITH F2, drilled from 3162.5m to TD, 3539m.

After pulling out and cleaning the hole with a wiper trip to the casing shoe, Schlumberger was rigged up and the open hole logged. The logs run were:DIL-SLS-GR/LDL-CNL-NGS/HDT.

A RFT and CST were performed. Prior to these, a Velocity Survey was run. The well was then plugged and abandonned.

ROP/WOB/RPM PRACTICE

2 bits and 2 core bits were used to complete the 8 1/2" phase.The total drilling time was 76.24h,giving an average ROP of 8.1 m/h (7.4 mn/m).Total bottom time(Without trip time) was 101.73h.The total coring time was 15.63h.The average ROP was 1.42 m/h(42.2 mn/m).Total bottom time for coring (without trip time) was 19.9h.

Drilling practice can be summarized in the following table:

VS BITS	١	ROP	1	WOB	1	RPM	l	FR
	1	mn/m	ı	klbs	ı		I	gpm
BIT # 14	١	5.7	1	28	ı	62	I	397 l
CORE # 1	1	35	i	18		82	ı	171
CORE # 2	١	60.3	1	10	ļ	56	ļ	198
BIT # 15	1	8.5	I	30	1	60	I	343

Drilling practice versus intervals of depth would be a long list of slow drilling sections alternating with fast drilling sections. It would be reflective of the nature of the formations encountered: interbeds of Sand (fast drilling), coal (fast drilling) and shale (slow drilling). The ROP ranged from 1 to 7 mn/m in the sand and coal, but up to 7 to 25 mn/m in the shaly sections.

HYDRAULICS

The mud used during the 8 1/2" phase was a seawater-polymeres type. The mud weight was kept at 9 ppg,PV around 10/13,YP 10/14,Gel 2/4. BIT # 14 had 2*10 + 1*12/32 jets.The average flow rate was 397 gpm. The bit HHP ratio was 76% (7.7 HP/sq.in), higher than the optimum.The annulus flow was turbulent.

BIT # 15 had 3*10/32 jets.A slightly lower flow rate,343 gpm,gave nearly the same high HHP ratio:74.6% (6.55 HP/sq.in).But the flow in the annulus was,due to slower mud velocity,laminar,avoiding a possible damage of the open hole.

LEAK-OFF TEST

A LOT was performed at 2901m.5 barrels were pumped before the formation started to fracture. A pressure of 2100 psi was taken as intake pressure. Mud weight was 9 ppg. These give 13.3 ppg EMW for the formation fracture gradient at this depth.

CUTTING TRANSPORT TAPLES

The tables provide a guick look at hole cleaning and cuttings removal. By controlling the RCP, raising or lowering the flow rate or changing the rheological properties of the mud, one can decide the action necessary to provide the most efficient hole cleaning.

In the following tables the data has been calculated between DC and OH and also between DP and OH, with the specific flowrates and mud properties used over the selected interval. Cuttings sizes are in decimal inches.

The following is a brief explanation of the terms utilised:

Vs = slip velocity (ft/min)

Vc = annular velocity - slip velocity

Cf = cuttings generated at the bit
 (gallons/gallon.of mud)

Rct = outtings transport ratio (decimal percentage)

= cutting velocity/annular velocity

Interval: 10371ft. to 11608ft.

ROP: 16.06 ft/hr.

Flow rate 390.0 gpm. Ann. Vel: 318.63 ft/min (DC/OH)

MW: 9.0 ppg PV 12 YP 14 Gel (10 sec) 2 YP/PV 1.17 n = 0.585 K = 0.625

Cuttings Density: 2.67 (Sand)

Cutting size	۷s	۷c	Rct	Cf	Ca
1.500	137.80	180.82	0.5675	0.0020	0.0036
1.250	125.80	192.83	0.6052	0.0020	0.0033
1.000	112.52	206.11	0.6469	0.0020	0.0031
0.750	97.44	221.19	0.6942	0.0020	0.0029
0.500	79.56	239.07	0.7503	0.0020	0.0027
0.250	37.33	281.29	0.8828	0.0020	0.0023
0.125	18.67	299.96	0.9414	0.0020	0.0022

Interval: 10371ft. to 11608ft.
ROP: 16.06 ft/hr.

Flow rate 390.0 gpm. Ann.Vel: 318.63 ft/min (DC/OH) MW: 9.0 ppg PV 12 YP 14 Gel (10 sec) 2 YP/PV 1.17

n = 0.585 K = 0.625

Cuttings Density: 2.70 (Shale)

Cutting size	٧s	۷c	Rct	Cf	Ca
1.500	139.10	179.53	0.5635	0.0020	0.0036
1.250	126.98	191.65	0.6015	0.0020	0.0034
1.000	113.57	205.06	0.6436	0.0020	0.0031
0.750	98.36	220.27	0.6913	0.0020	0.0029
0.500	80.31	238.32	0.7480	0.0020	0.0027
0.250	37.80	280.83	0.8814	0.0020	0.0023
0.125	18.90	299.73	0.9407	0.0020	0.0022

SELENE # 1

OVERPRESSURE SUMMARY

Although no overpressures were expected during the drilling of SELENE # 1, various indicators were used for the detection of possible abnormaly compacted formations. These included:

DCS Exponent, Flowline temperature, Gas shows.

DCS EXPONENT

The top section formations (to 2250m) being calcarenite, it was difficult to establish a good trend line. From 2250 to around 2500, the DCS curve showed a leftward trend. This was due to Marl formation behaving like a transition zone between calcarenite and shale formations. As the formation became more shaly, the DCS curve kept to the left but followed a parallel trend to the normal trend. The low values of DCS indicate unconsolidation rather than overpressure. At 2843m, a sharp deviation to the left indicate the top of Base Lakes Entrance Siltstone. From 3000m to TD,3539m, the DCS curve is reflective of interbeds of shale and sand.

GAS SHOWS

No significant amount of gas were recorded from top hole down to 2600m. From 2600m to 2700m, the background gas showed trace of Cl and maximum peaks of 0.4% Cl were recorded.

From 2700m to 2900m, the background gas was 0.1 to 0.2 % of Cl; trace of C2 were recorded.

From 2900m to 3295m, the background gas was formed of trace Cl and occasionally trace of C2 and C3.

During coring, the max. gas recorded were:0.17% C1;0.035% C2;0.025% C3; tr iC4.

From 3295m down to TD,3539m,gas recording became,with connection gas of: 0.9 to 1.5% C1; 0.1 to 0.11% C2; 0.03 to 0.09% C3.

This is an enclosure indicator page. The enclosure PE603625 is enclosed within the container PE906319 at this location in this document.

The enclosure PE603625 has the following characteristics:

ITEM_BARCODE = PE603625
CONTAINER_BARCODE = PE906319

NAME = Complete Downhole Log

BASIN = GIPPSLAND PERMIT = VIC/P18 TYPE = WELL

 $SUBTYPE = MUD_LOG$

DESCRIPTION = Complete Downhole Log for Selene-1

showing D Exponent, Pf/Frac, Lithology

and Porosity

REMARKS =

DATE_CREATED = 28/02/83 DATE_RECEIVED = 11/07/83

 $W_NO = W795$

WELL_NAME = SELENE-1
CONTRACTOR = GEOSERVICES

CLIENT_OP_CO = PHILLIPS AUSTRALIAN OIL COMPANY

This is an enclosure indicator page. The enclosure PE603626 is enclosed within the container PE906319 at this location in this document.

The enclosure PE603626 has the following characteristics:

ITEM_BARCODE = PE603626
CONTAINER_BARCODE = PE906319

NAME = Downhole Log, 1 of 6

BASIN = GIPPSLAND
PERMIT = VIC/P18
TYPE - WELL

TYPE = WELL SUBTYPE = MUD_LOG

DESCRIPTION = Downhole Log for Selene-1 showing D

Exponent, Pf/Frac, Lithology and

Porosity, 1 of 6

REMARKS =

DATE_CREATED = 28/02/83 DATE_RECEIVED = 11/07/83

 $W_NO = W795$

WELL_NAME = SELENE-1
CONTRACTOR = GEOSERVICES

CLIENT_OP_CO = PHILLIPS AUSTRALIAN OIL COMPANY

This is an enclosure indicator page.

The enclosure PE603627 is enclosed within the container PE906319 at this location in this document.

The enclosure PE603627 has the following characteristics:

ITEM_BARCODE = PE603627
CONTAINER_BARCODE = PE906319

NAME = Downhole Log, 2 of 6

BASIN = GIPPSLAND PERMIT = VIC/P18 TYPE = WELL

 $SUBTYPE = MUD_LOG$

DESCRIPTION = Downhole Log for Selene-1 showing D

Exponent, Pf/Frac, Lithology and

Porosity, 2 of 6

REMARKS =

DATE_CREATED = 28/02/83 DATE_RECEIVED = 11/07/83

 $W_NO = W795$

WELL_NAME = SELENE-1
CONTRACTOR = GEOSERVICES

CLIENT_OP_CO = PHILLIPS AUSTRALIAN OIL COMPANY

This is an enclosure indicator page. The enclosure PE603628 is enclosed within the container PE906319 at this location in this document.

```
The enclosure PE603628 has the following characteristics:
```

ITEM_BARCODE = PE603628
CONTAINER_BARCODE = PE906319

NAME = Downhole Log, 3 of 6

BASIN = GIPPSLAND PERMIT = VIC/P18 TYPE = WELL

SUBTYPE = MUD_LOG

DESCRIPTION = Downhole Log for Selene-1 showing D

Exponent, Pf/Frac, Lithology and

Porosity, 3 of 6

REMARKS =

DATE_CREATED = 28/02/83 DATE_RECEIVED = 11/07/83

 $W_NO = W795$

WELL_NAME = SELENE-1
CONTRACTOR = GEOSERVICES

CLIENT_OP_CO = PHILLIPS AUSTRALIAN OIL COMPANY

This is an enclosure indicator page.

The enclosure PE603629 is enclosed within the container PE906319 at this location in this document.

The enclosure PE603629 has the following characteristics:

ITEM_BARCODE = PE603629
CONTAINER_BARCODE = PE906319

NAME = Downhole Log, 4 of 6

BASIN = GIPPSLAND PERMIT = VIC/P18

TYPE = WELL SUBTYPE = MUD_LOG

DESCRIPTION = Downhole Log for Selene-1 showing D

Exponent, Pf/Frac, Lithology and

Porosity, 4 of 6

REMARKS =

DATE_CREATED = 28/02/83 DATE_RECEIVED = 11/07/83

 $W_NO = W795$

WELL_NAME = SELENE-1
CONTRACTOR = GEOSERVICES

CLIENT_OP_CO = PHILLIPS AUSTRALIAN OIL COMPANY

This is an enclosure indicator page.

The enclosure PE603630 is enclosed within the container PE906319 at this location in this document.

The enclosure PE603630 has the following characteristics:

ITEM_BARCODE = PE603630
CONTAINER_BARCODE = PE906319

NAME = Downhole Log, 5 of 6

BASIN = GIPPSLAND PERMIT = VIC/P18

TYPE = WELL SUBTYPE = MUD_LOG

Porosity, 5 of 6

REMARKS =

DATE_CREATED = 28/02/83 DATE_RECEIVED = 11/07/83

 $W_NO = W795$

WELL_NAME = SELENE-1
CONTRACTOR = GEOSERVICES

CLIENT_OP_CO = PHILLIPS AUSTRALIAN OIL COMPANY

This is an enclosure indicator page. The enclosure PE603631 is enclosed within the container PE906319 at this location in this document.

The enclosure PE603631 has the following characteristics:

ITEM_BARCODE = PE603631
CONTAINER_BARCODE = PE906319

NAME = Downhole Log, 6 of 6

BASIN = GIPPSLAND PERMIT = VIC/P18

TYPE = WELL SUBTYPE = MUD_LOG

DESCRIPTION = Downhole Log for Selene-1 showing D

Exponent, Pf/Frac, Lithology and

Porosity, 6 of 6

REMARKS =

DATE_CREATED = 28/02/83 DATE_RECEIVED = 11/07/83

 $W_NO = W795$

WELL_NAME = SELENE-1
CONTRACTOR = GEOSERVICES

CLIENT_OP_CO = PHILLIPS AUSTRALIAN OIL COMPANY

This is an enclosure indicator page. The enclosure PE603632 is enclosed within the container PE906319 at this location in this document.

The enclosure PE603632 has the following characteristics:

ITEM_BARCODE = PE603632
CONTAINER_BARCODE = PE906319

NAME = Temperature Log

BASIN = GIPPSLAND PERMIT = VIC/P18

TYPE = WELL

SUBTYPE = WELL_LOG

DESCRIPTION = Temperature Log for Selene-1

REMARKS =

DATE_CREATED = 28/02/83 DATE_RECEIVED = 11/07/83

 $W_NO = W795$

WELL_NAME = SELENE-1

CONTRACTOR = GEOSERVICES

CLIENT_OP_CO = PHILLIPS AUSTRALIAN OIL COMPANY

This is an enclosure indicator page. The enclosure PE603633 is enclosed within the container PE906319 at this location in this document.

The enclosure PE603633 has the following characteristics:

ITEM_BARCODE = PE603633
CONTAINER_BARCODE = PE906319

NAME = Lithology Log

BASIN = GIPPSLAND

PERMIT = VIC/P18

 $\mathtt{TYPE} = \mathtt{WELL}$

SUBTYPE = WELL_LOG

DESCRIPTION = Lithology Log for Selene-1

REMARKS =

DATE_CREATED = 28/02/83

DATE_RECEIVED = 11/07/83

 $W_NO = W795$

WELL_NAME = SELENE-1

CONTRACTOR = GEOSERVICES

CLIENT_OP_CO = PHILLIPS AUSTRALIAN OIL COMPANY

This is an enclosure indicator page. The enclosure PE906323 is enclosed within the container PE906319 at this location in this document.

The enclosure PE906323 has the following characteristics:

ITEM_BARCODE = PE906323

CONTAINER_BARCODE = PE906319

NAME = Leak Off Test

BASIN = GIPPSLAND

PERMIT = VIC/P18

TYPE = WELL

SUBTYPE = DIAGRAM

DESCRIPTION = Leak Off Test (9.63 Casing) Graph for

Selene-1

REMARKS =

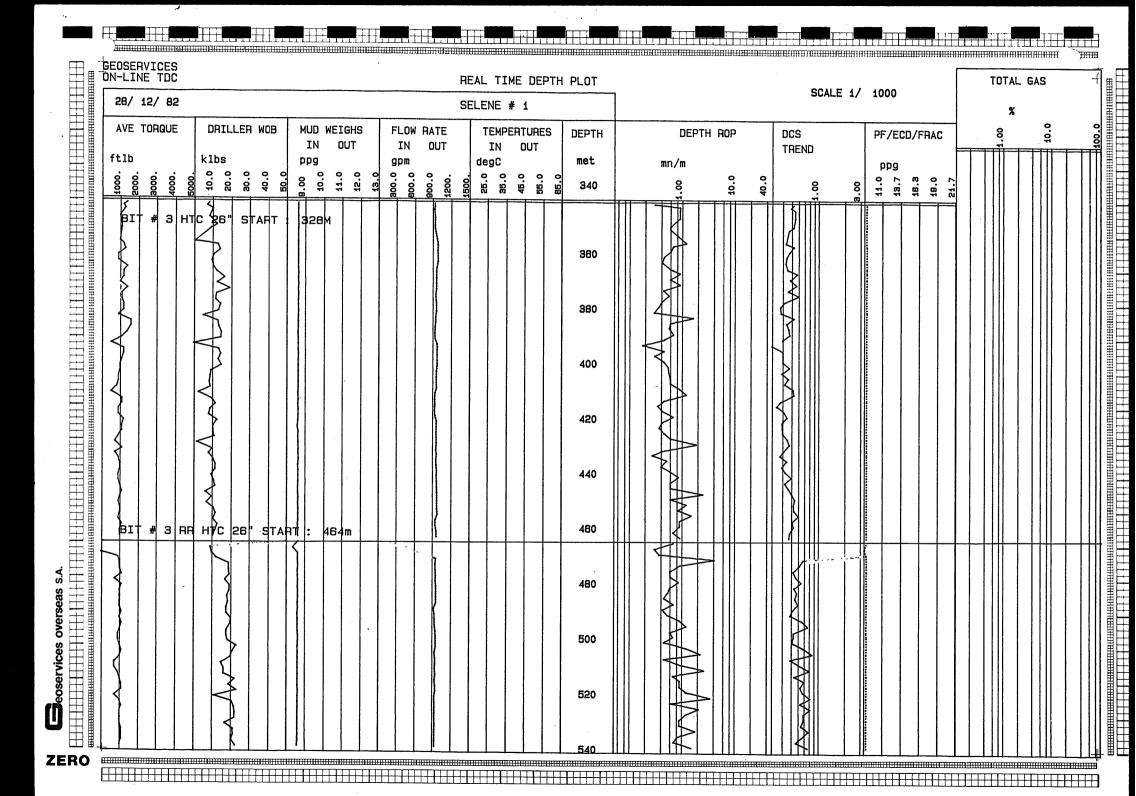
 $DATE_CREATED = 28/02/83$

DATE_RECEIVED = 11/07/83

 $W_NO = W795$


WELL_NAME = SELENE-1
CONTRACTOR = GEOSERVICES


CLIENT_OP_CO = PHILLIPS AUSTRALIAN OIL COMPANY



ZERO


ZERO






EOSERVICES N-LINE TDC 20/ 1/ 83	BIT # 11 S	SMITH SDT 1		EAL TIME DEPTH PLOT		SCALE 1/	1000	TOTAL GAS
trlp 60 00 00 60 00 60 00 % 6 8 8 % 0 0 0 0 % 1ps	MUD WEIGHTS IN OUT PPG OOO OOOOOOOOOOOOOOOOOOOOOOOOOOOOOOO	FLOW RATE IN OUT gpm 00000000000000000000000000000000000	TEMPERATURES DEPTH IN OUT met O O O O O O O O O O O O O O O O O O O	0. 0. 0. 0. 0. 0. 0. 0. 0. 0. 0. 0. 0. 0	DCS TREND	PF/ECD/FRAC PP9 0. 11 81 81 81 81 81 81 81 81 81 81 81 81	10.0	
14 month with month 36		8	88 86 86 86 86 86 86 86 86 86 86 86 86 8	2190 2170 2170 2190 2190 2290 2290	1 John John John John John John John John	4.		PUREE TEST

ZERO





ZERO

