MORGAN PALAEO ASSOCIATES

PALYNOLOGICAL/PETROLEUM GEOLOGICAL CONSULTANTS

POSTAL ADDRESS: Box 161. Maitland, South Australia 5573 DELIVERIES: 1 Shannon Tce, Maitland, South Australia 5573 Phone (088) 32 2795 Fax (088) 32 2798





OFFSHORE OTWAY BASIN, VICTORIA, AUSTRALIA

BY

ROGER MORGAN AND NIGEL HOOKER

BHP PETROLEUM PTY. LTD. DO NOT RETAIN IN PERSONAL FILES PLEASE RETURN TO EXPLORATION CENTRE FILE

September 1993 REF:OTW.RPMINRVA



 \approx

(^{**})

FINAL PALYNOLOGY OF BHPP MINERVA #1

.'

OFFSHORE OTWAY BASIN, VICTORIA, AUSTRALIA

ΒY

ROGER MORGAN AND NIGEL HOOKER

CONT	ENTS	PAGE
I	SUMMARY	3
П	INTRODUCTION	. 5
ш	PALYNOSTRATIGRAPHY	6
IV	CONCLUSIONS	18
v	REFERENCES	. 18

-

FIGURE 1	:	CRETACEOUS REGIONAL FRAMEWORK, OTWAY BASIN
FIGURE 2	:	ZONATION USED HEREIN
FIGURE 3	:	MATURITY PROFILE : MINERVA #1

I SUMMARY

(...)

- 563.0m(swc) 1% dinos, 594.0m(swc) 3% : middle diversus Zone : Early Eocene : marginally marine
- 617.0m(swc) 6% dinos : lower diversus Zone : Early Eocene : marginally marine
- 627.0m(swc) 10% dinos, 651.0m(swc) 4% : upper *balmei* Zone : late Paleocene : nearshore marine
- 760.0m(swc) 3% dinos : lower balmei Zone : early Paleocene : very nearshore marine
- 783.0m(swc) 42% dinos, 810.0m(swc) dinos absent, 838.5m(swc) 6% : longus Zone (783m druggii dino Zone) : Maastrichtian : marginal, non-marine and nearshore upsection
- 897.0m(swc) 2% dinos, 954.0m(swc) 2%, 991.0m(swc) 14% : upper senectus Zone (897 upper australis dino Zone, 954m, 991m lower australis dino Zone) : Campanian : very nearshore marine
- 1054.0m(swc) 4% dinos, 1105.5m(swc) 6%, 1149.0m(swc) 8% : middle senectus Zone (all upper aceras Zone) : Campanian : very nearshore marine
- 1166.0m(swc) 13% dinos : lower senectus Zone (middle aceras dino Zone) : Campanian : nearshore marine
- 1179.0m(swc) 7% dinos, 1193.0m(swc) 17%, 1220.0m(swc) 12%, 1260.0m(swc) 16%, 1271m(cutts) (19%), 1298.0m(swc) 21% : upper *apoxyexinus* Zone (*aceras* dino Zone) : latest Santonian : nearshore marine
- 1325m(cutts) (15% dinos), 1351.0m(swc) 18%, 1398.0m(swc) 13%, 1410m(cutts) (24%), 1453.0m(swc) 8% : upper *apoxyexinus* Zone (1325m, 1351m upper *cretacea* dino Zone, 1398m, 1410m, 1453m lower *cretacea* dino Zone) : Santonian : nearshore marine
- 1502.0m(swc) 16%, 1510m(cutts) (31%), 1562.0m(swc) 8%, 1597.0m(swc) 8% : middle apoxyexinus Zone (1502m, 1510m upper porifera dino Zone : Santonian : nearshore marine
- 1616m(cutts) (26% dinos), 1629.0m(swc) 12%, 1647.0m(swc) 22%, 1660.0m(swc) 7%, 1690.0m(swc) 14%, 1699m(cutts) (24%), 1723.0m(swc) 12%, 1747.0m(swc) 14%, 1766.0m(swc) 14%, 1790m(cutts) (22%), 1805.0m(swc) 15% : lower *apoxyexinus* Zone : Santonian : nearshore marine

1820m(cutts) (17% dinos), 1837.3m(CORE) dinos absent, 1838.1m(CORE) 3%, 1839.7m(CORE) 16%, 1840.3m(CORE) 13% dinos, 1872.5m(swc) 2%, 1889m(cutts) (5%), 1916m(cutts) (13%), 1947.5m(swc), dinos absent, 1949m(cutts) (4%), 2003m(cutts) (11%), 2027m(cutts) (14%), 2035.0m(swc) 33%, 2061.0m(swc) 12%, 2084m(cutts) (5%): mawsonii Zone (2084m infusorioides dino Zone : Coniacian-Turonian : mixed nearshore to non-marine

- 89 2098.0m(swc) 1% dinos, 2093m(cutts) (17%), 2101.0m(swc) 16%, 2102m(cutts) (15%), 2105m(cutts) (15%), 2117m(cutts) (15%), 2123.0m(swc) 5%, 2142.0m(swc) 1% : distocarinatus Zone (2089m, 2093m, 2101m, 2102m, 2105m all infusorioides dino Zone): Cenomanian: nearshore and marginal marine
- 2150m(cutts) dinos absent, 2157.5m(swc) absent, 2180m(cutts) (trace dinos) apparently distocarinatus Zone but markers could be caved in the cuttings and are absent from the swc : apparently Cenomanian : non-marine but possibly brackish at 2180m but marine indicators could be caved
- 2212.5m(swc) almost barren, 2222m(cutts) (4% dinos but most are clearly caved), 2261m(cutts) (2% dinos possibly caved), 2270m(cutts) (trace dinos possibly caved) : zone indeterminate : swc almost barren, cuttings lack diagnostic markers : possibly brackish to very nearshore but saline markers may be caved
- 2294.0m(swc) trace spiny acritarchs, 2318m(cutts) (1% dinos clearly caved), 2321.0m(swc) trace spiny acritarchs, 2324m(cutts) (1% dinos mostly clearly caved), 2333m(cutts) (dinos absent), 2354m(cutts) (dinos absent), 2360.0m(swc) trace spiny acritarchs, 2392.5m(swc) dinos absent, 2408m(cutts) (dinos absent), 2412.0m(swc) almost barren, 2425m(cutts) (dinos absent) : possibly paradoxa Zone but not typically so : possibly Albian : non-marine to slightly brackish : depends on richer assemblages at 2294.5m, 2321.0m, 2324m, 2392.5m.

ŕ

II INTRODUCTION

 $(\overline{})$

During drilling three batches of cuttings (12 samples) were studied on an urgent basis at Maitland. Following this, a two person team was placed offshore on the Byford Dolphin and studied a further 16 cuttings over eight days. These samples were reported in 10 faxed reports. After well completion, a further fifty four samples (50 swcs, 4 from core) were submitted for detailed study. All results are summarised herein.

:

Palynomorph occurrence data are shown as Appendix I and include the urgent and followup samples and form the basis for the assignment of the samples to sixteen sporepollen and dinoflagellate units of Early Eocene to Cenomanian age.

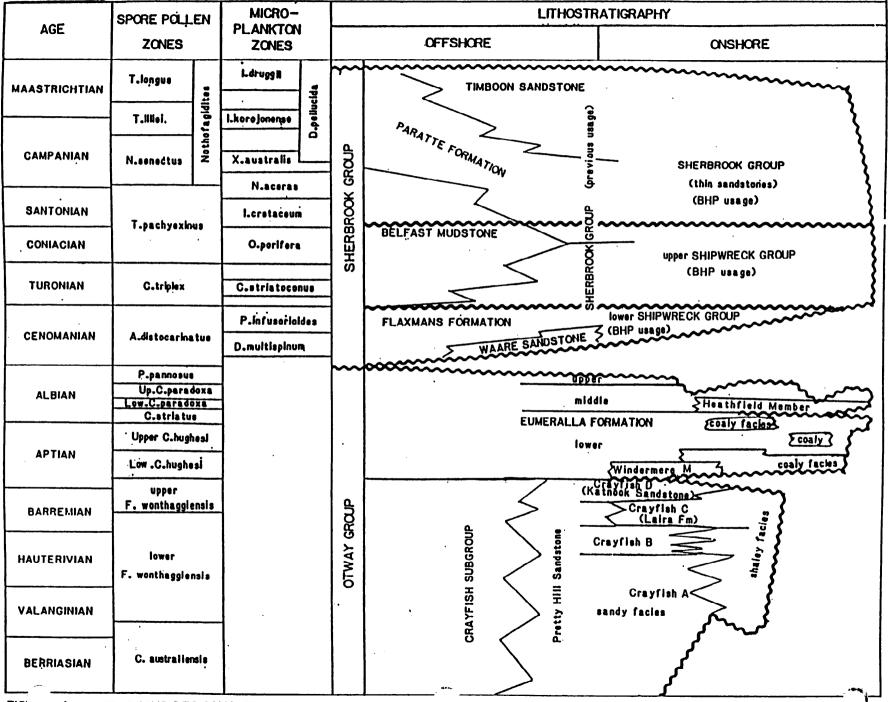
Specimen counts were made on all assemblages and expressed in the raw data as percentages. In the running text, percentages from cuttings are always bracketed (5%) to show that they may be inaccurate due to caving.

The Cretaceous spore-pollen zonation is essentially that of Dettmann and Playford (1969), but has been significantly modified and improved by various authors since, and most recently discussed in Helby et al (1987), as shown on Figure 1. The Late Cretaceous zonation has been modified by Morgan (1992) in project work for BHPP (Figure 2). Tertiary zones are essentially those of Partridge (1976).

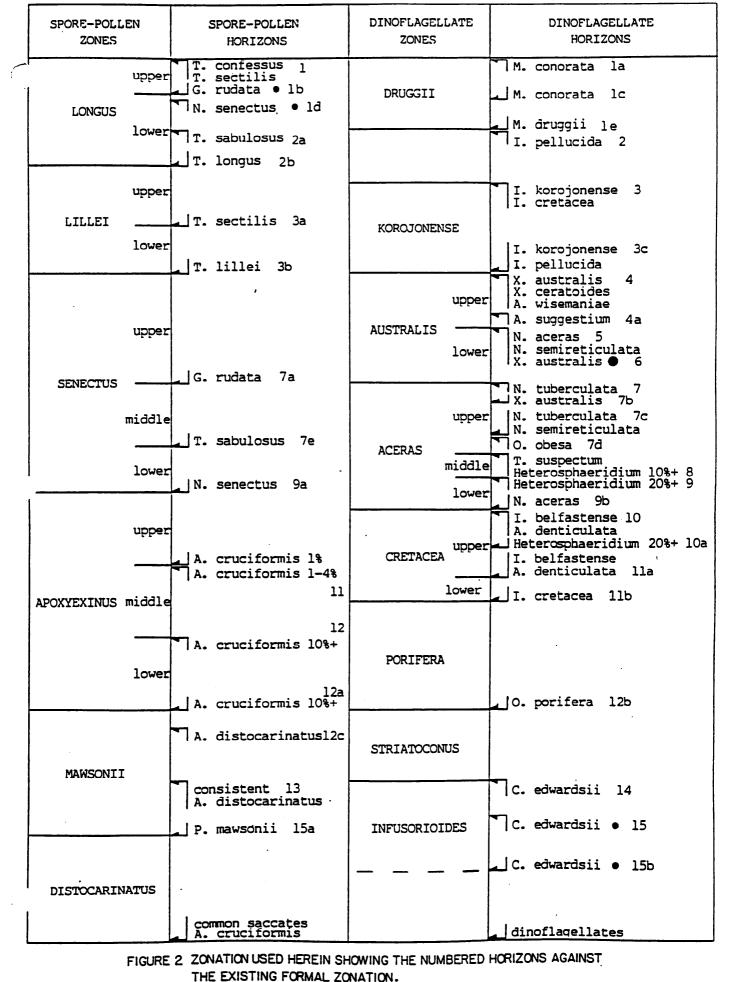
Maturity data was generated in the form of Spore Colour Index, and is plotted on Figure 3 Maturity Profile of Minerva #1. The oil and gas windows on Figure 3 follow the general consensus of geochemical literature. The oil window corresponds to spore colours of lightmid brown (Staplin Spore Colour Index of 2.7) to dark brown (3.6). These correspond to vitrinite reflectance values of 0.6% to 1.3%. Geochemists argue variations on kerogen type, basin type and basin history. The maturity interpretation is thus open to reinterpretation using the basic colour observations as raw data. However, the range of interpretation philosophies is not great, and probably would not move the oil window by more than 200 metres. 1.11

•

li

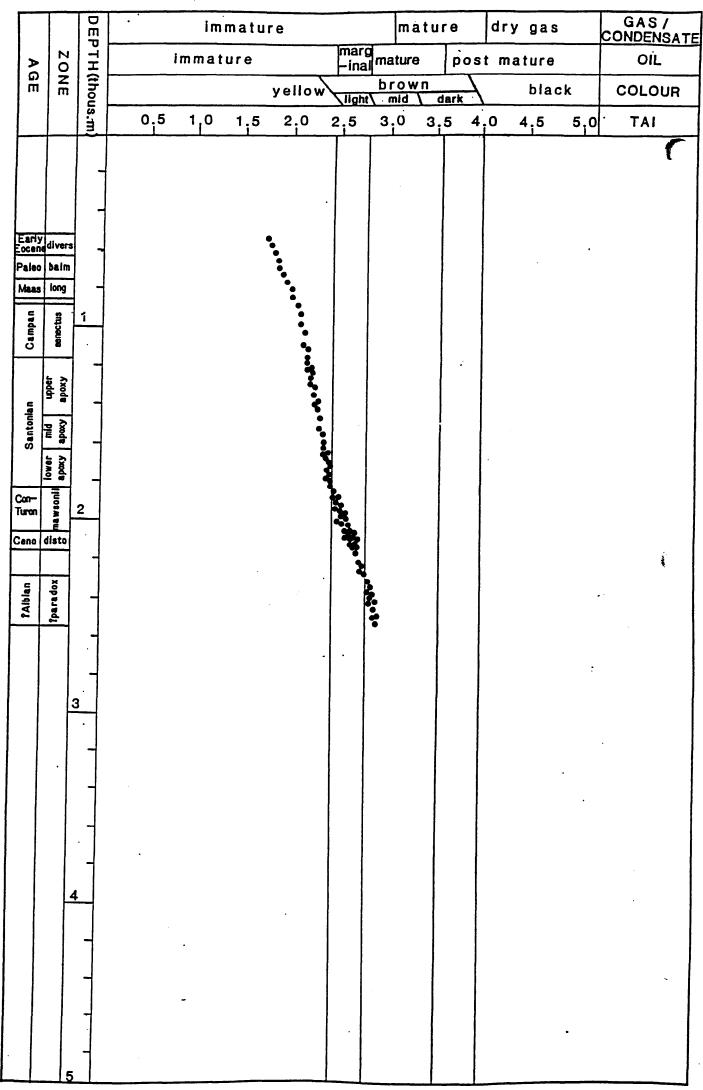


FIGL _ I. CRETACEOUS REGIONAL FRAMEWORK, OTWAY BASIN



● = frequent (4-10%)●=common (11-30%)

٠.



à

FIGURE 3 MATURITY PROFILE : MINERVA # 1

(÷

III PALYNOSTRATIGRAPHY

i

A 563.0m(swc), 594.0m(swc) : middle diversus Zone

Assignment to the middle *Malvacipollis diversus* of Early Eocene age is indicated at the top by the absence of younger indicators and at the base on oldest *Banksieaeidites arcuatus*, *Proteacidites tuberculiformis* and *Triporopollenites ambiguus*. Common species are *Falcisporites similis* and *Dilwynites granulatus*, with frequent *Lygistepollenites florinii*, *Haloragacidites harrisii*, *Podosporites microsaccatus* and *Proteacidites* spp. Minor Permian and Cretaceous reworking was seen.

Amongst the rare dinoflagellates, *Deflandrea pachyceros* and *D. obliquipes* are consistent with the Early Eocene age.

Marginally marine environments are indicated by the dominant and diverse sporepollen, abundant cuticle fragments, and rare (1% and 3% downhole) dinoflagellates and their low diversity. Freshwater algae (*Botryococcus* 6% and 3% downhole) indicate significant lacustrine influence.

Colourless palynomorphs indicate immaturity for hydrocarbons.

B 617.0(swc) : lower *diversus* Zone

Assignment to the lower *M. diversus* Zone of Early Eocene age is indicated at the top by the absence of younger indicators and at the base on oldest *Periporopollenites demarcatus* and *Malvacipollis diversus*. Minor downhole mud contamination is considered responsible for a single *Proteacidites pachypolus* specimen. Common taxa are *Proteacidites*, *Dilwynites* and *Falcisporites* while frequent taxa are *Cyathidites* and *P. microsaccatus*. Minor Permian reworking was seen.

Amongst the very scarce dinoflagellates, *D. obliquipes* is consistent with the Early Eocene age.

Marginally marine environments are indicated by the minor (6%) dinoflagellates and their low diversity, together with the dominant and diverse spore-pollen.

Colourless palynomorphs indicate immaturity for hydrocarbons.

C 627.0m(swc), 651.0m(swc) : upper balmei Zone

Assignment to the upper Lygistepollenites balmei Zone of late Paleocene age is indicated at the top by youngest Gambierina rudata, G. edwardsii and L. balmei, and at the base by oldest Proteacidites grandis. Common taxa are Dilwynites and Falcisporites while frequent taxa include Proteacidites, Gleicheniidites and Cyathidites. Minor Permian reworking was seen.

Amongst the dinoflagellates, *Deflandrea speciosus*, *D. truncata* and *D. dilwynensis* with *Alisocysta margarita* (627m only) and without *Apectodinium* spp, are consistent with the spore-pollen zone.

Nearshore marine environments are indicated by common and diverse spore-pollen and rare dinoflagellates (10% and 4% downhole) with frequent cuticle.

Colourless spores and pollen indicate immaturity for hydrocarbons.

D 760.0m(swc) : lower *balmei* Zone

Assignment to the lower L. balmei Zone of early Paleocene age is indicated at the top and base by the absence of younger and older indicators respectively. Falcisporites and Dilwynites are very common with Proteacidites frequent. G. edwardsii, G. rudata and L. balmei are consistent and indicate the zone. Very minor Eocene caving and mud contamination is evident by the presence of Anacolosidites acutullus.

Very rare dinoflagellates include *D. speciosa* and *D. dilwynensis*, consistent with the spore-pollen zone. *Thalassiphora delicata* and *Hafniasphaera septata* are rare distinctive elements.

Very nearshore marine environments are indicated by the dominant and diverse spore-pollen, abundant cuticle, and rare (3%) dinoflagellates of low to moderate diversity.

Colourless spore colours indicate immaturity for hydrocarbons.

7

ł

E 783.0m(swc), 810.0m(swc), 838.5m(swc) : *longus* Zone

-

Assignment to the *Tricolpites longus* spore-pollen Zone of Maastrichtian age is indicated at the top by youngest *T. longus* supported by the dinoflagellates and at the base on oldest *T. longus* and *Tetracolporites verrucosus*. All three samples are lean of palynomorphs and dominated by inertinite. At 783m, oldest *Stereisporites punctatus* and the dominance of *G. rudata* over *Nothofagidites endurus* indicate the upper *longus* Zone while at 838.5m, *N. endurus* dominance over *G. rudata* indicates the lower *longus* Zone. Common are *Falcisporites*, *Dilwynites* and *Proteacidites*. *Tricolporites lillei* is very rare at 838.5m only. Very minor Permian and Triassic reworking were seen.

At 783m, abundant *Manumiella coronata* indicates the *druggii* dinoflagellate Zone of latest Maastrichtian age, correlative with the upper *longus* spore-pollen Zone. At 838.5m, the rare presence of *Isabelidinium korojonense* and *Isabelidinium cretacea* indicates the *I. korojonense* Zone of Campanian to early Maastrichtian age. This zone is usually seen up to the top of the *T. lillei* spore-pollen Zone but is here associated with the *T. longus* Zone. The difference is minor, and may represent minor caving or reworking, or fine tuning of the zonation.

Environments are different in all three samples. At 838.5m, marginal marine environments are indicated by dominant and diverse spore-pollen, minor low diversity dinoflagellates (6%) with significant freshwater algae (10%). At 810m, non-marine lacustrine environments are suggested by the dominant and diverse spore-pollen, absence of dinoflagellates, common freshwater algae (16%) and frequent cuticle. At 783m, nearshore marine environments are indicated by the very common dinoflagellates (42%) despite their low diversity, and frequent and diverse spore-pollen.

Yellow spore colours indicate immaturity for hydrocarbons.

F 897.0m(swc), 954.0m(swc), 991.0m(swc) : upper senectus Zone

Assignment to the upper Nothofagidites senectus Zone of lower Campanian age is indicated at the top by the absence of younger markers and confirmed by the dinoflagellates, and at the base by oldest *Gambierina rudata*, also confirmed by the dinoflagellates. The apparent absence of the *T. lillei* Zone of mid Campanian to early Maastrichtian age may be caused by unconformity or condensation, or it may exist unsampled in the 58.5m sample gap. Nothofagidites are frequent to common (5-13%) in this subzone, but scarce (1% or less) beneath. Rare but consistent are *Tricolpites sabulosus*, *T. confessus* and *G. rudata* and *Tricolporites apoxyexinus* is present at 897m only. Overall, *Falcisporites* and *Proteacidites* are common, with *Dilwynites*, *Microcachryidites* and *Nothofagidites* frequent. At 991m, *T. sabulosus* is unusually frequent at 6% of the assemblage. Rare Permian reworking was seen.

Amongst the dinoflagellates, the upper Xenikoon australis dinoflagellate Zone is indicated at 897m by youngest X. australis above youngest Nelsoniella aceras and N. semireticulata. X. australis is rare but still the most consistent dinoflagellate species. At 954m and 991m lower X. australis Zone is indicated at the top by youngest N. semireticulata and at the base by the absence of older indicators and the continued presence of frequent X. australis, the only frequent dinoflagellate. Youngest Areosphaeridium suggestium at 954m is consistent with the assignment.

Environments are very nearshore marine as shown by the low dinoflagellate content (2%, 2% and 14% down section) and low dinoflagellate diversity. Clearly 991m is the most marine with highest dinoflagellate content and diversity.

Yellow spore colours indicate immaturity for hydrocarbons.

G 1054.0m(swc), 1105.5m(swc), 1149.0m(swc) : middle senectus Zone

Assignment to the middle N. senectus Zone of early Campanian age is indicated at the top by the absence of younger indicators and is confirmed by dinoflagellate data and at the base by oldest T. sabulosus, also confirmed by dinoflagellate data. Common are Falcisporites and Proteacidites with frequent Cyathidites, Dilwynites, Microcachryidites and Phyllocladidites mawsonii. Consistent are Amosopollis cruciformis, N. endurus, N. senectus, T. confessus, Tricolpites gillii and T. sabulosus. At 1149m, T. apoxyexinus occurs. Rare Triassic, Permian and Early Cretaceous reworking was seen.

Amongst the dinoflagellates, *Nelsoniella tuberculata* occurs in all samples, indicating the upper *Nelsoniella aceras* dinoflagellate Zone, correlative with the middle *senectus* spore-pollen Zone. Further, the presence of *X. australis* to the base indicates the upper part of this subzone. The most frequent taxa are *Spiniferites*, *Heterosphaeridium* and *X. australis* with *N. aceras* and *N. tuberculata* rare but consistent. į

Very nearshore marine environments are indicated by the rare low diversity dinoflagellates (4%, 6% and 8% downhole), abundant and diverse spore-pollen, common cuticle and significant freshwater algae (1%, 5% and 2% downhole).

Yellow spore colours indicate immaturity for hydrocarbons.

H 1166.0m(swc) : lower senectus Zone

Assignment to the lower N. senectus Zone of earliest Campanian age is indicated at the top by the absence of younger indicators and at the base on oldest N. endurus. Very common is Falcisporites while Cyathidites, Dilwynites, Gleicheniidites, Microcachryidites and Proteacidites are frequent. N. endurus is rare. Minor Permian reworking was seen.

Amongst the dinoflagellates, the presence of *Nelsoniella aceras* without *N. tuberculata* and the presence of common *Heterosphaeridium* (10%) indicate the middle *aceras* dinoflagellate Zone. *Heterosphaeridium solida* and *H. heterocanthum* are the only frequent dinoflagellates.

Nearshore marine environments are indicated by the low dinoflagellate content (13%) and their low to moderate diversity, coupled with the dominant and diverse spores and pollen.

Yellow spore colours indicate immaturity for hydrocarbons.

I 1179.0m(swc), 1193.0m(swc), 1220.0m(swc), 1260.0m(swc), 1271m(cutts), 1298.0m(swc) : upper *apoxyexinus* Zone (*aceras* dino Zone)

Assignment to the upper Tricolporites apoxyexinus Zone is indicated at top and base by very rare Amosopollis cruciformis (1% or less) without younger or older markers, and is confirmed by dinoflagellate data. Large nondescript Proteacidites spp occur to the base of this interval, but not below it. A further interval of upper apoxyexinus Zone occurs below this point associated with the cretacea dino Zone. Overall, the assemblage is fairly bland with Falcisporites and Dilwynites common and Cyathidites, Microcachryidites and Proteacidites frequent. Australopollis obscurus is consistent at 1-2% of the assemblage to the interval base but very rare beneath. A single specimen of N. senectus at 1220.0m suggests extension of the senectus Zone down to this point, but may also represent minor mud contamination. Minor Permian and Triassic reworking were seen.

Amongst the dinoflagellates, *N. aceras* occurs to the interval base without younger indicators and indicates the *N. aceras* dinoflagellate Zone. The subzone cannot be determined from these swc samples where *Heterosphaeridium* content is 3-7%. The major acme of *Heterosphaeridium* (20%+) may only be visible in cuttings. Of the dinoflagellates, only *Heterosphaeridium* and *Trithyrodinium* are frequent. Rare but consistent are *N. aceras* and *Odontochitina porifera* while rare but inconsistent are *Isabelidinium* cretaceum (1298m), *Odontochitina obesa* (1220 and 1260m) and *Areosphaeridium* suggestium (1193m).

Environments are nearshore marine with low dinoflagellate content (7%, 17%, 12%, 16%, (19%), 21% downhole) and low to moderate diversity, abundant and diverse spore-pollen and rare algal acritarchs (absent to 3%).

Yellow spore colours indicate immaturity for hydrocarbons.

J 1325m(cutts), 1351.0m(swc), 1398.0m(swc), 1410m(cutts), 1453.0(swc) : upper *apoxyexinus* Zone (*cretacea* dino Zone)

Assignment to the upper *T. apoxyexinus* Zone is indicated by rare *A. cruciformis* (1% or less) without younger or older markers and is confirmed by dinoflagellate data. Large *Proteacidites* spp are absent here, but consistent above. *A. obscurus* occurs rarely (1% or less) to the interval base but not below. Otherwise the assemblage is nondescript with very common *Falcisporites*, common *Dilwynites* and frequent *Cyathidites*, *Microcachryidites*, *Podosporites microsaccatus* and *Proteacidites*. Small *Proteacidites* comprise 2-7% of the assemblage but are extremely rare or absent in section beneath. *T. apoxyexinus* occurs at 1398m and 1453m.

Amongst the dinoflagellates, youngest Amphidiadema denticulata and Isabelidinium belfastense at 1325m(cutts) and oldest A. denticulata and I. belfastense at 1351.0m(swc) indicate the upper Isabelidinium cretaceum dinoflagellate Zone. Youngest Chatangiella victoriensis and Trithyrodinium glabrum at 1351m are consistent. Below this, the absence of younger indicators at the top and oldest I. cretaceum at the base indicates assignment of 1398-1453m to the lower cretaceum dinoflagellate Zone. Heterosphaeridium spp continue to be the most frequent dinoflagellate, but with consistent diverse Trithyrodinium spp.

11

Nearshore marine environments are indicated by low dinoflagellate content ((15%), 18%, 13% (24%), 8% downhole) and low to moderate diversity, coupled with dominant and diverse spore-pollen assemblages.

Yellow spore colours indicate immaturity for hydrocarbons.

K 1502.0m(swc), 1510m(cutts), 1562.0m(swc), 1597.0m(swc) : middle apoxyexinus Zone

. . .

Assignment to the middle *T. apoxyexinus* Zone is indicated at the top by youngest consistent to frequent *A. cruciformis* (2-4% compared with 1% or less above), and at the base by the absence of older markers. Within the interval, *Cyathidites*, *Dilwynites*, *Falcisporites* and *Microcachryidites* are all common to very frequent. *A. cruciformis* is frequent (4%) in all except the shallowest sample (2%). *Ornamentifera sentosa* occurs at 1502.0 and 1510m. *Proteacidites* are extremely rare to absent. Minor Permian reworking was seen.

Amongst the dinoflagellates, *Isabelidinium rectangulare* occurs at 1502 and 1510m, indicating the upper *porifera* dinoflagellate Zone. Youngest *Circulodinium deflandrei* occurs at 1510m and confirms the spore-pollen subzone. Oldest O. *porifera* occurs in swc at 1453m. *Heterosphaeridium* and *Trithyrodinium* are the most common dinoflagellates.

Environments are nearshore marine as shown by the low dinoflagellate content (16%, 31%, 8%, 8% downhole) and their low to moderate diversity, with dominant and diverse spore-pollen.

Yellow spore colours indicate immaturity for hydrocarbons.

L 1616m(cutts), 1629.0m(swc), 1647.0m(swc), 1660.0m(swc), 1690.0(swc), 1699m(cutts), 1723.0m(swc), 1747.0m(swc), 1766.0m(swc), 1790m(cutts), 1805.0m(swc) : lower *apoxyexinus* Zone

Assignment to the lower *T. apoxyexinus* Zone of Santonian age is indicated at the top by the downhole influx of *A. cruciformis* ((11%), 4%, 9%, 8%, 9%, (15%), 3%, 1%, 9%, (12%), 8%) compared with 2-4% above, and at the base by the base of this acme and the absence of older indicators. Within the interval, saccate pollen are common to very common, especially Falcisporites and Microcachryidites. Dilwynites are frequent to common towards the top (5-15% in the interval 1616-1723m) but are common to very common towards the base (24-40% in the interval 1747-1805m). A. curciformis is very frequent to common in most samples although apparently more common in the cuttings than the swcs. Cicatricosisporites australiensis is rare but consistent. A single specimen of Appendicisporites distocarinatus occurs at 1805m but may be slightly reworked. T. apoxyexinus was not seen but is always extremely rare.

Amongst the dinoflagellates, *Heterosphaeridium* spp and *Circulodinium* spp are the most frequent with *Trithyrodinium* spp fairly consistent to the interval base. Single specimens of *Cribroperidinium edwardsii* at 1647m and 1747m are considered reworked. Youngest *Aptea* sp occurs at 1747m and youngest *Chlamydophorella ambigua* at 1790m and are consistent with the spore-pollen zone. *Conosphaeridium* spp occur rarely as single specimens (*C. striatoconus* at 1616m and 1790m both cuttings, *C. tubulosum* at 1647.0m swc) are presumably in place and consistent with the spore-pollen zone. The existing formal dinoflagellate zones cannot be crisply recognised on these criteria.

Environments are nearshore marine with low dinoflagellate content ((26%), 12%, 22%, 7%, 14%, (24%), 12%, 14%, 14%, (22%), 15%) and low to moderate diversity, coupled with abundant and diverse spores and pollen and mostly inertinite dominated kerogen, occasionally with frequent cuticle.

Yellow to light brown spore colours indicate immaturity for hydrocarbons.

M 1820m(cutts), 1837.3m(CORE), 1838.1m(CORE), 1839.7m(CORE), 1840.3m(CORE), 1872.5m(swc), 1889m(cutts), 1916m(cutts), 1947.5m(swc), 1949m(cutts) 2003m(cutts), 2027m(cutts), 2035.0(swc), 2061.0m(swc), 2084m(cutts) : mawsonii Zone

Assignment to the *Phyllocladidites mawsonii* spore-pollen Zone of Coniacian-Turonian age is indicated at the top by youngest consistent *Appendicisporites distocarinatus* (supported by the decline in *A. cruciformis*) and at the base on oldest *P. mawsonii*, supported by oldest *Clavifera triplex* in swcs at 2101.0m. Within the interval, saccate pollen often dominate with *Falcisporites*, *Microcachryidites* and *Podosporites* all common. *Cyathidites* and *Dilwynites* are also frequent to common, although many samples in this interval are of cuttings and may be contaminated. *A*.

13

ŧ

ĺ

distocarinatus, C. triplex and P. mawsonii are rare but consistent and Cyatheacidites tectifera and Coptospora pileosa are extremely rare. A. cruciformis is rare to frequent (2-5%) in cores and swcs above 1872.5m, and very rare to absent beneath. In cuttings, A. cruciformis can be common but is is considered caved.

Dinoflagellates are generally scarce with *Heterosphaeridium* spp the most frequent but with age diagnostic taxa generally absent. Caving from younger zones is consistent in this largely cuttings sampled interval including *N. aceras*, *A. denticulata*, *O. porifera*, *I. rectangularis* and *Trithyrodinium* spp. At the base, youngest *C. edwardsii* at 2084m indicates the *Palaeohystrichophora infusorioides* dinoflagellate Zone for that sample only.

Environments appear to be mostly nearshore to very nearshore with occasional nonmarine beds. Dinoflagellate content is generally low ((17%), absent, 3%, 16%, 13%, 2%, (5%), (13%), absent, (4%), (11%), (14%), 33%, 12%, (15%)) with low to moderate diversity, but this could be an overestimate caused by caving of richer overlying marine section. Environments may therefore be largely non-marine to marginal marine. Spores and pollen are common and diverse with common to abundant cuticle, and significant to common freshwater algae (often 3-10% *Botryococcus*).

Light brown spore colours indicate marginal maturity for oil generation, but immaturity for gas/condensate.

N 2093m(cutts), 2098.0m(swc), 2101.0m(swc), 2102m(cutts), 2105m(cutts), 2117m(cutts), 2123.0m(swc), 2142.0m(swc) : *distocarinatus* Zone

Assignment to the A. distocarinatus spore-pollen Zone of Cenomanian age is indicated by the presence of A. distocarinatus without younger or older indicators. Within the interval, swc yields are variable. In the swcs, Falcisporites are very common with Cyathidites and Microcachryidites common and Dilwynites frequent. In the cuttings, Dilwynites tend to be more common but are considered caved. Oldest C. triplex in swcs occurs at 2101m. A. distocarinatus, A. tricornitatus and A. cruciformis are consistent throughout. Minor Permian and Early Cretaceous reworking was seen.

Amongst the dinoflagellates, C. edwardsii occurs in the upper part of the section indicating that 2089, 2093, 2101, 2102 and 2105m all belong to the P. infusorioides

dinoflagellate Zone. C. edwardsii is most common in the cuttings at 2102m. Of the other taxa, Heterosphaeridium and Spiniferites are the most frequent.

Nearshore and marginal marine environments are indicated by the low to very low dinoflagellate content (1%, (17%), 16%, (15%), (15%), (15%), 5%, 1% downhole) and their low diversity. These dinoflagellate contents may be too high, as most of the higher values are from cuttings and may be caved. Other features include the dominant and diverse dinoflagellates, comon cuticle and significant freshwater algal content (5%, 4%, 1%, 7%, 4%, 12%, 3%, absent downhole).

Light brown spore colours indicate marginal maturity for oil but immaturity for gas/condensate.

O 2150m(cutts), 2157.5m(swc), 2180m(cutts) : apparently *distocarinatus* Zone.

The swc is very lean and lacks zone markers and the two cuttings samples contain A. distocarinatus without younger or older markers, suggesting the distocarinatus sporepollen Zone of Cenomanian age. This marker could however be caved into these cuttings. Phyllocladidites eunuchus also occurs to the interval base but not below. Overall, Cyathidites, Falcisporites and Microcachryidites are the common taxa with the simple fern spores Gleicheniidites and Laevigatosporites common in the swc only. Minor Permian reworking was seen.

Dinoflagellates only occur at 2180m in cuttings, consist of a single species (C. edwardsii suggesting the *infusorioides* dino Zone) but may well be caved.

k.

Non-marine environments with strong lacustrine influence are suggested by the frequent to common freshwater algae (6%, 14% and 4% *Botryococcus* downhole), absence of dinoflagellates (except for 2 possibly caved specimens in cuttings at 2180m) and dominance of rich and diverse spore pollen.

Light brown spore colours indicate marginal maturity for oil and immaturity for gas/condensate.

P 2212.5m(swc), 2222m(cutts), 2261m(cutts), 2270.0m(swc) : indeterminate

The swc is extremely lean, almost barren, and cannot be assigned. The cuttings contain a fair assemblage lacking A. distocarinatus and the spore influx seen below

and so are very nondescript and not similar to the interval above or the one below. They are considered indeterminate here. *Falcisporites similis* is abundant with common *Cyathidites* spp and *Microcachryidites* and frequent Araucarian pollen and *Osmundacidites wellmanni*. Minor Permian reworking was seen.

÷

Ĺ

Dinoflagellates occur in all three cuttings samples but include obviously caved taxa such as *O.porifera* and *Trithyrodinium* spp. Clearly the entire assemblage may be caved.

Environments appear to be brackish to very nearshore marine with dinoflagellate content of barren, (4%), (2%), (trace) downhole, but the presence of frequent freshwater algae (barren, (4%), (absent), (8%) *Botryococcus* downhole) suggests possible non-marine environments with the dinoflagellates all caved. Common cuticle and dominant and diverse spore-pollen are consistent.

Light brown spore colours indicate marginal maturity for oil, but immaturity for gas/condensate.

Q 2294.0m(swc), 2318m(cutts), 2321.0m(swc), 2324m(cutts), 2333m(cutts), 2354m(cutts), 2360.0m(swc), 2392.5m(swc), 2408m(cutts), 2412.0m(swc), 2425m(cutts) : possibly *paradoxa* Zone

Assignment of this interval is not straight forward. Several samples within the interval (2294.5m swc, 2321.0m swc, 2324m cutts, 2392.5m swc) contain richer spore assemblages than above, including youngest *Coptospora paradoxa* (in 3 swcs only), *Crybelosporites striatus*, *Foraminisporis asymmetricus*, *Trilobosporites tribotrys*, *T. trioreticulatus*, *Triporoletes reticulatus* as well as a downhole influx of *Cicatricosisporites australienesis* (5-10%). The swcs also lack *A. distocarinatus*. Usually this richer spore flora is associated with a change to spore dominated assemblages at the top of the Otway Group. Here, however, spores are still mostly minor with assemblages still dominated by saccate pollen (*Falcisporites* and *Microcachryidites*). Thus, although the assemblage is not typical, assignment to the Albian *Coptospora paradoxa* Zone is possible. The unusual assemblages may be related to the lean and unusual sandy lithologies.

Cuttings in this interval generally do contain *A. distocarinatus* and do not contain *C. paradoxa* or the spore influx, and so favour *distocarinatus* zonal assignment. These may however be largely caved into the lean sandy lithologies. The swc at 2412.0m is

extremely lean reflecting the unfavourable lithologies. If shale interbeds had occurred, the data may have been more definitive.

Dinoflagellates are extremely rare, present only in the cuttings samples and are probably all caved. Many are obviously caved, including *C. striatoconus* and *Isabelidinium* spp.

Environments are non-marine to slightly brackish as shown by the total absence of dinoflagellates or spiny acritarchs from some samples, and the presence of only very rare spiny acritarchs in others. The rare dinoflagellates are almost certainly all caved. Spores and pollen are common and diverse in most microfloras.

Light to mid brown spore colours indicate early maturity for oil and early marginal maturity for gas/condesnate.

7

IV CONCLUSIONS

At the top, the sampled section is Tertiary (Paleocene to Early Eocene) in very nearshore marine and marginally marine environments. Conformably beneath this, the entire Late Cretaceous appears to present although the mid Campanian to earliest Maastrichtian *lillei* Zone is either condensed or lost by unconformity. This section is mostly very nearshore marine to non-marine towards the base (Cenomanian to Coniacian *distocarinatus* to *mawsonii* Zones) and nearshore marine above (Santonian to Maastrichtian *apoxyexinus* to *longus* Zones). At the base, the Albian *paradoxa* Zone usually seen in the Otway Group may be present but unfavourable lithofacies preclude confident assignment.

÷

V REFERENCES

· ----

Dettmann ME and Playford G (1969) Palynology of the Australian Cretaceous : a review In Stratigraphy and Palaeontology. Essays in honour of Dorothy Hill, KSW Campbell ED. ANU Press, Canberra 174-210

 Helby RJ, Morgan RP and Partridge AD (1987) A palynological zonation of the Australian Mesozoic In Studies in Australian Mesozoic Palynology Assoc. Australas.
Palaeontols. Mem 4 1-94

- Morgan RP (1992) Overview of new cuttings based Late Cretaceous correlations, Otway Basin, Australia unpubl. rept. for BHPP
- Partridge AD (1976) The geological expression of eustacy in the early Tertiary of the Gippsland Basin APEA J 16(1) 73-79.

18

26th May, 1994

NOTE TO: FILE

FROM: SIMON HORAN

OUR REF: sth.012:tt

COPIES:

PALYNOLOGICAL SAMPLES PROCESSING AND SAMPLE EXAMINATION METHODOLOGY

Following discussion with Roger Morgan, the sample processing techniques and sample examination methodology used in palynological studies of the Fergusons Hill-1, Ross Creek-1, Mussel-1, Pecten-1A, Triten-1ST, La Bella-1, Eric the Red-1, Minerva-1, Minerva-2A and Loch Ard-1 is listed below.

Sample processing usually involves the following steps. Extra techniques are only used if required:

- a) digest about 10gm of crushed rock in 50% HF overnight
- b) wash out several times over 10 micron polyester sieve. Acidify with conc HCI if fluorosilicate gel forms
- c) heavy liquid separation used concentrate $ZnBr_2$ with SG of 2.0
- d) wash out float fraction over 10 micron polyester sieve. Acidify if $Zn(OH)_2$ precipitate forms
- e) mount a sieved kerogen slide
- f) oxidise in Schutze Solution (conc 30% HNO₃ with crystalline KCIO₃)
- g) wash out over 10 micron polyester sieve
- h) add 5% KOH to dissolve humic acids
- i) wash out over 10 micron polyester sieve
- j) examine under microscope for satisfactory oxidation. Repeat steps (f) to (g) if required
- k) heavy liquid separation using ZnBr₂ solution (SG of 20.)
- 1) wash out float fraction using polyester sieve. Acidify if $Zn(OH)_2$ precipitate forms
- m) dehydrate onto coverslip
- n) mount microscope slides using Eukitt medium

Sample examination usually involved the following steps:

- a) scan two traverses at a x10 to log the bulk of the assemblage and get some idea of age
- b) scan at x40 and count the first 100 specimens to get percentage contents for each species. From this, saline "Microplankton Content" (%) can be developed to provide an index of marine influence. Where the sample is too lean to provide 100 specimens, frequency is estimated from the specimens

1

26th May, 1994

1

seen with A = abundant, C = common, F = frequent, R = rare

ż

- c) return to x10 to scan at least two large coverslips to log rare species, and finalise age conclusions. Log more slides if required
- d) develop "Salines Microplankton Diversity" by counting up total species identified of dinoflagellates plus spiny acritarchs, as a second index of marine influence. This count includes species seen both inside and outside the court
- e) develop "Freshwater Microplankton Content" by totally all freshwater algal elements (Botryococcus, Schizosporis, Paralecaniella, Leiosphaeridia, Nummus)
- f) examine sieved kerogen slide for specimens of *Cyathidites* to establish spore colour for Spore colour Maturity Index

	BAI	IN. OTWAY SPORE-POILEN	ZONES		ELEVATI	-++C	K.Þ		a	
w	ILL NA	MINERVA-1			TOTAL	DEPTH				
			HICHE	L T	DATA	-	LOWIS	I T	DATA	
		PALYNOLOCICAL ZONES	Préferred Depth	Re	Alternata De 9th	Ry	Proforred Depth	Rig	Alisenate Depth	Ry
		T. pleistocenicus								
	Plio	M. lipsus								
NEOGENE		C. bifurcatus							•	·
8	Mio	T. bellus							•.	
₽	Dia	P. tuberculatus								•
┝	<u> </u>	upper N. asperus								
[L.ED	mid N. asperus								
1	Mia ED	lower N. asperus								\square
1		P. asperopolus	:							
Ë	Farl Eb	upper M. diversus								\square
PALEOGENE	Γ Ι	mid M. diversus g/#	563	2			594	0		\square
l g	·	lower M. diversus	617	2			617	0	1	
PA	Bale	upper L. balmei	627	0		1	651	0		
	Harre	lower L. balmei A/#	760	2			760	0		\square
-	1.	upper T. longus Ø/	783	0	1					\square
	-992	lower T. longus 9		1	I		839	C	870	?
15		T. lillei							1 .	
CRETACEOUS	Canp	N. senectus #/k	897	2		1	1166)	
I E	Sant	up T. apoxyexinus &	1179	2		Τ	1453	12	X	
18	Banc	mid T. apoxyexinuso		11			1597	1	2	
	25	low T. apoxyexinus		3			1805]]]		
LATE	ar	P. mawsonii 9/8	1820	3		T	2089		k	
1	1200		2098	1 2	2		2142	1 (2279	4
-	+	P. pannosus			1					
IN SU	1	upper C. paradoxa 🛠	2294							
18	ALD	lower C. paradoxa 🛠					?2425			
CRETACEOUS		C. striatus	1	T	1	T		1		
E E	200		1	1	T	ŀ				T
	1 -	lower C. hughesi			T	1				T
EARLY	1 No	F. wonthaggiensis	1	T	1	1	1	Γ		
ដ	2.N	up C. australiensis	1	+	1			I		
	_	1			•	_				

Environments :

O lacustrine (algal acritarchs).

Ø non-marine (no or very few 5% algal acritarchs).

 \times brackish (spiny acritarch, no or very few dinoflagellates 1%). \pm/α marginal marine (1-5% very low diversity dinoflagellates).

A nearshore marine (6-30% low to medium diversity dinoflagellates). A/A& intermediate marine (31-60% medium diversity dinoflagellates).

gg offshore marine (618-80% medium to high diversity dinoflagellates).

G far offshore marine/oceanic (81%-100% high diversity dinoflagellates and/or planktonic forams).

Confidence Ratings :

0 : good to excellent with numerous zone fossils in core/swc.

1 : fair with rare zone fossils in core/suc.

- 2 : poor with non-diagnostic assemblage in core/swc. Often occurs next to a distinctive 0 to 1 rating, lacking the zone fossil seen adjacent.
- 3 : good with extinction event (top range) in cuttings.
- 4 : poor to fair with inception event (base range) in cuttings and therefore may be picked too low if caved or too high if swamped by cavings.
- 5 : poor with non-diagnostic assemblage in cuttings. Usually seen adjacent to a higher rating and picked on the absence of key zone fossil.
- 7 : no confidence. Picked as a best guess in very poor data.

Data recorded by : Roger Morgan and Nigel Hooker Sept 83

Data revised by : Roger Morgan April 94

DATA

PALYNOLOGICAL

SHEET

006 I 00

ſ

ł

LATE CRETACEOUS

 \bigcirc

,	BA NELL M	SIN- OTWAY DINOFLAGEL	<u>LATE</u> ZONE	ES .	ILEVATE Total 1	•	KÐ		ເບ	
			нісня	\$ T	DATA		LOWE	\$T	DATA	
	CE	- PALYNOLOGICAL ZONES	Professed Depth	Rig	Alternate Depth	Ru	Professed Dapeh	Rig	Alternate Depth -	Ry
		M. druggii b	783	0			783	0		
	1972									•
ŋ	\vdash	I. korojonense								
ğ	LI	upper X. australis		0			897	2		
Ŝ,	Carib	lower X. australiso		1			991	d		
CRETACEOUS		N. aceras	1054	1			1298	Q		
ð	Bart	I. cretaceum X	1325	3			1453	α		
띮	pzu	0. porifera 🖇	1502	2			1510	4		
LATE	Tro	C. striatoconus							•	
	Orn	P. infusorioides#/o	2084	0		·	2105	4	2101	Ó
	1	· · · · · · · · · · · · · · · · · · ·								
		•								
									•.	
	1									
										\square
										\square
		**		\square						
				-		1		i –		\vdash
						†				\square
				\vdash						\square
				┼──		\vdash				\square
	1			1		<u> </u>	1	1		
	1			+	<u> </u>	┢──	 	-		
				+	<u> </u>	+				1-1
	1			+		\vdash	<u> </u>			+
	1		<u> </u>				·}	\vdash		╋┯┨
	1		l	1		1				+

Environments :

O lacustrine (algal acritarchs).

Ø non-marine (no or very few 5% algal acritarchs).

A brackish (spiny acritarch, no or very few dinoflagellates 1%).

 $\frac{1}{4}$ marginal marine (1-5% very low diversity dinoflagellates).

A nearshore marine (6-30% low to medium diversity dinoflagellates).

 $\frac{1}{2}$ /kk intermediate marine (31-60% medium diversity dinoflagellates).

boltahore marine (613-803 medium to high diversity dinoflagellates). far offshore marine/oceanic (813-1003 high diversity dinoflagellates and/or planktonic forams).

Confidence Ratings :

O : good to excellent with numerous zone fossils in core/swc.

1 : fair with rare zone fossils in core/swc.

2 : poor with non-diagnostic assemblage in core/swc. Often occurs next to a distinctive O to 1 rating, lacking the zone fossil seen adjacent.

- 3 : good with extinction event (top range) in cuttings.
- 4 : poor to fair with inception event (base range) in cuttings and therefore may be picked too low if caved or too high if swamped by cavings.
- 5 : poor with non-diagnostic assemblage in cuttings. Usually seen adjacent to a higher rating and picked on the absence of key zone fossil,

.

7 : no confidence. Picked as a best guess in very pour data.

Data recorded by : Roger Morgan and Nigel -Hooker -Sept 83

المراجعة فتعفر المتتعدية وتاليستم

Roger Morgan April 94

MINERVA #1 - palynological data -

i

MORGAN PALAEO ASSOCIATES BOX 171 MAITLAND S.A. AUSTRALIA 5573 PH.(088)322795 FAX.(088)322798 C L I E N T: BHPP W E L L: MINERVA #1 F I E L D / A R E A: OTWAY A N A L Y S T: ROGER MORGAN D A T E: JULY '93 N O T E S: ALL DEPTHS ARE IN METRES FIGURES REPRESENT PERCENTAGES BASED ON 100 SPECIMEN COUNT "X" INDICATES RARE PRESENCE OUTSIDE THE COUNT IN UNCOUNTED SAMPLES "A"= ABUNDANT "C"= COMMON "F"= FEW "R"= RARE "X"= VERY RARE

RANGE CHART OF OCCURRENCES BY % & LOWEST APPEARANCE: grouped

an in Chan Magazin an an An

	I DIMUFLAGELLATE CONTENT	I VEINIKKING :	VE REIGRALNG : PERILAN	ئر 1993ء	SI SCHIZUSPURIS REFICHLATUS	• BOTRYDCOCCUS	71 FROMEN FRMGLLIS	BE NUMBERS NUMBERLATUS	→# šchizošpuris Parvus	Ú # SCHIZOSPÚRIS I	II SCHIZOSPORIS PSILATA I	2	S PARALECANIELLA S Paralecaniella	- CRESSONTIMERA CONCLANN	5		Z HETERUSFHMERIDIUN HETERUCANTHUN	H HETEROSPHAERIDIUM SULIDA	9 I ISABELIDINIUN ÜRETRÜEUN	UNIDIALSANASIN D	a of toushing and control (st	SI CONUSPINARIULUI SIMINIOONUS	SH CRIBRUFERIDINICH ST	II PALMEOFERICIMIUM CREIMCEUM	SI CIRCULODINIUM DEFLANDREI	I EKACHOSPHAERIDIUN PHRMGHITES	I DONFOCHITINA OPERCULNIA	<pre># JEWIOCHITINH FURIFERH</pre>	I DUDIDININ VERRUCOSUN	IKITNYRÖDININN GLMARUN	CHLMHYDDFHDRELLM NYEI	HETEROSPHMERIDIUM CONJUNCTUM	- SPINIFERITES FURCHIUS RAMOSUS	# (KITHYKUMANUM MARSHALLII PSALATE	NYSTETLANDINIMI PULCHKON	UCUMIDICALLING COSTATA	01 E1STOSPUMERID100	FLIDERNIANIA DEANET
***********	****										-			- 	" ===			2	2 ===:	2 	-1 	4 •==	/1 ===	-7; ====	ני י ===	4 		2 ===	3 (1) 22 22			2	 M ===			-== 		3
1453.0 SWC 1502.0 SWC 1502.0 SWC 1510 CUTTS 1562.0 SWC 1647.0 SWC 1647.0 SWC 1660.0 SWC 1699 CUTTS 1723.0 SWC 1770.0 SWC 1770.0 SWC 1770.0 SWC 1770.0 SWC 1837.3 CORE 1837.3 CORE 1837.3 CORE 1837.3 CORE 1837.3 CORE 1837.3 CORE 1837.3 CORE 1837.5 SWC 1840.3 CORE 1840.3 CORE 1840.3 CORE 1840.3 CORE 1840.3 CORE 1840.49 CUTTS 1943-49 CUTTS 1943-49 CUTTS 1943-49 CUTTS 1943-49 CUTTS 1943-0 SWC 1997-03 CUTTS 2021-27 CUTTS 2035.0 SWC 2061.0 SWC 2098.0 SWC 12098.0 SWC 1210.0 S	6 8 14 7 212 16 192 15 18 12 2 4 8 16 1	x · · · · · · · · · · · · · · · · · · ·		· · · · · · · · · · · · · · · · · · ·	······································			2X • • X12 • 22 • • K • K • K • • • • • • • • • •							X · · · · · · · · · · · · · · · · · · ·	· · · · · · · · · · · · · · · · · · ·	x ·3152x71 ·291223xx33x ·1 · · · · · · · · · · · · · · · · · ·	4 • • • 2 • × 1 • • 31 • • 12 • • 24 • • • • • • • × • • • • × •	· · · · · X · · · · · · · · · · · · · ·	· · · · · · · · · · · · · · · · · · ·	2 • • • × 3 • • × • • • • • • • • • • • •			· · · · · · · · · · · · · · · · · · ·	21111 • • • • • • × 2 • × 1 × • • • • • • • • • • • • • • • •								222352263241%1 • • 21%2%1 • 1 • 2 • 6 • 5 • 5 • 5 • • • • • • • • • • • •		x · · · · · · · · · · · · · · · · · · ·	2	· · · · · · · · · · · · · · · · · · ·	

.

i

	KIOKANSIUH POLYPES	ä	CALLAO I SPHAER I D I UN	MICRODINIUN DRNATUN	UDONTOCHITINA STUBBY	PAL AEOHYSTRICHUSPHORA	ISABELIDINIUN COUKSONAE	CYHAT I OSPHAERA	HILLIQUDIDINIUN	PTEROSPERMELLA AUSTRALIENSIS	KIPHUPHURIDIUM ALATUM	APTEODINIUN GRANNLATUN	CADDASPIINERA MALOSA	HICRODINIUM SP	NELSONIELLA ACERAS	ODONTOCHITINA NO HURMS	CYCLONEPHEL IUN CONPACTUN	JSABELIDINIUN BELFASTENŠĒ	ODUNTOCHITINA CRIBROPODA	CASSIDIUN SP	UCCISUCYSTA SP	OQUNTOCHITINA VERY STUBBY	TRITHYRODINIUM RETIC "THICK"	APTEN SP	ISABELIDINIUN RECTANGULARE	AMPHIDIADENA DENTICULATA		JRCULODINIUN SOLIDA			SUSPEC	RITHVRODINIUN THICK UERMIC	0L [605PHHER]01UM ULCITUTIONUU Soundugia Setudisa		ESCHARISPHMERIDIUM SP		
*********	-	OLIGOSPHAERIDIUM PULCHERRIMUN	CALLA	HICRO	ODONT	PALAE	I SABE	CVHAT	нгг	PTERO	NI PHO	APTEO	CHODH	HICRO	HELSO	INDOO	CVCLO	ISABI	NOOD	CASS	00013	NOOD	TRIT	APTE	1 SAB	наны	CHLA	CIRC	CORO	1560	TRIT	TRIT	0110		E S CI	1 sh	
	6. M	9	Ţ				222 17		÷	9 9	0 0 7	00	5	27	2 2 2		12 22 2 10 10		3,1	- 02 20 20		9			10	+ •9	10 10	-0 -0	,	0		2	2	, M		ž	
																-			***	-	***		4 2 2			***			****								
63.0 SWC	:	•	•	:	:	:	:	:	:	:	•	:	:	:	:	:	:	:	:	:	:	:	:	:	•	:	:	:	:	:	:	:	•	-			
94.0 SWC	•	•	•	•	•	•	•	•	•	1	•	•	•	:	:	:	:	:	:	•	:	:	:	:	:	:	:	:	:	:	:	:	:		 		
27.0 SWC	:	:	:	:	:	:	:	:	:		:	•	•	:		•	•	•	•	•	•	•	•	•	•	•	•	:	:	:	:	:	:	:	• •		•
51.0 SWC 60.0 SWC	:	•	:	:	:	:	:	•	•	:	:	:	:	ż	:	:	:	:	:	:	:	:	:		•	•	•	•	•	•	•	•	•	•	•	•••	
83.0 SWC 10.0 SWC	•	•	•	•	•	•	•	•	•	•	•	:	:	:	:	:	:	:	:	:	:	:	:	:	:	:	:	:	:	:	:	:	:	•	•		•
38.5 SWC	:	•	:	:	:		ż	: :		:	•	•	•	•	•	•	•	•	•	•	•	•	•	•	:	:	:	:	•	z	?	:	:	:	•	•••	•
97.0 SWC 54.0 SWC	:	:	•	:	•	. X	•		:	:	:	:	:	:	:	:	:	:	•	:	:	:		•	•	•	•	•	•	•	•	•	•	•	•	• •	•
91.0 SWC	•	•	•	•	•	2	•	•	•	•	•	X	•	•	1	:	:	:	:	:	:	:	:	:	:	:	:	:	:	:	:	:	:	:	•	•	•
54.0 SWC 05.5 SWC	•	:	:	:			•		•	•		•			X	•	•	•	•	•	•	•	•	•	•	•	•	•	•	•	•	•	•	:	•	• •	•
49.0 SWC 66.0 SWC	ż	1	:	•		i	:		:	:	:	:	:	:	x x	:	:	:	:	:	:	:	:	:	:	:	:	:	:	•	•	•	•	•	•	•	•
79.0 SWC	•	•	•	•	•	. 1	•	•	•	•	•	:	:	:	X 1	:	:	:	•	•	:	•	х •	:	:	:	:	•	:	:	:	:	:	:		•	•
20.0 SWC	:	:	:	:			÷ .			•	•	•	•	•	3	•	•	•	•	•	•	•	•	•	:	:	:	:	:	:	:	:	:	:	X 2	•	:
60.0 SWC	1	:	1				1				:		:	:	5	•	:	:	:	:	•		:	•	•	•	•	•	•	•	•	•	•	•	x	•	•
98.0 SWC	•	•	•	•		. 1		. 1		•	:	:	:	:	4	•	:	X X	- X - 4	:	:	x	x	:	:	x	:	:	:	:	:	•	:	:	x	•	•
51.0 SWC	:	:	:	•			i.	• •	•	-	•	•	•	•	•	•	•	X	÷	•	•	X	X 2	•	:	x	:	:	:	:	:	•	:	:	:	:	:
98.0 SWC 10 CUTTS	:	:	1			: ;	i :	•••		•		:	:	:	i	:	:	4	ĩ	:	:	•	x	:	•	•	•	•	•	•	x	•	•	•	•	•	•
53.0 SWC	•	•	-	•	•	•	. 1	1.			•	•	:	:	:	:	•	:	х	:	:	:	:	:	ż	:	:	:	:	:	:	•	:	:	:	:	
5) TUTTS		-	i			3	•	• •			•	•	•	•	1	•	•	X	1	•	•	•	1	:	X.	:	:	:	:	:	:	:	:	:	:	:	:
SINC		:	•		•		-	••••										:	;		•	•	•	•	;	;	•	X	•	•	÷	•	•	2	•	:	:
616 CUTTS 629.0 SWC	•	•	•	• •	•	. 2	ĸ.	•	•••	• •	•						· •	•					•	:			:	X 5	:	:				•	•	•	•
647.0 SWC	:		. :	x	•	:	i			•	•	•	•	•	•	•	•••••	•	•	•	•	•	•	•	:	:	•	5	•	:	:	:	:	:	:	:	:
660.0 SWC 690.0 SWC	-			•	:		2 1	:	:	:	•	•	i	•			•••				•	•	• •	•	•	•	x	•	•	•	÷	•	•	:	:	:	:
699 CUTTS 723.0 SWC	1			ż		X .	x	•	•	i	•	•	•	•	•	•	: ;	έ.							:	:	:	i	:	:	•	•	•	•	•	•	ż
747.0 SWC 766.0 SWC	3		-	-	•	-	;	•	:	•							•									•		ż			•	-	:		•	1	•
790 CUTTS	2	2 3	ĸ	i	x			:		2	•	•												S X		•	- 1	z	•	•	•	•	•	X	x	•	•
805.0 SWC 820 CUTTS		ι. ι	x	ż	:	ż	ż	:	:	х	:		I	•	. :	x	•	• •						. 7	X	•	X	3	X	?	X	3	•	•	•	•	•
837.3 CORE 838.1 CORE		•	•	•	•	•	•	•			:						•	•	•									•	:	•	•	•	:	:	:	•	:
839.7 CORE		•	•	•	•	:	:	:	:	•			•				•	•	•	•	•	•	•	• •	•	•	•	•	•	•	•	•			•		
840.3 CORE 872.5 SWC		•	•	•	:	•	ż	:	:	:	-	-						x						X				•	•	•	•	•	•	• •	•	•	•
886-89 CUT		i	•	÷	•	-	•	-				-	x	-	-		•		•	•			•	r 7													
943-49 CUT		-		•	•	X	•	:	•	•	•	•	•	•	•	X	:	•	•	•						:	•	:		:	:	•	•	•	•	-	٠
947.5 SWC 997-03 CUT		•	:	-				•						-		1.		1 3	X :	X		•	•		•	•	•	•	•	•	•			:			
021-27 CUT 035.0 SWC		X 3	:	X	:	:	ż	•	•	X		x	*	•	Ψ.								-		_							••••	•	•	•	•	•
061.0 SWC		1	•	•	•	•	•		1			ĩ								•	•	•	•	· ·	•	•	•	•		•		•	•	•	:		
1093 CUTTS		:	•	x	x	x		:	•	•	•	-	-	-	-		-																	:		•	
2098.0 SWC 2101.0 SWC		ż	ż	:	:	:	:	:	:	:	-	-	•	•	•	•	•	•	•	•	•	•	•	•	•				•	•		:	:	•	•	•	•
2102 CUTTS 2105 CUTTS		:	:	:	:	:	:	•	:	:	•			•	•	•	•	•	•					•										•	•	•	•
2117 CUTTS 2123.0 SWC		•	•	•	•	•	•	•	•	:	:	-					:						-										•		•	•	•
2142.0 SWC		:	•	:	:	:		:		•	•		•			•	•	•	•		-					•		•				•		•	•	•	
2150 CUTTS 2157.5 SWC		:	:	:	:	:	:	•	•	:	:	•	•							-	-													•		•	•
2180 CUTTS 2212.5 SWC		:	•	•	:	:	:	:	:	:	•		•••									•		•	•	•	•	•					•	•	•	•	
2222 CUTTS		•	•		•	•		•	•	-										-	:			:		•		•	•••					•		•	
2261 CUTTS 2277 CUTTS		:	:	:	:	:	:	:	:	:															•	•	•	•					•	•	•	•	
2' 5 SHC 2' CUTTS		:	:	:	:	•	:	:	•	:	:	•	•	•		•	•	•	•	:				:	•	•	•	•						•	•		
2321.0 SWC 2324 CUTTS		•	•	•	•	•	•	•	•	•	•	-	-	-			:			:					•			•	•	•	•		•	•	•	•	
2333 CUTTS		:	:	:	:			•															•	•	•	•	•	•				•••		:	:	•	
2354 CUTTS 2360.0 SWC		:	:	:	:	•	:	:	:	:	:		-							•	•	•	•	•	•	•	•	•	•	•	•		•	•	•	•	
2392.5 SWC 2408 CUTTS		•	•	•	•	•	•	•	•	•	•	•	:	:	:	:			:	:	:	:	•	: : :		•	:	:	:	•	•	• •		:	:	:	
2412.0 SWC		:	•	:	•	:	•	:		•	•		:	•	•	•	•	•	•	•		:	•		<u>^</u>		:		:		:	•	: :	:	•	:	
2425 CUTTS		•	•	•	•	•	•	•	•	•	•	•	•	•	•	•	•	•	•	•	•	-	-	270 240 241	·												

-

	HVSTRICHODINIUN FURCATUM	I ISABELIDINIUN BALMEI	TRITHVRODINIUN FINE GRANULATE	H MENASCUS CERATOIDES	I CHATANGIELLA SUERDRUPIANA	I DISPHAERIA HACROPYLA	IL CONDEPINAERIDIUN TUBULOSUN	I TRITHVRODINIUN HARSHALLII	I IRITHVRODINIUN PUNCTATE	. KENIKOON AUSTRALIS	CHMTANÚIELLA TRIPARTITA	E CHATANUIELLA UICTORIENSIS	ŠPIMIDINIUM SP	ISMBELIDINIUN RECTANGULARE CONTRACTUN	TANVOSPHAERIDIUN SALPINX	GILLINIA HYHENOPHORA	HETEROSPHAERIDIUM LATEROBRACHIUS CI	ISABELIDINIUN THUMASII	ISABELIDINIUN TRIPARITA	UDUNTOCHITINA OBESOPORIFERA	DICOMODINIAN PUSILLUN	DINOGVNNIUM ACUMINATUN	TRITHYRODINIUN	AREOSPINERIDIUN SUGGESTIUN 	MADURADINIUN PENTAGONUN	EUCLADINIUM NADURENSE	MELSÚNIELLA TUBERCULATA	MELSÚNIELLA SEMIRETICULATA	AREOLIGERA SP	ISABELIDIMIUM PELLUCIDUM	KIOKANSIUN SP	MAMUNIELLA CORONATA	HANUMIELLA DRUGGII	I TANYOSPHAERIDIUN "GRANULMTUN"	CURDUSPHHERIDIUM INODES	DILIVHE	ANDREA SP	EUCLADUPYXIS PEMICULATA
	2		*==			7 7	2 2 1 = = = =		9 2 3			3				, , ,	, m 7 1111	Ţ.	, , ,	, 	~; ===	, ,	* *			102		ā	5		6	109	103	0	Ξ	112	=	
A667 0 000	•	•	•		•	•	•	•	•			•					•			•	•	•	•		•	•												
0563.0 SWC 0594.0 SWC	:	:	:	:	:	:	:	:	:	:	:	:	:	:	:	:	:	•	:	:	:	:	:	:	:	•	•	•				•	•	•	÷		x	•
0617.0 SWC 0627.0 SWC	:	:	:	:	:	:	:	:	:	:	:	•	:	:	:	:	:	•		•	•	•	•	•	•	•	•	•	•	:	:	:	•	:	x	•	:	:
0651.0 SWC 0760.0 SWC	:	:	:	:	:	:	·	•	:	:	•	•	•	•	•	•	•	•	•	•	•	•	•	•	•		•		:	•	:	:	:	:	x	x	x	:
0783.0 SWC 0810.0 SWC	•	•	•	•	•	•	•	•	•	•	•	•		•	•	:	:	•	•	:	•	:	:	:	:	:	:	:	:	:	5	30	i	ż	х •	x ·	1	?
0838.5 SWC 0897.0 SWC	:	:	:	•	:	:	•	:	:	:	:	:	:	:	:	:	:	:	:	:	:	:	:	:	:	:	:	:	ż	ż	:	•	:	:	:	:	:	:
0954.0 SWC	:	:	:	:	:	:	:	:	:	2	:	:	:	:	:	:	:	:	:	:	:	:	:	ż	:	:	•	ż	•	•	•	•	•	•	•	•	•	•
0991.0 SWC 1054.0 SWC	:	:	:	:	:	:	:	•	:	7 X	:	:	:	•	•	•	•	•	•	•	•	•	•	;	1	x	ż	•		•	:	:	:	:	:	:	:	:
1105.5 SWC 1149.0 SWC	•	•	•	·	•	•	•	•	•	X	•	•	•	•			:	:	:	:	÷	:	:	•	x	x	X	:	:	:	:	:	:	:	:	:	:	:
1166.0 SHC 1179.0 SHC	:	:	:	:	:	:	•	•	x	•	:	:	x	:	:	:	:	:	:	:	х	:	:	:	х	х	х	•	:	:	:	:	:	:	:	:	:	:
1193.0 SWC	:	:	:	:	:	:	:	:	:	:	:	:	X 1	:	:	:	ż	:	:	:	:	:	:	i	i	:	:	:	•	·	•	•	•	•	•	•	•	•
1220.0 SWC 1260.0 SWC	:	:	:	:	:	:	:	:	:	:	•	•	x	•	•	•	?	•	•	x	•	x	1	•	•	•	•	•		:	:	•	:	:	•	•	:	•
1271 CUTTS 1298.0 SWC	•	•	•	•	•	•	•	•	•	•	•	•	•	:	:	:	•	•	:	x	:	:	:	:	:	:	:	:	:	:	:	:	:	:	:	:	:	:
1325 CUTTS	:	:	:	:	:	:	:	:	÷	:	:	:	:	:	:	:	:	:	:	ż	х •	:	:	:	:	:	:	:	:	:	:	:	:	:	:	:	:	•
1398.0 SWC	:	:	:	:	:	:	:	:	1	:	:	х	:	:	:	:	•	х	X ·	:	:	:	:	:	:	:	:	·	•	•	•	•	•	•	•	•	•	•
1410 CUTTS 1453.0 SWC	:	:	:	:	:	:	:	:	X	•	•	•	•	•	•	1	x	•	•	•	•	•	•	•	•	•	:	•	:	•	:	•	:	:	:	:	•	:
1502.0 SWC 1510 CUITS	ż	•	•	•	•	•	•	•	•	•	:	:	÷	ż	i	:	:	:	:	:	:	:	:	:	:	:	:	:	:	•	:	:	•	:	:	:	•	:
1562.0 SWC 1597.0 SWC	•	:	:	:	:	:	:	:	:	:	•	•	•	:	:	:	:	:	•	:	:	:	:	:	:	:	•	:	:	:	:	:	:	:	:	:		:
1616 CUTTS	:	:	:	ż	:	:	:	•	:	?	:	•	:	•	:	:	:	:	:	:	:	:	:	:	:	:	:	:	•	•	•	•	• *	•	•		· • • •	•
1629.0 SWC 1647.0 SWC	:	:	х	:	:	:	ż	i	i	:	:	:	:	:	•	•	•	•	•	•	•	•	•	•	•	•	•	•	•	•		•			•	•		•
1660.0 SWC 1690.0 SWC	•	•	•	•	÷	;	٠	•	•	•	•	•	•	•		4	:	•.	:	:	:	:	•	•	:	:	:	•	:	•	•	•	:	:	:	:	•	•
1699 CUTTS 1723.0 SWC	İ	İ	i	i	•	•	•	•	•	:	•	:	:	:	:	•	:	:	:	:	:	:	:	:	:	:	•	•	:	•	•	:	:	•	:	•	•	•
1747.0 SWC	:	:	:	:	:	:	:	:	:	:	•	:	:	:	:	:	•	:	:	:	:	:	:	:	•	•	•	•	•	•	•	•	•	•	•	•	•	•
1766.0 SWC 1790 Cuits	:	• :	:	:	:	:	:	:	•	•	•	•	•	•	•	•	•	•	•	•	•	•	•	•	•	•	•	•		•	•	:	::	:	:	•	•	•
1805.0 SWC 1820 CUITS	•	•	•	•	•	•	•	•	•	•	•				:	:	:	:		•		:	:	:	:	:	:	•	:	•	•	:	•	:	:	:	•	•
1837.3 CORE	:	•	:	:	:	:	:	:	:	:	:	:	:	:	:	:	:	:	:	:	:	•	:	:	:	:	•	•	•	•	•	:	•	:	•	•	•	•
1838.1 CORE 1839.7 CORE	:	:	:	:	•	:	:	:	:	:	:	:	:	•	:	:	:	:	:	:	:	•	•	•	-	•	•	-	•	•	•	•	•	•	•	•	•	•
1840.3 CORE 1872.5 SWC	:	•	:	•	•	•	•	:	•	•	•	•	•	•	•	•	•	•	•	•	•	•	•	•	•	•	•	•			•	:	:	•	:	:	•	•
1886-89 CUTTS 1910-16 CUTTS	•	•	•	•	•	•	•	•	•	•	•	•		•	:	:	:	:	:	:	•	:	:	:	•	•	•	:	:	•	•	•	:	•	:	:	:	•
1943-49 CUTTS 1947.5 SHC	•	•	:	:	:	:	:	:	:	:	:	:	•	:	:	:	:	:	:	:	:	:	:	:	:	:	:	•	:	•	•	:	:	:	:	:	:	•
1997-03 CUTTS	:	•	:	:	:	:	:	:	:	:	:	:	:	:	:	:	:	:	•	:	:	:	-	:	-	:	•	•	•	•	•	•	•	•	•	•	•	•
2021-27 CUIIS 2035.0 SWC	:	:	:	:	•	•	:	:	:	:	:	:	:	•	:	•	•	•	•	•	:	•	•	:	•	•	•	•	•	•		•	:	•	•	•	•	•
2061.0 SWC 2084 CUTTS	:	•	•	•	•	•	•	•	•	•	•	•	•	•	•	•	•			:	:	:	:	:	:	•	•	•	:	•	:	:	•	:	:	•	•	•
2093 CUITS 2098.0 SWC	•	:	•	:	:	:	:	:	:	:	:	:	:	:	:	:	:	:	:	:	:			:		•	•		•			•	:	:	:	•	•	•
2101.0 SWC	:	:	:	:	:	:	:	:	:	:	:	:	:	:	:	:	:	:	:	:	:	•	:	:	:	•	•	•	:	-	•	•	-	•	•	•	•	•
2102 CUTTS 2105 CUTTS	:	:	:	:	:	:	:	:	:	:	:	:	:	:	:	:	:	:	:	•	•	•	•	•	•	•	•	•	•	•	•	•	•		:	•	•	•
2117 CUTTS 2123.0 SWC	•	•	•	•	•	•	•	•	•	•	•	•	•	•	•	•	•	•	•	•	•		•	:	-	•	•	-	:	-		•	:	:	:	•	•	•
2142.0 SWC 2150 CUTTS		•	•		:	:	:	:	:	:	•	:	•	:	:	:	:	:	:	:	:	•	-	:		•	•	-	•	•	•	•	:	:	:	•	•	•
2157.5 SWC	:	:	:	:	:	:	:	:	:	:	:	:	:	:	:	:	:	:	:	:	:	:	:	•	•	•	•	•	:	•	•	•	•	•	•	•	•	•
2180 CUTTS 2212.5 SWC	:	:	:	:	:	:	:	:	:	:	:	:	:	:	•	:	:	•	:	:	•	:	•	:	•	•	•	•	•	•	•	•		•	•	•	•	•
2222 CUTTS 2261 CUTTS	:	:	•	•	•	•	•	•	•	•	•	•	•	•	:		÷	•	•	:	•	-	-	:		•	-		•	-	•	•	•	•	:	•	•	•
2270 CUTTS 2294.5 SWC	•	•	•	•		•			•	•		:	•	:	•	:	:	:		-	-	•	-		•	•		•	•	•	•	•	•	:	:	•	•	
2318 CUTTS 2321.0 SWC	-	:	•	:	:	:	:	:	:	:	:	:	:	:	:	:	:	:		:	•			•		•	•		•	-	•	•	•	•	•	:(•
2324 CUTTS	-	:	•	:	:	:	:	:	:	:	:	:	:	:	:	:	:	:	:	:	:	:	•	•		 •	-	•	-		-	•	-	•	•		•	•
2333 CUTTS 2354 CUTTS	:	:	•	:	:	:	:	:	:	:	•	:	•	•	•	•	:	•		·			••	-	•	-	•	-	•				•	•	•	•	•	•
2360.0 SMC 2392.5 SMC	•	•	•	•	•	•	•	•	•	•	•		•			:			•				•	:	-	•	•	•	•		•	•	•	:	•	• ·	•	•
2408 CUTTS 2412.0 SWC	•	•		:	:	:	:	:	:	:	•	:	:	:	:	:	:	:	:	:	•	:	•	:	:	•	•	•	•	•	•	•	:	•	•	•••	•	•
2425 CUTTS	:	:	:	:	:	•	:	:	:	:	:	:	:	:	:	:	:	:	:	:	-			-		-	•	-	•		•	•	•	•	•	•	•	•
																																						-

•

						TUN					ETTIFORMIS	м						ш	MUMAG	05US	9			115	LUGBKGUK HE	US.						RCTICUS	Ξ	ORGANI I	ALUS	CLAVATIDITES	1 I CUL O\$US	ns	.0	sus	IYUS		
	SEPTATA	•	DELICATA	01000101		DIVARICATUN	HARGARITA	SERUM		VECTENSE	cf MEDUSETT	NUNGRONON	087 I GUI PES	BIFOLARIS		-	PACHYCERAS	AUSTRALENSE	UN CAPRICORNUN	ES VERRUCOSUS			IES UNN'IEKI	res turbatus	1165	ES STRIMTUS	AUSTRAL 15	NINOR	GRAND1S			ITES ANTAR		JUBATUS, NORGAN	MICROSACCATUS	AUSTROCLA	ES TRIORETICUL	RETICULATUS	TR I QUE TRUS	SPINULŪSUS	5 HOLGDICIYUS	ES	
	HAFNIACYSTA SI	NU I NI UU	THALASSIPHORA			GLHPHYROCYSTA	ISOCVSTA HAI	ES COLLIGERUM			GLAPHYROCYSTA	1 WUINIDO	DEFLANDREN OBI			R I CHOSPHAN	DEFLANDREN PAG	PTEODINIUM A	REOSPHAERIDIUM	AEQUITRIRADITES		ARAUCARIACIES	CHLL [ALASPURITES	ALL I ALASPOR I TES	CICNTRICOSISPOR	CRVBELOSPORITES	CYATHIDITES A	CVATHIDITES N		CISPORTES	SPORTIES	IL CROCACHRY FOLTES	SHUNDACIDITES	ERUTRILETES	UDUSPORTTES	ETITRILETES	TRILOBUSPORITES	RIPOROLETES	VELO\$PijR1TES	AEQULTRIRADITES	ALNE I SPUR I TES	8 KE TR SPOR TES	
		OPERCUL					ש. יייי	DIPHVES	==	***		I APECT	. = =					2 221	ح د = = = :	***				ن ===									***	ے 1222	ے 1211ء	ية 1211					0 ===:		=
		-					1120	12			123	121	125				871	1 Z 9	2					7 M -	#135		137	138	2				M + ====	† † ===	57 7 1 1 1 1 1	+			67 	120		132	=
3.0 SWC 4.0 SWC	•	i	•	:	X	:	:	:		:	x	•	x			:	x	ż	ż.	•		•	•	:	•	•	3 2	4		3 2	8	7	2		4	i 1	•	•	•	:	•	•	
7.0 SWC 7.0 SWC	i	1 3	:		x	:	ż	x	:	ż	i	х	х		2 •	1	:	:	:		•	1	:	•	:	:	212	7	1	2 1) . L1 . L4 .	3	•	•	432	X 1	:	•	•	:	•	•	
.0 SWC .0 SWC .0 SWC	i	i	x				:			:	:	:			•	:	:	:	:			4 X	i	:	:	:	1	4			24 .	2	2		4	1	:	:	:	:	:	:	
.0 SWC	•	•	•		•	•	•			•	•	:			•	•	•	•	•			1 X	2	:	•	•	2 3 4	5		12 2	L7 .	6				3	:	:	:	:	•	:	
.0 SWC	:	:	•		•	:	:	•		:	:	:	•		•	:	:	:	:	•		i	X	:	:	:	2 2	5	5 3	3 3	L5 .	. 2	1		3	4 3	:	:	•	ż	•	:	
.0 SWC .0 SWC .5 SWC	:	:	•		•	:	:	•	•	•	:	•	•	•	•	:	:	:	:		•	37	•	•	:	•	1 3 3	1	1	4	L4 L7 L2 :	. 1	.2 1 .1 2 1 1		4	Z 1 ¥	:	i	•	•	•	•	
5.5 SWC).0 SWC 5.0 SWC	•	•	•		•	•	•	•		•	•	•		•	•	•	•	:	•		•	22	i	:	:	:	3	4	L 1	5 3	20	. 6	5 1	1	14	0 î 1	•	•	•	•	•	•	
.0 SWC	:					•	•			:	•	•			•	•	•	•	•		•	1 1	•	:	:	:	4	5	5	5	21 18	. 9		2.	3		•	•	:	:	:	:	
0.0 SWC	:	:			:	:	:			:	:	:			:	:	:	:	•	. 2	X -	1	х •	:	•	:	6	8	3	3	15	. 1		ι.	25	2		•	•	•	:	•	
CUTTS 3.0 SWC 5 CUTTS	•	•	•		•	:	•		•	:	:	:		•	•	•	:	•	•		•	2	i	:	:	•	5	. (5	2	10 11 10			ι.	1 5 2	1	:	•	•	:	•	•	
1.0 SWC	:	•			•	•		•		•			•		•	:	:				•	25	i	:	•		1	. 1	7	3	14	. 8	3 3					i		i			
CUTTS	:				•	:				÷	÷					:	:				•	x	:	:	:		2	: 1	11	3	19 19	. (5 3	ς.	8				•	i	•	•	
2.0 SWC	•	•	•		•	•	•		•	•	•	•	•	•	:	:	:	•			•	1 .	1	•	•	•	34	1	13	1	17 5	. 9		3.		4	•	•	:	1	•	•	
2.0 SWC	:	•		•	:	:	•	•		:	:	•		•	:	:	:	•			•	3	•	:	:	:	2	. 1	8	3	13 26	. 1	13 :	3.	2	1		•	•	· x		:	
TTS JNC	•	:			:	:	:	•	•	:	:	:			•	:	:	:	:	2	K	3 2	1	ż	:	:	2 1 1	5	1	3 3	13 . 28 . 19 .	. 1	0 2 5 2 4 1	2 1	3 2 2	3	:	1	•	•	•		•
7 SWC 0.0 SWC 0.0 SWC	•	•		•	•	•	•			•	:	:			•	•	•			;	r	1 2	:	:	• 2		1 3	7		L 1	17 17 24	. 2			1	2							•
9 CUTTS 3.0 SWC					•	:				•	•	•			•	•	•	•	•		•	ī 10	i	:	:	ż	4 2	1		2 3	14 18	. 1	1 2	2 .	2	i					•		
7.0 SWC 6.0 SWC	•	•			:	:	:			:	:	:	•		•	:	:	:	:	2	ĸ	4 X	•	:	ż	:	2	6	5 1	8 3	L5 L9		12 1		2	1	•						•
0 CUITS 5.0 SWC	:			•	:	:	:		•	:	:	•			:		:	-			•	1	1 X	:	:	•	3 X 4	: 1	L :	2	L1 L5 L5	. 8		2 . L .	2	X		к .	· ·				•
0 CUTTS 7.3 CORE 8.1 CORE	:	•		•	•	•	•		•	•	:	•			-	:	-	•	•		•	25	:	· ;	•	•	7 X 5	1	11	1 :	15 17 13	. 1	16 . 17 1 11 1		3	7 1	X						
9.7 CORE 0.3 CORE				•	:	•				:	•	-		•	•	•	:	•			•	1 3	ż	ż	:	:	1	. 1	4	3	15	. 1	15 1		5		· · .						•
2.5 SWC 6-89 CUTT	s .		, ,	•	•	:			•	•	•			•					•		•	2 6	4		•	•	2	. 8	3	1.	27 11	. 1	15 :	2.		1 7	: .		•				•
0-16 CUTT 3-49 CUTT				•											•	•					•	15	X	3	;	•	3	i 8	3	3	17	. :	20 3). 1.	8	1							•
7.5 SWC 7-03 CUII				•										•	•							1 1 4	1 2	: 1 1	:	•	3		5	1	5 14 14		10 3	 2 . 2 .			•					 	•
1-27 CUTT 5.0 SWC 1.0 SWC	ۍ د			•	:	•								• • •	•	•	•				•	4 8	2	1 2	· i	•			3	4	12 10	. !)) 18	1 3		1		. 3	ι.				•
4 CUTTS 3 CUTTS	•			•	:	:			•	:	•			•	:	:	:	•			•	3	i	:			3		7 13	1 2	25 19	i :	L7 : L7 :	1.3.					ι. ι.		. ;	c .	•
8.0 SWC 1.0 SWC	•			•	•	•			•		•	•	•		•	•	•	•			•	2 3	1 1	1	•	X	1	2 1	19 7	9 3	27 21		7 3	5. K.								с.	•
2 CUTTS 5 CUTTS	• •			:	•	•			-					•	•	•				•		5 2	3	3		•	7	1 1	11	2	12	. :	12 :	1.	. 2							•	•
7 CUTIS 3.0 SWC	•	•		•	:	•				:					•	•					X ·	9 1	i	1	X 1	•		6	6	4	21	•	5 16 : 10 :	 3 . 2 .			ι.				• ·	•	•
2.0 SWC 0 CUTTS 7.5 SWC		•	•	:	•	•				•				•	-	•	•			•	:	5	i	4	·i	•		.2 :	10	12	31	1 !	5	1.							• •		•
0 CUTTS 2.5 SWC	•		•	:	•	:		•	-	:	•				•	•				•	:	3	3	6	1 X			5	10 K	13	21 X	•	14 : •	3. •		L.		с.		с. •	•	•	•
CUTTS	•		• • •	:	:	:				:				•	•	:	•			•	:	43	1 2	3	ż	•	5	1	10 13	8 12	32 33	. :	12	10 6	. 1		τ.		L .	•	• ·		•
0 CUTTS		-	•	•	•	•		•	•	:	:			:	:	:	:			•	1	3 1	.1 	8	:		: 5) :	27	8		x	15	2. 5. 1		2 1	1 3	c i	•		• •	•	•
SWC	•	•	•	:	•	•		•	•	•			•	:		•				•	x 1	X 5 5	R •	R	•	1	. 7	1	Z9		C 2 8	• •	3	X . 16 1 7 1			1 3	t :	2	-	• •		ż
דדובר (דב דדובר 13 ארדובר 13				•		:		•							•	•	•			•	1 X	5 1 2	i	326	6 2 2			3	13 12	4 11	16 16	1	12 10	8) 11 .	ς.		11	1 1				K a	x
50.0 SWC			-	•				•	:		•		•	:					•	•		1 3	1	X		ż		3 : LO :	2 16	14	48 1	•	18	4	12			. :	¢ .			•	•
08 CUTTS			•	•	:			•	:	•	•		•	:	•	•	•		•••	•	X	1	1	2	5	. X			•	•	11 	•	16							•	K 3		x -
S CUTTS	•	•	•	•	•	•		•	•	•	•		•	•	•	•	•		•	•	1	1	2	2	3	2		22 3	26	7	15	1 '	7	4 3	C 1	1 1	2 1	. :	5)		•	•	•

..

.

2

	CICATRICOSISPORITES AUSTRALIENSIS	CONTIGNISPORITES COOKSONIAE	COPTOSPORA URINKLY	COROLLINA TOROSUS .	DI CTYOPHYLL DI 165	DILHYNITES GRANHLATUS	FORAMINISPORIS ASYMMETRICUS	FORANINISPORIS NUNTHAGGIENSIS	ORDENSIS	SENECTOTETRADITES URRINETICULATUS	IPOROLETES SIM	BALHEISPORITES TRIDICTYUS	CERATOSPORITES EQUALIS	COPTOSPORA PARADOXA	CYCADOPITES FOLLICULARIS	FOVEDTRILETES PARVIRETUS	LEPTOLEPIDITES VERRUCATUS	TRIPUROLETES BIRETICULATUS	TRIPOROLETES RADIATUS	DICTYUIUSPUPITES COMPLEN			UITPEISPORITES PALLIDUS Apperanticisporites distogarimatus ci	S S S S S S S S S S S S S S S S S S S	LYCOPODIACIONIES ASPERATUS	CICATRICUSISPORITES FOVEDHUSTRALIENSIS	PILUSISPORITES NOTENSIS	CUNCAVISSINISPORITES PENOLAENSIS	CINGUTRILETES CLAUUS	FORMIINISPORIS DAILYI	LEPTOLEPIDITES HAJOR	PEROTRILETES HAJUS	PETITRILETES FACETUS	STERLESPURITES MALIQUASPURITES	-	VALLIAI.ASPURITES TRILOBATUS
**********	12.0	1 1 1	123	19.0	157	79 19 19	\$ 2 2	0		7	, 7 , 7	10 10 10 10		1+7			120		172	175	174	175	- 7 ÷			190		291	183	79	163					<u>;</u>
**********																	***								**==										••••	•
0563.0 SWC 0594.0 SWC 0617.0 SWC 0627.0 SWC 0783.0 SWC 0783.0 SWC 0783.0 SWC 0783.0 SWC 0991.0 SWC 1054.0 SWC 11054.0 SWC 11054.0 SWC 11054.0 SWC 1120.0 SWC 1179.0 SWC 1127.0 SWC 1271 CUTTS 1298.0 SWC 1271 CUTTS 1298.0 SWC 1351.0 SWC 1351.0 SWC 1351.0 SWC 1502.0 SWC 1502.0 SWC 1507.0 SWC 1507.0 SWC 1660.0 SWC 1597.0 SWC 1660.0 SWC 1507.0 SWC 1660.0 SWC 1597.0 SWC 1660.0 SWC 1777.0 SWC 1660.0 SWC 1766.0 SWC 1766.0 SWC 1766.0 SWC 1766.0 SWC 1766.0 SWC 1766.0 SWC 1766.0 SWC 1766.0 SWC 1766.0 SWC 1767.0 SWC 1766.0 SWC 1767.0 SWC 1766.0 SWC 1767.0 SWC 1766.0 SWC 1790 CUTTS 1805.0 SWC 2001.0 SWC 2001.0 SWC 2001.0 SWC 2001.0 SWC 2001.0 SWC 2001.0 SWC 2001.0 SWC 2001.0 SWC 2102 CUTTS 2105 CUTTS 2106 CUTTS 2107 CUTTS 2108 CUTTS 2108 CUTTS 2108 CUTTS 2108 CUTTS 2208 CUT							· · · · · · · · · · · · · · · · · · ·	······································	· · · · · · · · · · · · · · · · · · ·			· · · · · · · · · · · · · · · · · · ·			·2 ·121 ·2 ·22X · ·21 · · · ·1 · ·31111 · · · · · X ·3 ·312		· · · · · · · · · · · · · · · · · · ·			· · · · · · · · · · · · · · · · · · ·	X · X 2 1 4 5 2 2 2 1 4 3 7 3 7 3 7 3 7 3 7 3 5 3 2 6 3 4 · 1 4 · . 1 4 1 X · X X 1 1 · · ·	······································	1 x 1 x 1 1 . 1 x 1 1	••••×וו×1ו?•×2××××ו2232•1•1•••••×××ו••	····× ···× ···· ···· ··· ··· · ··· · · · · · · · ·	······································								X2X · 1 · 1 XX1 · · · 1 X 1 · · · · · · ·	9188.4425611.32XX.1121	

0563.0 SWC 4	<u>2</u> <u>7</u>
0594.0 SWC 9	; • ; • ;
0594.0 SWC 9	
	. X X . X
	. 1 1 . 3 1 1 1 X 3
0760.0 SWC 1	1 X X
0810.0 SWC	••••
0838.5 SWC 2	••••
0954.0 SWC X 2 X . 4 X X	· · · · ·
1054.0 SWC . 1 X X . X 1	· · · · ·
1149.0 SWC . ? 1 1 . 1	
1179.0 SWC X X ?	
1220.0 SWC 2 1	
1271 CUTTS 1 1	
1325 CUTTS	
1398.0 SWC	
1453.0 SWC	
1510 CUTTS	· · · · ·
1562.0 SWC	· · · · ·
1616 TIS	· · · · · ·
1645 WC	••••
1690.0 SWC	
1723.0 SWC	• • • • •
1766.0 SWC	
1805.0 SWC	•••••
1837.3 CORE	· · · · ·
1838.1 CORE	•••••
1840.3 CORE	· · · · · ·
1886-89 CUTTS	• • • • •
	• • • • • •
1997-03 CUTTS	· · · · · ·
2035.0 SWC	• • • • • •
2084 CUTTS	
2098.0 SWC	
2117 CUTTS	
2142.0 SWC	
2157.5 SWC	
2212.5 swc	
2261 CUTTS	• • • • •
2294.5 SWC	• • • • •
2321.° SWC	
2331 TS	• • • • • •
2360.0 SWC	•••••
2392.5 SWC	•••••
	•••••

	LAEVIGATOSPORITES OVATUS	PIIVLLUCLADIDITES E	APPENDICISTORILES INICONNICHION		LUNEKULUNUSTURIES . 11 106101155 KAITAN	PILYLLOCLADIDITES MAISONII	UVATHEACIDITES TE	PERINOPOLLENITE	CAHEROZONOSPORITES SP	DENSOISPORITES VELATUS	FOUEOGLE ICHEN1101TES	PRUTEACIDITES SP	A CLAUFERA TRIPLEX	HUSTRALOPOLLIS OBSCURIS	CAMEROZOMOSPORITES CHAIENSIS	UUPTOSPORA PILEUSA	NEVESISPORITES	SPINUZÚNOCOLPI (ES PROMIMATUS	NEURNISTRICKIA I	PHINDPOLLENITES PANNOSUS	TRICULPITES UMRIVERRUCATUS	CONTIGNISPORITES GLEBULENTUS	NOTHOFAGIOLTES SENECTUS	CICATRICOSISPORITES NEGN AUSTRALIENSIS	UICTYOTOSPORITES SPECIOSUS 1	# RETITRILETES CIRCOLUMENUS *	TRICULPITES SP	MSIEROPOLLIS MSIEROIDES	UPNAMENTIFERA SENTOSA	TRICULPORITES APOXYEXINUS	TRICULPITES GILLII	INIERULOBITES INTRAVERRUCATUS	NÜTHUFHÜIDITES PROTU SENECTUS	URNIMENTIFERA MINIMA	PRÚTEACIDITES LARGE	DILHVMITES TUBERCULHTUS	CICMIRICOSISPORIIES RADIATUS	P
***********						;	1,0		200	107	202	203	504	#702	÷0?	207	208	204	220		1713	× 17	÷ 17	512	-51¢	1217	1218	513	220	22	222	577		225	277	22		
	:	•	•	•	•	•				•	•	:	;	•	•	•	•	•	•	•	•		•	•	•	٠	;	•	•	٠	;	•	•	•	•	ż	•	
0563.0 SWC 0594.0 SWC 0617.0 SWC	5 1	:	•	•	•	. 1	L. L.		•••	:	:	9	1 2 7 1	:	:	:	•	:	:	:	•	•	•	•	•	:	÷	•	•	:	1 1	•	:	•	:	4	•	
0627.0 SWC 0651.0 SWC	Ż	:	•	•	•		3.		•••	:	i	6	1	2 3	· x				i	:			÷		:	:	:	:	:	:	1 2			:	:	3	÷	
0760.0 SWC 0783.0 SWC	ī										:	7 20		ī	ż	•	•	•	•	•	•	•	•	•	:	•	•	•		•	12	•	•	•	•	3	•	
0810.0 SWC 0838.5 SWC	•		•	•	•		2				•	6	•	i	1	•	·	•	•	•	•	•	ż	•	•	•	•	•	i	•	•	·	•	•	6	1 2	:	
0897.0 SWC 0954.0 SWC	i 1	•	•	•	•							14		1 X	×	•			•		•	•	4		x			÷	x	x	Ž	÷	•		2 3 1	1 2	:	
0991.0 SWC 1054.0 SWC	i	:	•	•	•					ż		4	X	1	1	x		:				•	1 X	:	x	:			1 2		XX				4	ż	•	
1105.5 SWC 1149.0 SWC	i			•		. !	5.		i .	:		10	0 1 2	3	ī	:					÷	÷	?		x				ī	ż	i	÷	÷		1 2	5 2	÷	
1166.0 SWC 1179.0 SWC	x 2		•				1.21	, L			•	2 3	1	1 3 2	- X - 1	X 1	•	:	•	•	•	•	•	:	X	:	i	•	•	•		÷	•	i	1 2 2 X	ż	•	
1193.0 SWC 1220.0 SWC	ī	:	•	•	•	•	3.		•••	•	:	3	i	3	x	•	•	÷	•	ż	:	:	ż	:	:	:	:	•	•	:	:	•	:	ż	X 1	5 1	:	
1260.0 SWC 1271 CUTTS	1	•	•	•	•	-	2.	•	•••	•	:	2	i	2	i	:	•	:	•	:	:	:	•	÷	:	•	:	•	•	•	•	:	:	1	2 [.] 3	4	ż	
1298.0 SWC 1325 CUTTS	•	•	•	•	•	•		Ĺ	•••	•	•	5	1	1	x	•	•	•	•	i	•	•	•	•	•	•	•	•	i	•	ż	•	Ś	•	x	1	•	
1351.0 SWC 1398.0 SWC		:		•	•	. :	3.					4	:	ī	:	ż			•	:	:		•	•	•		•		:	ż	:	i	1 2	x	:	•	•	
1410 CUTTS 1453.0 SWC	•	•	•	•	•		1.		•••	•	•	4	i	2	•	•	•	•	•	•	•	•	•	•	×	•	•	•	X	ż	x	·	•	•	•	•		. .
1502.0 SWC 1510 CUTTS	•	:	•		•			. 1		•	•	;	1	;	•	•	•	·		:	:	•	•	•	•	•	:	;	x					•		•	(
1562.0 SWC 1597.0 SWC	i	:	•		•		x	: 1	i :		•	•	i	-	•	:	:	:	:	:	:	:	:	:	:	:	:	•	•	:	:	:		:		•		-
1616 CUTTS 1629.0 SWC	•			•	•			2	2.	•		x	x 1		÷	•	·	÷	•	•	÷	•	•	÷		•	•					•	•		:		:	
1647.0 SWC 1660.0 SWC	;	•	: :	K	•							:	i		÷	•	÷	•	•	•	÷	•	÷	•	•	•	•	•			•	•	:	•		-	:	
1690.0 SWC 1699 CUTTS	ī	•	•	•	•								x 2	i	•			÷	•	:	•	•	•	•	•	•	i		•		•	•			•			
1723.0 SWC 1747.0 SWC	ż	•	•		•					•	•	•	1	•	•	:		:	:	•	:	÷	:	· x	:	:	:	:	•	•		•	: •		•	•	•	
1766.0 SWC 1790 CUTTS	•	•	-	•	-	. 1				•	•	÷	X				•	•	÷	÷	•	:		•	•	x	÷	:	•	•		•		•		:	÷	
1805.0 SWC 1820 CUTTS	x	i	•	7	•		; -		: :		•	•	x	x		-	:		÷		:	•	×	x	7	÷	•	•	•				•	•	-	-	•	
1837.3 CORE 1838.1 CORE	•	-	•	•	-					•	•	•	x		•	•	•	•	•	•	•	•	•		•		•	•	•	•	•	•		•				
1839.7 CORE 1840.3 CORE	:	i	:	• • 7	•		2.					:	ż				:	:		:	:		÷	:	:			:	:	:	:		4.		÷	:	:	
1872.5 SWC 1886-89 CUTT	s .	x		-	•	. :	с х 3 .			•	•	•	•	•			:	:		:		x	•	:	:		•	•	•	•	•	•	•	•	:	:		
1910-16 CUTT 1943-49 CUTT	S .	•	•	•	1					•	•	2	:	1	•	X		•		•	i			•	•	•	•	•	•	•	•	•	•	•			•	
1947.5 SWC 1997-03 CUTT	4 5.	1	:	-			2.		• • • •	:	:	X 1	1	X	:	•	•	•	:	ż	•	•	•	•	•	:	•	•	:	•	:	:	•	:	:	:	•	
2021-27 CUTT 2035.0 SWC	5. 1	i	:						· ·	:	:	:	X	1	:	:	•	:	2	:	:	:	:	:	:	:	:	:	:	:	:	:	•	:	:	:	:	
2061.0 SWC 2084 CUTTS	5	2	X .	ż	•		κ. κ.		 	:	:	i	X	:	ż	• x	1	X	:	:	:	:	:	:	:	:	:	:	:	:	:	•	:	:	:	:	:	
2093 CUTTS 2098.0 SWC	•	ż	X.	X		1 2	к. 	, . ,	 	:	:	1	1	1	:	:	:	:	:	:	:	:	:	:	:	:	:	-	:	:	-	:	:	:	:	:	:	
2101.0 SWC 2102 CUTTS	:	:		2 7	•	•	i :	, . ,	 	:	:	X	1 X	-	:	:	:	:	:	:	:	:	:	:	:	:	:	:	:	:	:	•	:	•	•	:	:	
2105 CUTTS 2117 CUTTS	i	ż	•	1	:		3. x.		: ż	ż	i	2 X	:	•	:	:	:	:		:	:	:	:	:	:	:	:	:	:	:	-	:	:	:	:	:	:	
2123.0 SWC 2142.0 SWC	14	ż	ż	•		•	: ;		1. 	:	:	:	:	•	•	:	:	:	:	:	:	:	:	:	:	:	:	:	:	:	:	:	:	:	:	:	:	
2150 CUTTS 2157.5 SWC	iı		:	•	2	? •	7. 			:	•	-	:	•		:				:	:	:	:	:	:	:	•	•	•	-	:	:	:	:	:	•	:	
2180 CUTTS 2212.5 SWC	1	X :	X .	X •	:	•	 		•••	:	•	:	:	•	•	:	•	:	:		:	:	•	:	:	:	:	•	:	•	•	:	•	:	•	:	:	
2222 CUTTS 2261 CUTTS	X •	1 •	:	:	•	•	 		•••	:	•	:	:	:	:	:	:	:	:	:	:	:	:	:	:	:	:	•	:		:	:		:	:	:	, ·	
2270 CUTTS 2294.5 SWC 2318 CUTTS	:	:	:	:	•	:	• •	-	· ·	:	:	:	-	:		:	:	:	:	:	:	:	:	•	:	:	•	:		:	:	:	:	:	:	:	`= ·	•
2318 CUTTS 2321.0 SWC 2324 CUTTS	•	:	:	•	:	•	• •	•		:	:	:	:	:	:	:	:	:	:	-	-	:	-	:	:	:	•		:	-	-	:	:	•	•	•	•	
2333 CUTTS 2354 CUTTS	•	•	•	:	•	•	• •	•		:	:	:	:	:	:	:	:	•	:	:	:	:	:	:	:	•	:		:	•	•	•	•	•	•	•	•	
2360.0 SWC 2392.5 SWC	:	•	•	:	•	•	• •	•	•••	:	•	:	:	:	:	:	:	:	:		:	:		:		-	:	-			•	:	•	•	•	•	•	
2408 CUTTS 2412.0 SWC	:	•	•	•	•	•	• •	•	•••			•	•		:	:	•	:	:	:	:		•	:	•	•	:	•	•		•	:	:	:	•	:		
2425 CUTTS	•	•	:	:	:	•	•		•••	-			:	:		-	•	:	:	:	•		:	:	•			-				-	:	:	•	•	•	

PRUTEACIDITES TUBERCULIFORMIS PERIPOROPOLLENITES VESICUS **DAHARUENS** ORTHOTE LCHUS BEAUPPEADITES TRIGONALIS **GTHAVENSIS** INCURVATIS PACHYPOLUS ARCUATUS KOP1EHS1S DIVERSUS URNATUS PER I PDROPOLLENI TES NDB TREPORUPOLLENTES TETRACOLPORITES BANKSIERE IDITES PRUTEACIDITES PROTERCIDITES IIAL VAC I POLL IS PRUTEACIDITES PPOTENCIDITES PRUTEACIDITES PROTENCIOI1ES TRICOLPORITES CUPANE IDI TES 783 **8** 2784 274 2001 187 2751 1778 567<u>1</u> 10 9 N 169 1.1 238 17 10 72 74 · · · · · · · · 0563.0 SWC 0594.0 SWC 0617.0 SWC 0627.0 SWC 0651.0 SWC 0763.0 SWC 0810.0 SWC 0838.5 SWC 0954.0 SWC 0954.0 SWC 1054.0 SWC 1054.0 SWC 1105.5 SWC 1149.0 SWC 1120.0 SWC 120.0 SWC 1351.0 SWC 1351.0 SWC 1351.0 SWC 1352.0 SWC 1502.0 SWC 1502.0 SWC 1510 CUTTS 1562.0 SWC 1510 CUTTS 1629.0 SWC 1616 CUTTS 1629.0 SWC 1616 CUTTS 1629.0 SWC 1616 CUTTS 1629.0 SWC 1616 CUTTS 1629.0 SWC 1600.0 SWC 1637.3 CORE 1837.3 CORE 1838.1 CORE 1839.7 CORE 1839.7 CORE 1839.7 CORE 1839.7 CORE 1839.7 CORE 1839.7 CORE 1839.7 CORE 1839.7 CORE 1839.7 CORE 1839.7 CORE 1839.7 CORE 1839.7 CORE 1839.7 CORE 1839.7 CORE 1839.7 CORE 1835.0 SWC 2001.0 SWC 2001.0 SWC 2001.0 SWC 2101.0 SWC 2102 CUTTS 2135.0 SWC 2105 CUTTS 2137.5 SWC 2105 CUTTS 2137.5 SWC 2105 CUTTS 2137.5 SWC 2105 CUTTS 2137.0 SWC 2105 CUTTS 2137.5 SWC 2105 CUTTS 2137.5 SWC 2105 CUTTS 2137.0 SW . i 11.1.... · 2 1 X · · · · · · · · · · · i i x x 1 · · × 1 · x 1 · · · x 0563.0 0594.0 0617.0 0627.0 0760.0 0783.0 0838.5 0897.0 0954.0 0954.0 0954.0 1054.0 1105.5 1149.0 ? × × · · · × · · · · · 1 SWC SWC SWC SWC SWC SWC SWC 1..... • 0838.5 SWC 0931.0 SWC 0991.0 SWC 1054.0 SWC 1054.0 SWC 1149.0 SWC 1149.0 SWC 1179.0 SWC 1220.0 SWC 1220.0 SWC 12271 CUTTS 1325 CUTTS 1351.0 SWC 1398.0 SWC 1410 CUTTS 1453.0 SWC 1502.0 SWC 1502.0 SWC 1510 CUTTS • 1510 CUITS 1562.0 SWC 1597.0 SWC 1616 CUITS 1629.0 SWC 1647.0 SWC 1690.0 SWC 1690.0 SWC 1690.0 SWC 1773.0 SWC 1774.0 SWC 1747.0 SWC 1766.0 SWC 1790 CUITS 1805.0 SWC . • • 1/00.0 SWC 1790 CUTTS 1805.0 SWC 1820 CUTTS 1837.3 CORE 1838.1 CORE 1838.1 CORE 1840.3 CORE 1840.3 CORE 1872.5 SWC 1866-89 CUTTS 1943-49 CUTTS 1947.5 SWC 1947.5 SWC 1947.5 SWC 1947.5 SWC 2021-27 CUTTS 2035.0 SWC 2064 CUTTS 2093 CUTTS 2098.0 SWC 2102 CUTTS 2102 CUTTS 2102 CUTTS • • . • • • • • • • • • • • • • • • • • • ••••• • 2101.0 SWC 2102 CUTTS 2105 CUTTS 2117 CUTTS 2123.0 SWC 2150 CUTTS 2157.5 SWC 2157.5 SWC 2212.5 SWC 2212.5 SWC 2222 CUTTS 2294.5 SWC 2318 CUTTS 2324.0 SWC 2314 CUTTS 2333 CUTTS 2354 CUTTS 2360.0 SWC ••••• • 2212.5 SWC 2222 CUTTS 2261 CUTTS 2270 CUTTS 2294.5 SWC 2318 CUTTS 23318 CUTTS 2333 CUTTS 2354 CUTTS 2354 CUTTS 2360.0 SWC 2392.5 SWC 2408 CUTTS 2412.0 SWC 2425 CUTTS • • • • • • • • • • • • • • • • • • • • • • : • : : : . : • • ••••• • • • . . . • • • ••••• •

:

2425

CUTTS

DEMARCATUS

GRAND I S

í

AMG I BUUS

INDEX NUMBER

SPECIES

ŧ.

150 **AEQUITRIRADITES SPINULOSUS** AEQUITRIRADITES TILCHAENESIS 178 131 **AEQUITRIRADITES VERRUCOSUS** 120 ALISOCYSTA MARGARITA 189 AMOSOPOLLIS CRUCIFORMIS 64 AMPHIDIADEMA DENTICULATA 255 ANACOLOSADITES ACUTULLUS 124 APECTODINIUM HOMOMORPHUM 177 APPENDICISPORITES DISTOCARINATUS cf 193 APPENDICISPORITES TRICORNITATUS 62 APTEA SP 129 APTEODINIUM AUSTRALENSE APTEODINIUM GRANULATUM 50 132 ARAUCARIACITES AUSTRALIS 105 AREOLIGERA SP 130 AREOSPHAERIDIUM CAPRICORNUM 100 AREOSPHAERIDIUM SUGGESTIUM 219 **ASTEROPOLLIS ASTEROIDES** 205 AUSTRALOPOLLIS OBSCURIS BALMEISPORITES HOLODICTYUS BALMEISPORITES TRIDICTYUS 151 165 275 BANKSIEAEIDITES ARCUATUS 280 BEAUPREADITES TRIGONALIS 152 BIRETRISPORITES 6 BOTRYOCOCCUS 51 CADDASPHAERA HALOSA 41 CALLAOISPHAERIDIUM ASYMMETRICUM CALLIALASPORITES DAMPIERI 133 190 CALLIALASPORITES TRILOBATUS CALLIALASPORITES TURBATUS 134 CAMEROZONOSPORITES BULLATUS 260 265 CAMEROZONOSPORITES LATROBENSIS 206 CAMEROZONOSPORITES OHAIENSIS 195 CAMEROZONOSPORITES ROBUSTA 200 CAMEROZONOSPORITES SP 72 CANNINGIA SPINOSA 58 CASSIDIUM SP 16 CAUCA SP 166 CERATOSPORITES EQUALIS CHATANGIELLA SVERDRUPIANA 81 87 CHATANGIELLA TRIPARTITA CHATANGIELLA VICTORIENSIS 88 65 CHLAMYDOPHORELLA AMBIGUA 31 CHLAMYDOPHORELLA NYEI 153 CICATRICOSISPORITES AUSTRALIENSIS 180 CICATRICOSISPORITES FOVEOAUSTRALIENSIS 135 . CICATRICOSISPORITES LUDBROOKIAE CICATRICOSISPORITES MEGA AUSTRALIENSIS 215 228 CICATRICOSISPORITES RADIATUS **CINGUTRILETES CLAVUS** 183 25 CIRCULODINIUM DEFLANDREI 66 CIRCULODINIUM SOLIDA 204 CLAVIFERA TRIPLEX 37 CLEISTOSPHAERIDIUM 182 CONCAVISSIMISPORITES PENOLAENSIS 22 CONOSPHAERIDIUM STRIATOCONUS 83 CONOSPHAERIDIUM TUBULOSUM 154 CONTIGNISPORITES COOKSONIAE CONTIGNISPORITES GLEBULENTUS 213 167 COPTOSPORA PARADOXA 207 COPTOSPORA PILEOSA COPTOSPORA WRINKLY 155 111 CORDOSPHAERIDIUM INODES 156 COROLLINA TOROSUS 67 CORONIFERA 14 CRASSOSPHAERA CONCINNA 194 CRIBROPERIDINIUM EDWARDSII 23 CRIBROPERIDINIUM SP 136 CRYBELOSPORITES STRIATUS 276 CUPANEIDITES ORTHOTEICHUS 198 CYATHEACIDITES TECTIFERA 137 CYATHIDITES AUSTRALIS CYATHIDITES GIGANTIS 256 138 CYATHIDITES MINOR 168 CYCADOPITES FOLLICULARIS 55 CYCLONEPHELIUM COMPACTUM 46 **CYMATIOSPHAERA** 112 DEFLANDREA DILWYNENSIS 125 DEFLANDREA OBLIQUIPES

53 NELSONIELLA ACERAS 104 NELSONIELLA SEMIRETICULATA 103 NELSONIELLA TUBERCULATA 210 NEORAISTRICKIA 208 **NEVESISPORITES** 257 NOTHOFAGIDITES BRACHYSPINOLOSUS 262 NOTHOFAGIDITES EMARCIDUS 237 NOTHOFAGIDITES ENDURUS 246 NOTHOFAGIDITES FLEMINGII NOTHOFAGIDITES PROTO ENDURUS 234 224 NOTHOFAGIDITES PROTO SENECTUS NOTHOFAGIDITES SENECTUS 214 8 NUMMUS 'MONOCULATUS 59 OCCISUCYSTA SP 73 ODONOTCHITINA OBESA 36 ODONTOCHITINA COSTATA 57 ODONTOCHITINA CRIBROPODA 54 ODONTOCHITINA NO HORNS 96 ODONTOCHITINA OBESOPORIFERA 27 ODONTOCHITINA OPERCULATA 28 ODONTOCHITINA PORIFERA 43 ODONTOCHITINA STUBBY 60 ODONTOCHITINA VERY STUBBY 21 OLIGOSPHAERIDIUM COMPLEX 71 OLIGOSPHAERIDIUM DICTYOPHORUM 40 OLIGOSPHAERIDIUM PULCHERRINUM 116 OPERCULODINIUM 225 ORNAMENTIFERA MINIMA ORNAMENTIFERA SENTOSA 220 143 OSMUNDACIDITES WELLMANII 29 OVOIDINIUM VERRUCOSUM 44 PALAEOHYSTRICHOSPHORA INFUSORIOIDES 24 PALAEOPERIDINIUM CRETACEUM 12 PALAMBAGES 13 PARALECANIELLA 199 PERINOPOLLENITES ELATOIDES 271 PERIPOROPOLLENITES DEMARCATUS 231 PERIPOROPOLLENITES POLYORATUS 281 PERIPOROPOLLENITES VESICUS 144 PEROTRILETES JUBATUS/MORGANII PEROTRILETES MAJUS 186 161 PEROTRILETES WHITFORDENSIS PHIMOPOLLENITES PANNOSUS 211 192 PHYLLOCLADIDITES EUNUCHUS 197 PHYLLOCLADIDITES MAWSONII 232 PHYLLOCLADIDITES VERRUCATUS 181 PILOSISPORITES NOTENSIS 145 PODOSPORITES MICROSACCATUS 203 PROTEACIDITES SP PROTEACIDITES ANNULARIS 263 267 PROTEACIDITES BUN GRANDIS 264 . PROTEACIDITES GRANDIS PROTEACIDITES HAPUKUI 251 272 PROTEACIDITES INCURVATIS PROTEACIDITES KOPIENSIS 277 PROTEACIDITES LARGE 226 PROTEACIDITES ORNATUS 273 PROTEACIDITES OTWAYENSIS 268 PROTEACIDITES PACHYPOLUS 274 PROTEACIDITES RETICULOCONCAVUS 252 PROTEACIDITES TUBERCULIFORMIS 282 48 PTEROSPERMELLA AUSTRALIENSIS 146 RETITRILETES AUSTROCLAVATIDITES RETITRILETES CIRCOLUMENUS 217 187 **RETITRILETES FACETUS** REWORKING : CRETACEOUS REWORKING : PERMIAN 2 3 4 **REWORKING ; TRIASSIC** 10 SCHIZOSPORIS SCHIZOSPORIS PARVUS 9 SCHIZOSPORIS PSILATA 11 SCHIZOSPORIS RETICULATUS 5 SENECTOTETRADITES VARIRETICULATUS 162 SESTROSPORITES PSEUDOALVEOLATUS 238 89 SPINIDINIUM SP 33 SPINIFERITES FURCATUS/RAMOSUS SPINOZONOCOLPITES PROMINATUS 209 188 STERIESPORITES ANTIQUASPORITES STERIESPORITES PUNCTATUS 253 110 TANYOSPHAERIDIUM "GRANULATUM" TANYOSPHAERIDIUM SALPINX 91 TETRACOLPORITES OAMARUENSIS TETRACOLPORITES VERRUCOSUS 269 247 117 THALASSIPHORA DELICATA

125 DEFLANDREA OBLIQUIPES 128 DEFLANDREA PACHYCERAS 113 DEFLANDREA SPECIOSA 118 DEFLANDREA TRUNCATA 201 DENSOISPORITES VELATUS DICONODINIUM PUSILLUM 97 157 DICTYOPHYLLIDITES 173 DICTYOTOSPORITES COMPLEX 242 DICTYOTOSPORITES FILOSUS DICTYOTOSPORITES SPECIOSUS 216 158 DILWYNITES GRANULATUS 227 DILWYNITES TUBERCULATUS 1 DINOFLAGELLATE CONTENT DINOGYMNIUM ACUMINATUM 98 121 DIPHYES COLLIGERUM 82 DISPHAERIA MACROPYLA 114 EOCLADOPYXIS PENICULATA 239 ERICIPITES SCABRATUS 74 ESCHARISPHAERIDIUM SP 102 EUCLADINIUM MADURENSE 26 EXOCHOSPHAERIDIUM PHRAGMITES 139 FALCISPORITES GRANDIS FALCISPORITES SIMILIS 140 126 FIBROCYSTA BIPOLARIS 122 FIBROCYSTA VECTENSE 38 FLORENTINIA DEANEI 159 FORAMINISPORIS ASYMMETRICUS 184 FORAMINISPORIS DAILYI 160 FORAMINISPORIS WONTHAGGIENSIS 202 FOVEOGLEICHENIIDITES 169 FOVEOTRILETES PARVIRETUS 7 FROMEA FRAGILIS 244 GAMBIERINA EDWARDSI 243 GAMBIERINA RUDATA GAMBIERINA TWISTED 236 92 GILLINIA HYMENOPHORA 119 GLAPHYROCYSTA DIVARICATUM 123 GLAPHYROCYSTA cf MEDUSETTIFORMIS 174 GLEICHENIIDITES HAFNIACYSTA SEPTATA 115 261 HALORAGACIDITES HARRISII HERKOSPORITES ELLIOTTI 241 HETEROSPHAERIDIUM CONJUNCTUM 32 17 HETEROSPHAERIDIUM HETEROCANTHUM HETEROSPHAERIDIUM LATEROBRACHIUS cf 93 HETEROSPHAERIDIUM SOLIDA 18 77 HYSTRICHODINIUM FURCATUM 35 HYSTRICHODINIUM PULCHRUM 127 HYSTRICHOSPHAERIDIUM TUBIFERUM INTERULOBITES INTRAVERRUCATUS 223 78 ISABELIDINIUM BALMEI . ISABELIDINIUM BELFASTENSE 56 ISABELIDINIUM COOKSONAE 45 ISABELIDINIUM CRETACEUM 19 68 ISABELIDINIUM KOROJONENSE ISABELIDINIUM PELLUCIDUM 106 63 **ISABELIDINIUM RECTANGULARE** ISABELIDINIUM RECTANGULARE CONTRACTUM 90 75 **ISABELIDINIUM SP** 94 ISABELIDINIUM THOMASII ISABELIDINIUM TRIPARITA 95 ISCHYOSPORITES PUNCTATUS 175 39 **KIOKANSIUM POLYPES** 107 KIOKANSIUM SP KLUKISPORITES SCABERIS 141 LAEVIGATOSPORITES OVATUS 191 185 LEPTOLEPIDITES MAJOR LEPTOLEPIDITES VERRUCATUS 170 LILIACIDITES 233 LILIACIDITES KAITANGATAENSIS 196 179 LYCOPODIACIDITES ASPERATUS LYGISTIPOLLENITES BALMEI 245 LYGISTIPOLLENITES FLORINII 229 101 MADURADINIUM PENTAGONUM MALVACIPOLLIS DIVERSUS 270 MALVACIPOLLIS SUBTILIS 266 108 MANUMIELLA CORONATA 109 MANUMIELLA DRUGGII MICRHYSTRIDIUM 20 142 MICROCACHRYIDITES ANTARCTICUS MICRODINIUM ORNATUM 42 52 MICRODINIUM SP MILLIOUDIDINIUM 47 NELSONIELLA ACERAS 53

122

4

THALASSIPHORA DELICATA 117 76 TRICHODINIUM TRICOLPITES "MINOR" 240 TRICOLPITES CONFESSUS TRICOLPITES GILLII 230 222 TRICOLPITES LONGUS 248 TRICOLPITES SABULOSUS 235 TRICOLPITES SP TRICOLPITES VARIVERRUCATUS 218 212 TRICOLPITES WAIPAWAENSIS 258 TRICOLPORITES 278 TRICOLPORITES APOXYEXINUS 221 249 TRICOLPORITES LILLIEI TRILETES TUBERCULIFORMIS 254 TRILOBOSPORITES TRIBOTRYS 163 TRILOBOSPORITES TRIORETICULOSUS 147 TRIPOROLETES BIRETICULATUS TRIPOROLETES RADIATUS 171 172 TRIPOROLETES RETICULATUS 148 TRIPOROLETES SIMPLEX 164 TRIPOROPOLLENITES AMGIBUUS 279 TRIPOROPOLLENITES SECTILIS 250 TRITHYRODINIUM 99 TRITHYRODINIUM FINE GRANULATE 79 TRITHYRODINIUM GLABRUM 30 TRITHYRODINIUM MARSHALLII 84 TRITHYRODINIUM MARSHALLII PSILATE 34 TRITHYRODINIUM PUNCTATE 85 TRITHYRODINIUM RETIC "THICK" 61 TRITHYRODINIUM SUSPECTUM 69 TRITHYRODINIUM THICK VERMIC 70 VELOSPORITES TRIQUETRUS 149 VERRUCOSISPORITES KOPUKUENSIS 259 VERYHACHIUM 15 VITREISPORITES PALLIDUS 176 XENASCUS CERATOIDES 80 XENIKOON AUSTRALIS 86 49 XIPHOPHORIDIUM ALATUM